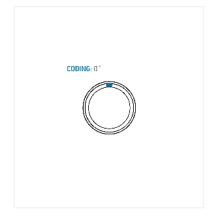
series_b, type_s4




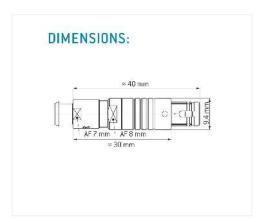
General information

Part number	\$40B0C-P03PJH0-400S
Termination	crimp
Size	0
Locking principle	push
Coding	0_key
Cable Diameter	cable mini_40
Cable outlet	bend_relief









Contact insert description

Number of contacts	3
Contact type	pins
Contact diameter	09mm
Insulator material	peek
Wire cross section	20-24 <u>a</u> wg
Termination	crimp
reverse_gender_on_request	

Technical information

Max. creepage and air clearance distance	05 __ mm	07 <u>.</u> mm
Nominal current single contact	10 <u>.</u> a	iec_60512_5_2
Nominal current insert	10 A	vde_0298_4
Test voltage	06_kv_ac	sae_13441
safety_text		

Mechanical and environmental data

Degree of protection*	ip68
Operating temperature	40_120_c
Mating cycles	5000

mated

Material and surface treatments

Housing	m_chrome
Contact	cu_alloy_gold

\$40B0C-P03PJH0-400S series_b, type_s4 230729 1/2

safety_text_2 ul_text illustrative_text

\$40B0C-P03PJH0-400S series b, type s4 230729 2/2