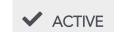
T4145415041-001 ACTIVE



M12 Connector

TE Internal #: T4145415041-001

Standard Circular Connectors, Wire-to-Board, 4 Position, Sealable,

Panel Mount, Nickel, Brass, B Polarization Code, Polyamide GF,

M12 Connector

View on TE.com >



Connectors > Circular Connectors > Standard Circular Connectors > M12 Panel Mount PCB











Connector System: Wire-to-Board

Number of Positions: 4

Sealable: Yes

Connector Mounting Type: Panel Mount

Reverse Gender: No

All M12 Panel Mount PCB (111)

Features

Product Type Features

Product Type	Connector Assembly			
Accessory Color	Black			
Prewired	No			
Assembly Type	Electrical Connector			
Connector System	Wire-to-Board			
Sealable	Yes			
Circular Connector Type	Receptacle			
Shell Type	Plastic			
Configuration Features				
Number of Positions	4			
Number of Power Positions	0			
Number of Signal Positions	4			



Body Features

Shell Plating Material	Nickel
Shell Base Material	Brass
Circular Connector Insulation Material Type	Polyamide GF

Contact Features

Reverse Gender	No
Circular Connector Contact Type	Socket

Mechanical Attachment

Connector Mounting Type	Panel Mount
Polarization Code	В
Mating Alignment Type	Keyed
Mating Retention	With

Housing Features

Circular Connector Shell Size	12
-------------------------------	----

Usage Conditions

IP Water Sealing Level	7
IP Dust Sealing Level	6
Operating Temperature Range	-40 - 85 °C[-40 - 185 °F]

Operation/Application

Industry Standards

UL Flammability Rating	UL 94HB	
------------------------	---------	--

Product Compliance

For compliance documentation, visit the product page on TE.com>

EU RoHS Directive 2011/65/EU	Compliant with Exemptions
EU ELV Directive 2000/53/EC	Compliant with Exemptions
China RoHS 2 Directive MIIT Order No 32, 2016	Restricted Materials Above Threshold
EU REACH Regulation (EC) No. 1907/2006	Current ECHA Candidate List: JUNE 2023 (235) Candidate List Declared Against: JAN 2023 (233) SVHC > Threshold: Pb (3.7% in Component Part)



Article	Safe	Heade	Statements
Alticle	Sale	Usage	Statements

Do not eat, drink or smoke when using this product. Wash thoroughly after handling. Recycle if possible and dispose of the article by following all applicable governmental regulations relevant to your geographic location.

Halogen Content	Not Low Halogen - contains Br or Cl > 900
	ppm.

Solder Process Capability

Not applicable for solder process capability

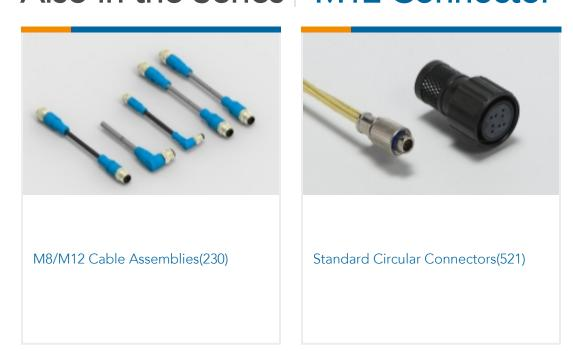
Product Compliance Disclaimer

This information is provided based on reasonable inquiry of our suppliers and represents our current actual knowledge based on the information they provided. This information is subject to change. The part numbers that TE has identified as EU RoHS compliant have a maximum concentration of 0.1% by weight in homogenous materials for lead, hexavalent chromium, mercury, PBB, PBDE, DBP, BBP, DEHP, DIBP, and 0.01% for cadmium, or qualify for an exemption to these limits as defined in the Annexes of Directive 2011/65/EU (RoHS2). Finished electrical and electronic equipment products will be CE marked as required by Directive 2011/65/EU. Components may not be CE marked. Additionally, the part numbers that TE has identified as EU ELV compliant have a maximum concentration of 0.1% by weight in homogenous materials for lead, hexavalent chromium, and mercury, and 0.01% for cadmium, or qualify for an exemption to these limits as defined in the Annexes of Directive 2000/53/EC (ELV). Regarding the REACH Regulation, the information TE provides on SVHC in articles for this part number is based on the latest European Chemicals Agency (ECHA) 'Guidance on requirements for substances in articles' posted at this URL: https://echa.europa.eu/guidance-documents/guidance-onreach

Compatible Parts



Also in the Series M12 Connector



Customers Also Bought







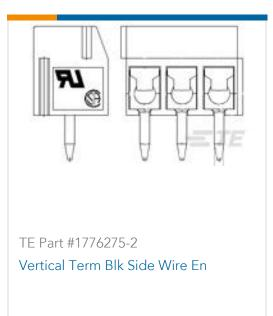
















Documents

Product Drawings

M12 R/A F PNLREAR STAMPED PIN B-CODE 4P

English

CAD Files

3D PDF

3D

Customer View Model

ENG_CVM_CVM_T4145415041-001_A.2d_dxf.zip

English

Customer View Model

ENG_CVM_CVM_T4145415041-001_A.3d_igs.zip

English

Customer View Model

ENG_CVM_CVM_T4145415041-001_A.3d_stp.zip

English

By downloading the CAD file I accept and agree to the Terms and Conditions of use.

Datasheets & Catalog Pages

Standard Circular Connectors, Wire-to-Board, 4 Position, Sealable, Panel Mount, Nickel, Brass, B Polarization Code, Polyamide GF, M12 Connector



M8 / M12 Connector System Catalog

English

M8 / M12 Connector System Catalog

Japanese

Product Specifications

Application Specification

English

Instruction Sheets

Instruction Sheet (U.S.)

English

Agency Approvals

UL

English