
series_l, type_s2




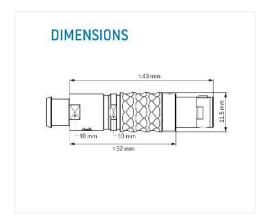
General information

Part number	S21LAC-P14MCCO-220S
Termination	solder
Size	1
Locking principle	push
Coding	a_key
Cable Diameter	cable mini_22
Cable outlet	bend_relief









Contact insert description

Number of contacts	14
Contact type	pins
Contact diameter	05mm
Insulator material	peek
Wire cross section	28_awg
Termination	solder
Termination diameter	045mm

reverse_gender_on_request

Technical information

Max. creepage and air clearance distance	05_mm	09 __ mm
Nominal current single contact	04 <u>a</u>	iec_60512_5_2
Nominal current insert	2 A	vde_0298_4
Test voltage	09_kv_ac	sae_13441
safety_text		

Mechanical and environmental data

Degree of protection*	ip50
Operating temperature	40_120_c
Mating cycles	5000

 $mated_unmated$

Material and surface treatments

Housing	m_chrome
Contact	cu_alloy_gold

\$21LAC-P14MCC0-220S series _i, type _s2 230728 1/2

safety_text_2 ul_text illustrative_text

\$21LAC-P14MCC0-220S series I, type s2 230728 2/2