
BIVAR

SM0603HCL

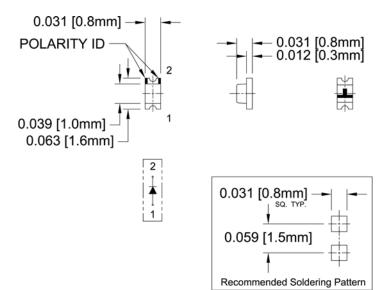
- ♦ Industry Standard 0603 Package
- **♦** RoHS Compliant
- Small Package and Footprint
- ♦ Low Current, 2mA
- Water Clear Lens
- ♦ Wide Viewing Angle
- ♦ Ideal for Status Indication, Display, and Backlighting



Bivar Surface Mount 0603 package LED may be used in nearly any lighting or indication application. The miniature package is ideal for small scale applications such as general indication and backlighting. Low power consumption and excellent long life reliability are suitable for battery powered equipment. Bivar offers water clear LED lens for maximum luminous intensity. Wide variety of wavelength and intensity combinations are available to meet any illumination need. The SM0603 LED is packaged in standard tape and reels for pick and place assemblies.

Part Number	Material	Emitted Color	Peak Wavelength λp(nm) TYP.	Lens Appearance	Luminous Intensity (mcd) TYP.	Viewing Angle	
SM0603HCL	AlGaInP	HE RED	645	Water Clear	11.5	130°	

Outline Dimensions



Outline Drawings Notes:

- 1. All dimensions are in inches [millimeters].
- 2. Standard tolerance: ±0.010" unless otherwise noted.







Bivar reserves the right to make changes at any time without notice



Absolute Maximum Ratings

T_A = 25°C unless otherwise noted

Power Dissipation	78 mW	
Forward Current (DC)	30 mA	
Peak Forward Current ¹	100 mA	
Reverse Voltage	5 V	
Operating Temperature Range	-30 ~ +80°C	
Storage Temperature Range	-40 ~ +85°C	
Lead Soldering Temperature (3 mm from the base of the epoxy bulb) 2	260°C	

Notes: 1. 10% Duty Cycle, Pulse Width ≤ 0.1 msec.

2. Solder time less than 5 seconds at temperature extreme.

Electrical / Optical Characteristics

 $T_A = 25$ °C & $I_F = 2$ mA unless otherwise noted

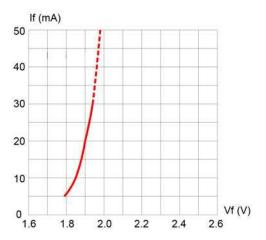
Part Number		orwai Itage		F	comm forwai rrent (rd	Reverse Current (µA)	ט ן	Dominant Wavelength (nm) ²		Luminous Intensity Iv (mcd)			Viewing Angle 2 Θ ½ (deg)
	MIN	TYP	MAX	MIN	TYP	MAX	MAX	MIN	TYP	MAX	MIN	TYP	MAX	TYP
SM0603HCL	1	1.9	2.3	1	2	/	10	1	631	1	7.2	11.5	/	130

Notes: 1. Tolerance of forward voltage: ±0.05V. 2. Tolerance of dominant wavelength: ±1.0nm.



Typical Electrical / Optical Characteristics

T_A = 25°C unless otherwise noted



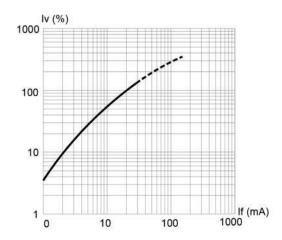
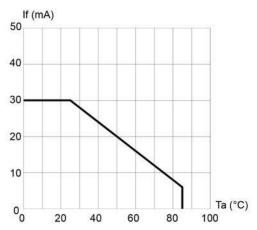


Fig. 1 Forward Current vs. Forward Voltage

Fig. 2 Relative Luminous Intensity vs. Forward Current





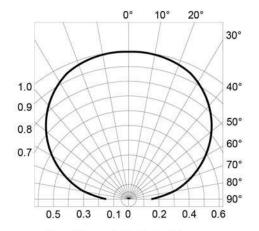
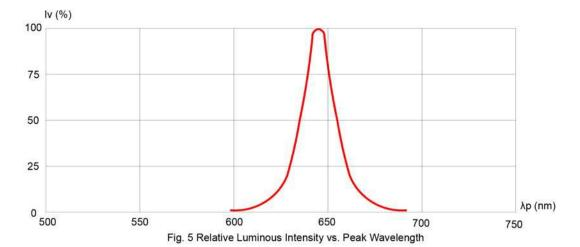


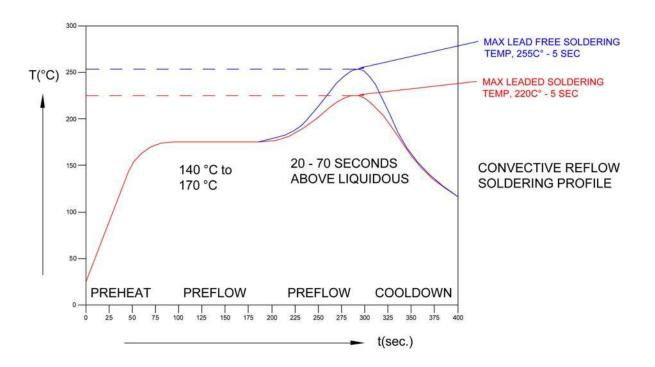
Fig. 4 Directivity Radiation Diagram



Bivar reserves the right to make changes at any time without notice

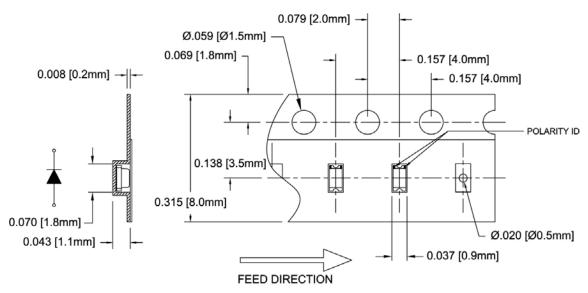


Recommended Soldering Conditions



Tape and Reel Dimensions

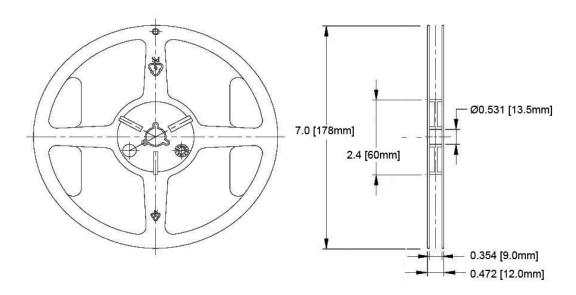
Note: 4000 pcs/Reel



Outline Drawings Notes:

- 1. All dimensions are in inches [millimeters].
- 2. Standard tolerance: ±0.010" unless otherwise noted.





Outline Drawings Notes:

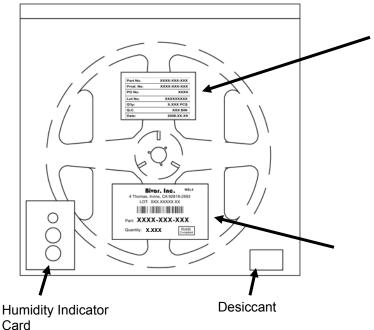
- 1. All dimensions are in inches [millimeters].
- 2. Standard tolerance unless otherwise noted: X.XXX ± 0.010"

 $X.XXX \pm 0.010$ $X.X \pm 0.1$ "

Packaging and Labeling Plan

Note: 1 Reel / Bag

Sealed ESD and Moisture Barrier Bag



Part No.	XXXX-XXX-XXX					
Prod. No.	xxxx-xxx-xxx					
PO No.	xxxx					
Lot No.	XXXXXXXX					
Q'ty:	X.XXX PCS					
Q.C.	XXX BI					
Date:	2008.XX.XX					

Internal Quality Control Label

Bivar. Inc. MSL4

4 Thomas, Irvine, CA 92618-2593 LOT: XXX.XXXXXXXX

Part: XXXX-XXX

Quantity: X.XXX

RoHS Compliant

Bivar Standard Packaging Label