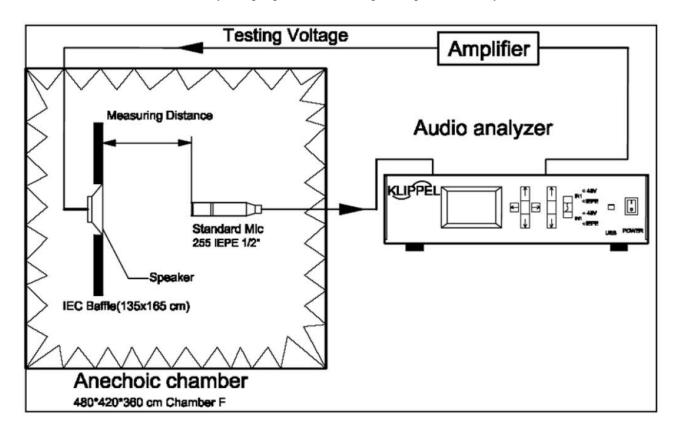


Data Sheet AS07008MO-R

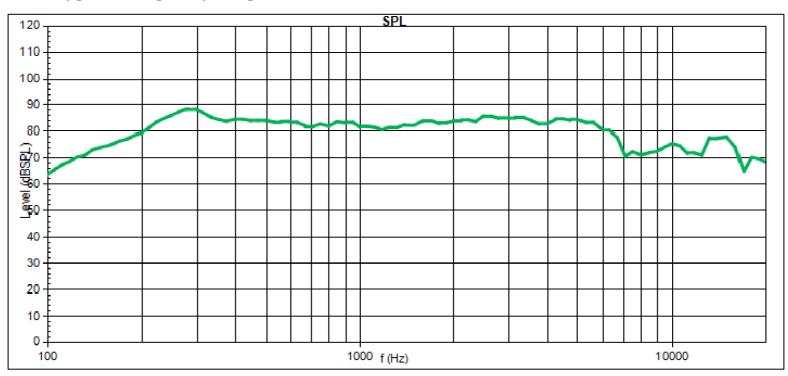
**Specifications** 

Parameters	Values	Units
Rated Input Power	2	Watts
Max Input Power	5	Watts
Impedance	8 ± 15%	Ohms
SPL @ 1W/0.5m		
(Average 0.4, 0.8, 1, 2, 4 kHz)	84 ± 3	dB
Resonant Frequency	300 ± 20%	Hz
Frequency Range (-10 dB)	150 ~ 20,000	Hz
Frame Material	Stamped Steel	-
Magnet Material	NdFeB	-
Weight	36	Grams
Ingress Protection Rating	IP55	-
Acceptable Soldering Methods	Hand Solder	-
Buzz, Rattle, etc.	Should not be audible with 4V sine wave from 500 Hz to 4 kHz	-
Environmental Compliances	RoHS 2015/863/EU, REACH 197	-
Polarity	Cone shall move forward when a positive voltage is applied to the positive terminal	-
Operating Temperature	-20 ~ +60	°C
Storage Temperature	-30 ~ +70	°C

## Measurement Method (1W input power with microphone spaced at 50cm)



## Typical Frequency Response (Tested at 1W/50cm)



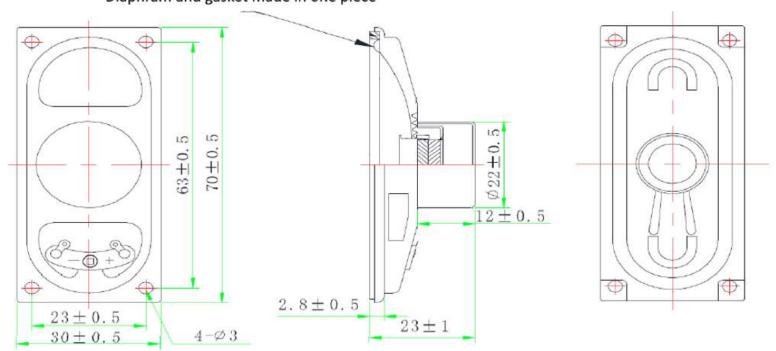
**Reliability Testing** 

Type of Test	<b>Test Specifications</b>
High Temperature Test	96 hours at +70°C ± 2°C followed by three hours in normal room temperature
Low Temperature Test	96 hours at -30°C ± 3°C followed by three hours in normal room temperature
Humidity Test	96 hours at +30°C ± 2°C with relative humidity between 90% and 95% followed by 6 hours in normal room temperature
Temperature Cycle Testing	5 cycles according to the test below:  +60°C  +25°C  -20°C  2hrs hr 1hr 2hrs  6hrs
Vibration Test	Frequency 10~55~10 Hz, Amplitude 1.5 mm for 2 Hours in each axis, X, Y, and Z.
Drop Test	75 cm free falling onto 40mm thick wooden board, 10 times.
Load Test	Speaker should not fail after applying white noise at rated power for 96 hours.

After each test, SPL shall not deviate by more than ±3 dB from pre-test measurement.

## **Dimensions**

Diaphram and gasket made in one piece



This document contains data proprietary to PUI Audio Inc. Any use or reproduction, in any form, without prior written permission of PUI Audio Inc. is prohibited.

©2019, PUI Audio Inc.

**Specifications Revisions** 

Revision	Description	Date
-	Released from Engineering	1/3/2020
	Revised SPL, Resonant Frequency	
A	and Frequency Response	6/4/2020

## Note:

- 1. Unless otherwise specified:
  - A. All dimensions are in millimeters.
  - B. Default tolerances are  $\pm 0.5$ mm and angles are  $\pm 3^{\circ}$ .
- 2. Specifications subject to change or withdrawal without notice.