

# POWER TRANSFORMER Chassis Mount: Single Secondary

# F-3112X

### **Electrical Specifications (@25C)**

1. Maximum Power: 3.5 VA

2. Primary:

Series: 230V 50/60 Hz Parallel: 115V 50/60 Hz 3. Secondary: 14.0VCT @ 0.25 Amps

4. Voltage Regulation: 30 % TYP @ full load to no load5. Temperature Rise: 35C TYP (45C MAX allowed)

## **Description:**

The F-3112X is part of a series which has a long history of reliable service in the field, made from a proven design and constructed with UL recognized materials.

#### **Construction:**

Wound on a single channel nylon bobbin. Materials are UL recognized, Class B ( $130^{\circ}$  C) rated.

#### Safety:

These products are 100% hipot tested with an insulation of 1500V between primary and secondary windings as well as between the primary / secondary windings and the core.

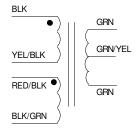
**Dimensions:** Units: In inches

Α	В	С	D
1.375	2.375	1.50	2.00

Mounting Hole Diameter: .187 in Lead length: 7.0 inches + 1 inch

Weight: 0.30 lbs

### Schematic:



#### **Primary:**

Series: Jumper YEL/BLK to RED/BLK, apply between BLK and BLK/GRN Parallel: Jumper BLK to RED/BLK and YEL/BLK to BLK/GRN, apply between BLK and BLK/GRN

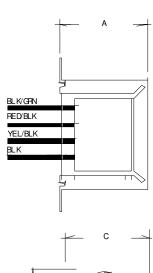
Secondary: Green to Green

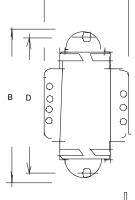
**RoHS Compliance:** As of manufacturing date February 2016, all standard products meet the requirements of 2015/863/EU, known as the RoHS 3 initiative.

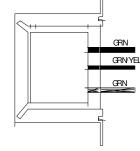
\* Upon printing, this document is considered "uncontrolled". Please contact Triad Magnetics' website for the most current version.











Publish Date: May 29, 2019