SIEMENS

Data sheet

3VA5212-5ED32-1AA0



circuit breaker 3VA5 UL frame 250 breaking capacity class M 35kA @ 480 V 3-pole, line protection TM210, FTFM, In=125A overload protection Ir=125A fixed short-circuit protection Ii=10 x In UL489 SB (naval), 50 deg. cel. nut keeper kit on both sides

Model	
product brand name	SENTRON
product designation	Molded-case circuit breaker
product designation / according to UL file	MFAM
Product version	System protection
design of the load switch / according to UL 489 / Heating, Air Conditioning, and Refrigeration circuit breaker (HACR Type)	Yes
design of the load switch / according to UL 489 / High- Intensity-Discharge circuit breaker (HID Type)	No
design of the load switch / according to UL 489 / Switching Duty circuit breaker (SWD Type)	No
design of the overcurrent release	TM210
protection function of the overcurrent release	LI
number of poles	3
General technical data	
operating voltage / at AC / rated value	690 V
power loss [W] / maximum	23 W
Active power loss / for rated value of the current / at AC / in hot operating state / per pole	7.53 W
mechanical service life (switching cycles) / typical	20 000
Electrical endurance (switching cycles) / at AC-1 / at 380/415 V 50/60 Hz	8 000
Electrical endurance (switching cycles) / at AC-1 / at 690 V 50/60 Hz	4 000
electrical endurance (switching cycles) / at 480 V	8 000
electrical endurance (switching cycles) / at 600 V	4 000
Neutral conductors / upgradeable/retrofittable	No
ground-fault monitoring version	without
product function	
 communication function 	No
other measurement function	No
Net Weight	2.192 kg
Current	
marking / according to UL 489 / 100%-rated breaker	No
operational current	
● at 40 °C	125 A
● at 45 °C	121 A
● at 50 °C	116 A
● at 55 °C	112 A
• at 60 °C	108 A

● at 65 °C	103 A
• at 70 °C	99 A
Switching capacity according to IEC 60947	
switching capacity class of the circuit breaker	Μ
design of short-circuit protection	For switching power values in DC networks, see the 3VA molded case circuit breaker device manual; link to be found under Service & Support
	in the last chapter
Switching capacity according to UL 489	
breaking capacity current	
• at 240 V	85 kA
• at 480 V	35 kA
• at 600 V	18 kA
Adjustable parameters	
	105.4
Adjustable response value current / Ig min.	125 A
Adjustable response value current / Ig min.	125 A
Ground fault protection / tripping switchable / I2t=ON/OFF	No
Mechanical Design	
height [in]	7.28 in
Height	185 mm
width [in]	4.13 in
Width	105 mm
depth [in]	3.27 in
depth	83 mm
Connections	
arrangement of electrical connectors / for main current circuit	Front connection
type of electrical connection / for main current circuit	nut keeper kit on both ends
Type of connectable conductor cross-section, connection screw, width x thickness , min.	13 x 1 mm
Type of connectable conductor cross-section, connection screw, width x thickness , max.	25 x 8 mm
design of the surface / of the connections / on the bottom	silver
of the switch (N, 2, 4, 6) Auxiliary circuit	
product component	No
undervoltage release	
voltage trigger	No
• trip indicator	No
number of CO contacts / for auxiliary contacts	0
Accessories	
product extension / optional / motor drive	Yes
Environmental conditions	
protection class IP / on the front	IP40
ambient temperature	
 during operation / minimum 	-25 °C
during operation / minimum	-25 °C 70 °C
during operation / maximum	70 °C
 during operation / maximum during storage / minimum 	70 °C -40 °C
 during operation / maximum during storage / minimum during storage / maximum 	70 °C
during operation / maximum during storage / minimum during storage / maximum Certificates	70 °C -40 °C 80 °C
during operation / maximum during storage / minimum during storage / maximum Certificates certificate of suitability / as approval for NAVAL (no	70 °C -40 °C
during operation / maximum during storage / minimum during storage / maximum Certificates certificate of suitability / as approval for NAVAL (no combat vessels) / supplement SB	70 °C -40 °C 80 °C Yes
during operation / maximum during storage / minimum during storage / maximum Certificates certificate of suitability / as approval for NAVAL (no	70 °C -40 °C 80 °C
during operation / maximum during storage / minimum during storage / maximum Certificates certificate of suitability / as approval for NAVAL (no combat vessels) / supplement SB General Product Approval	70 °C -40 °C 80 °C Yes Declaration of Conformity
during operation / maximum during storage / minimum during storage / maximum Certificates certificate of suitability / as approval for NAVAL (no combat vessels) / supplement SB	70 °C -40 °C 80 °C Yes EMC Declaration of Conformity
 during operation / maximum during storage / minimum during storage / maximum Certificates certificate of suitability / as approval for NAVAL (no combat vessels) / supplement SB General Product Approval	70 °C -40 °C 80 °C Yes EMC Declaration of Conformity ₩₩₩₩₩₩₩₩₩₩₩₩₩₩₩₩₩₩₩₩₩₩₩₩₩₩₩₩₩₩₩₩₩₩₩₩
 during operation / maximum during storage / minimum during storage / maximum Certificates certificate of suitability / as approval for NAVAL (no combat vessels) / supplement SB General Product Approval	70 °C -40 °C 80 °C Yes Declaration of Conformity
 during operation / maximum during storage / minimum during storage / maximum Certificates certificate of suitability / as approval for NAVAL (no combat vessels) / supplement SB General Product Approval	70 °C -40 °C 80 °C Yes EMC Declaration of Conformity ₩₩₩₩₩₩₩₩₩₩₩₩₩₩₩₩₩₩₩₩₩₩₩₩₩₩₩₩₩₩₩₩₩₩₩₩
 during operation / maximum during storage / minimum during storage / maximum Certificates certificate of suitability / as approval for NAVAL (no combat vessels) / supplement SB General Product Approval	70 °C -40 °C 80 °C Yes EMC Declaration of Conformity ₩₩₩₩₩₩₩₩₩₩₩₩₩₩₩₩₩₩₩₩₩₩₩₩₩₩₩₩₩₩₩₩₩₩₩₩
during operation / maximum during storage / minimum during storage / maximum Certificates certificate of suitability / as approval for NAVAL (no combat vessels) / supplement SB General Product Approval	70 °C -40 °C 80 °C Yes EMC Declaration of Conformity ₩₩₩₩₩₩₩₩₩₩₩₩₩₩₩₩₩₩₩₩₩₩₩₩₩₩₩₩₩₩₩₩₩₩₩₩

Subject to change without notice © Copyright Siemens



Information- and Downloadcenter (Catalogs, Brochures,...)

http://www.siemens.com/lowvoltage/catalogs

Industry Mall (Online ordering system)

https://mall.industry.siemens.com/mall/en/en/Catalog/product?mlfb=3VA5212-5ED32-1AA0

Service&Support (Manuals, Certificates, Characteristics, FAQs,...)

https://support.industry.siemens.com/cs/ww/en/ps/3VA5212-5ED32-1AA0

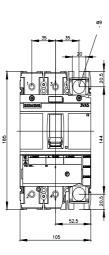
Image database (product images, 2D dimension drawings, 3D models, device circuit diagrams, ...) http://www.automation.siemens.com/bilddb/cax_en.aspx?mlfb=3VA5212-5ED32-1AA0

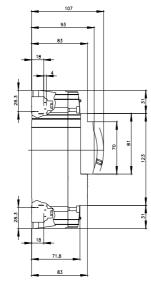
CAx-Online-Generator

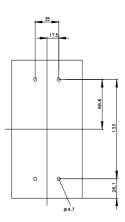
http://www.siemens.com/cax

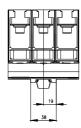
Tender specifications

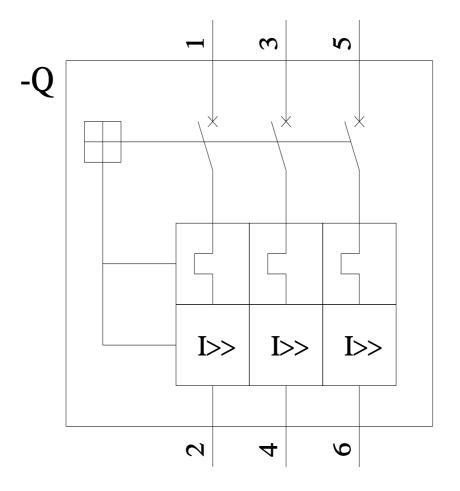
http://www.siemens.com/specifications

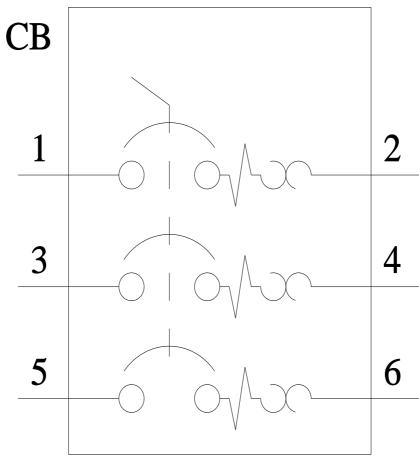












last modified:

7/15/2022 🖸