

POWER TRANSFORMER Chassis Mount: Universal

F-94X

Electrical Specifications (@25C)

1. Primary: 115V¹, 60 Hz

2. Secondary: 0-10V, 20VCT, 40VCT @ 0.035ADC²

3. Temperature Rise: 35C TYP (45C MAX allowed)

Description

The F-94X is a chassis mount power transformer that was designed with multiple primaries and secondaries to give the user maximum flexibility. The F-94X is intended for use with full wave center tap or bridge rectifiers, but may be used with voltage doubler circuits at one half of the rated current.

Construction

Wound on a single channel nylon bobbin. Materials are UL recognized, Class B (130°C) rated.

Safety:

These products are 100% hipot tested with an insulation of 1500V between primary and secondary windings as well as between the primary / secondary windings and the core.

 Dimensions:
 Units: inches

 H
 W
 D
 MW

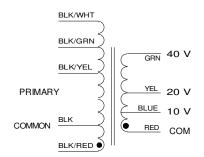
 1.375
 2.375
 1.375
 2.00

Weight: 0.50 lbs

Connections:

Primary - 22AWG, UL 1015, 7.0 " \pm 1", strip & tin 0.250" \pm 0.062" Secondary - 22AWG, UL 1015, 7.0 " \pm 1", strip & tin 0.250" \pm 0.062"

Schematic:



Primary	Secondary			
	GRN to RED	GRN to BLU	YEL to RED	BLU to RED
BLK/YEL to BLK	40V CT	30V	20V CT	10V
BLK/YEL to BLK/RED	38V CT	28.5V	19V CT	9.5V
BLK/GRN to BLK	34V CT	25.5V	17V CT	8.5V
BLK/GRN to BLK/RED	32V CT	24V	16V CT	8V
BLK/WHT to BLK	30V CT	22.5V	15V CT	7.5V
BLK/WHT to BLK/RED	28V	21V	14V CT	7V

RoHS Compliance: As of manufacturing date February 2016, all standard products meet the requirements of 2015/863/EU, known as the RoHS 3 initiative.


^{*} Upon printing, this document is considered "uncontrolled". Please contact Triad Magnetics' website for the most current version.

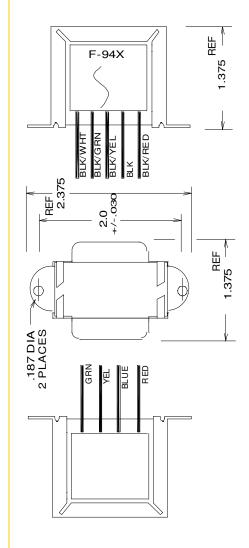


² DC amp rating with a full wave bridge rectifier.

Web: www.TriadMagnetics.com Phone 951-277-0757 Fax 951-277-2757

460 Harley Knox Blvd. Perris, California 92571





Publish Date: May 1, 2019