# INDUCTORS

⊗TDK

Inductors for power circuits Wound metal SPM-HZ series (for automotive)

# SPM10040-HZ type



# FEATURES

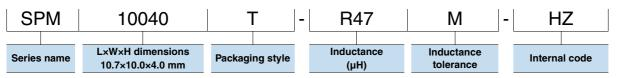
- O Magnetic shield type wound inductor for power circuits using a metallic magnetic material.
- O Compared to ferrite wound type inductors, it is possible to achieve large current, low Rdc, and compactness.
- O Low inductance variance in high-temperature environments with good DC superimposition characteristics. -40 to 125°C (including self-temperature rise)
- O Metallic magnetic material is used, and the structure has an integrated molded coil, so hum noise is lower than with ferrite core adhesive coils.
- Operating temperature range: -40 to +125 °C (including self-temperature rise)

Compliant with AEC-Q200

### APPLICATION

O Automotive-related equipment (Car navigation, car audio)

### **PART NUMBER CONSTRUCTION**



# CHARACTERISTICS SPECIFICATION TABLE

L		Measuring frequency	DC resistance		Rated current*		Part No.
(µH)	Tolerance	(kHz)	$(\mathbf{m}\Omega)$ max.	(m $\Omega$ )typ.	lsat (A)typ.	ltemp (A)typ.	
0.47	±20%	100	1.87	1.70	33.2	33.0	SPM10040T-R47M-HZ
0.68	±20%	100	2.64	2.40	26.0	30.0	SPM10040T-R68M-HZ
1.0	±20%	100	3.19	2.90	20.0	23.6	SPM10040T-1R0M-HZ
1.5	±20%	100	3.85	3.50	16.7	20.4	SPM10040T-1R5M-HZ
2.2	±20%	100	7.48	6.80	13.0	16.7	SPM10040T-2R2M-HZ
3.3	±20%	100	11.0	10.0	11.0	15.3	SPM10040T-3R3M-HZ
4.7	±20%	100	14.1	12.8	8.5	13.0	SPM10040T-4R7M-HZ
6.8	±20%	100	23.3	21.1	6.7	9.0	SPM10040T-6R8M-HZ
0.0	±20%	100	29.4	26.7	6.5	8.0	SPM10040T-100M-HZ
5.0	±20%	100	44.4	40.3	4.8	6.8	SPM10040T-150M-HZ
22.0	±20%	100	79.0	71.8	4.6	5.2	SPM10040T-220M-HZ

\* Rated current: smaller value of either lsat or Itemp.

Isat: When based on the inductance change rate (20% below the nominal value)

Itemp: When based on the temperature increase (temperature increase of 40°C by self heating)

#### Measurement equipment

Measurement item	Product No.	Manufacturer
L	4284A	Keysight Technologies
DC resistance	AX-111A	ADEX
Rated current Isat	4284A+42841A+42842C	Keysight Technologies

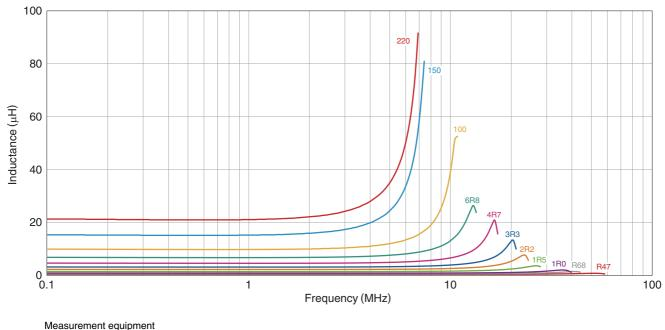
\* Equivalent measurement equipment may be used.



# INDUCTORS

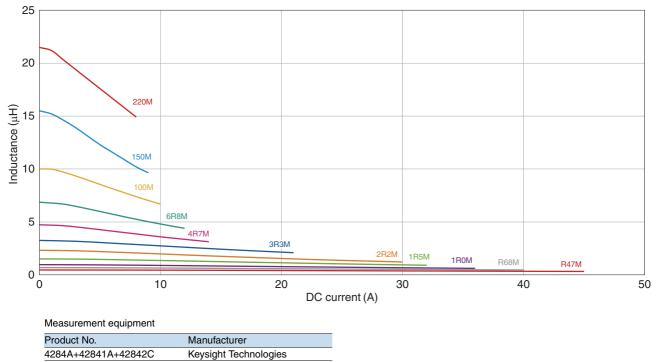
# SPM10040-HZ type

# L FREQUENCY CHARACTERISTICS



Product No.	Manufacturer
4294A	Keysight Technologies
* Equivalent measurement equipment may be used	

# ■ INDUCTANCE VS. DC BIAS CHARACTERISTICS



\* Equivalent measurement equipment may be used.

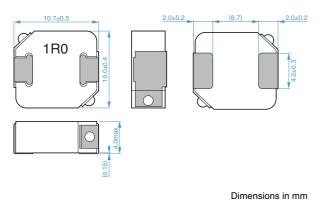
A Please be sure to request delivery specifications that provide further details on the features and specifications of the products for proper and safe use. (2/4) Please note that the contents may change without any prior notice due to reasons such as upgrading.

20210423

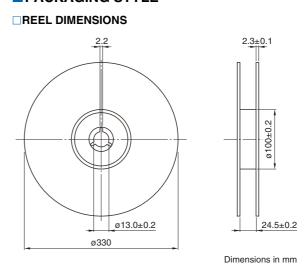
# INDUCTORS

# SPM10040-HZ type

### SHAPE & DIMENSIONS



# PACKAGING STYLE



**TAPE DIMENSIONS** 

#### 11.5±0.1 75±0.1 Sprocket 1.5+0. 0.4 2.0±0.05 4.0±0.1 hole ¢ 24.0±0.3 ш Cavity A 16.0±0.1 Dimensions in mm

SPM10040-HZ 10.5 11.6	4.2

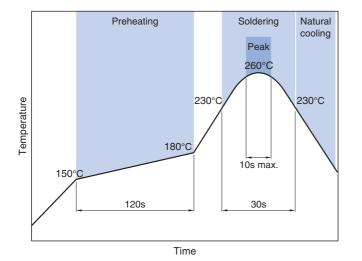
#### **PACKAGE QUANTITY**

Package quantity	500 pcs/reel

### **TEMPERATURE RANGE, INDIVIDUAL WEIGHT**

	Operating temperature range*	Storage temperature range**	Individual weight
	–40 to +125 °C	–40 to +125 °C	2.13 g
*	* Operating temperature range includes self-temperature rise		

\*\* The storage temperature range is for after the assembly.



# RECOMMENDED REFLOW PROFILE

RECOMMENDED LAND PATTERN

Dimensions in mm

3.8

6.1

Please be sure to request delivery specifications that provide further details on the features and specifications of the products for proper and safe use. Please note that the contents may change without any prior notice due to reasons such as upgrading. (3/4)

20210423

# **REMINDERS FOR USING THESE PRODUCTS**

Before using these products, be sure to request the delivery specifications.

# SAFETY REMINDERS

Please pay sufficient attention to the warnings for safe designing when using this products.

A RE	MINDERS
less).	torage conditions (temperature: 5 to 40°C, humidity: 10 to 75% RH or
If the storage period elapses, the soldering of the terminal electr	rodes may deteriorate.
$\bigcirc$ Do not use or store in locations where there are conditions such	as gas corrosion (salt, acid, alkali, etc.).
<ul> <li>Before soldering, be sure to preheat components.</li> <li>The preheating temperature should be set so that the tempera does not exceed 150°C.</li> </ul>	ture difference between the solder temperature and chip temperature
<ul> <li>Soldering corrections after mounting should be within the range If overheated, a short circuit, performance deterioration, or lifesp</li> </ul>	-
When embedding a printed circuit board where a chip is mount the overall distortion of the printed circuit board and partial distortion	ed to a set, be sure that residual stress is not given to the chip due to rtion such as at screw tightening portions.
Self heating (temperature increase) occurs when the power is design.	turned ON, so the tolerance should be sufficient for the set thermal
Carefully lay out the coil for the circuit board design of the non-n A malfunction may occur due to magnetic interference.	nagnetic shield type.
○ Use a wrist band to discharge static electricity in your body throu	ugh the grounding wire.
O Do not expose the products to magnets or magnetic fields.	
O Do not use for a purpose outside of the contents regulated in the	e delivery specifications.
telecommunications equipment, home appliances, amusement ment, measurement equipment, industrial robots) and to be used is mounted in a vehicle) or standard applications as general ele as general electronic equipment in automotive applications in ac while the said automotive or general electronic equipment includ usage methods, respectively. Other than automotive or automoti the applications listed below, whose performance and/or quality malfunction or defect could cause serious damage to society, per Please understand that we are not responsible for any damage below or for any other use exceeding the range or conditions se	e or liability caused by use of the products in any of the applications
(1) Aerospace/aviation equipment	(8) Public information-processing equipment
(2) Transportation equipment (electric trains, ships, etc.)	(9) Military equipment
(3) Medical equipment	(10) Electric heating apparatus, burning equipment
(4) Power-generation control equipment	<ul> <li>(11) Disaster prevention/crime prevention equipment</li> <li>(12) Safety equipment</li> </ul>
<ul><li>(5) Atomic energy-related equipment</li><li>(6) Seabed equipment</li></ul>	<ul><li>(12) Safety equipment</li><li>(13) Other applications that are not considered general-purpose</li></ul>

A Please be sure to request delivery specifications that provide further details on the features and specifications of the products for proper and safe use. (4/4) Please note that the contents may change without any prior notice due to reasons such as upgrading.

tection circuit/device or providing backup circuits in your equipment.