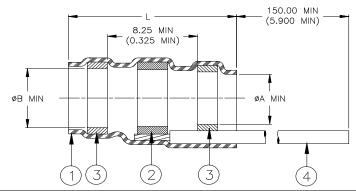
CUSTOMER DRAWING



Product	Ident. Code	Product Dimensions			Cable Dimensions			
Name		L±1.75	øΑ	øB	øD	øΕ	øF	øG
		(L±0.070)	min	min	max	max	min	min
SO63-1-W3-GA-9	SO631R	16.50	1.90	2.65	1.90	2.65	0.90	0.50
		(0.650)	(0.075)	(0.105)	(0.075)	(0.105)	(0.035)	(0.020)
SO63-2- W3-GA-9	SO632R	16.50	2.65	3.68	2.65	3.68	1.40	0.75
		(0.650)	(0.105)	(0.145)	(0.105)	(0.145)	(0.055)	(0.030)
SO63-3- W3-GA-9	SO633R	16.50	4.30	5.08	4.30	5.08	2.15	1.25
		(0.650)	(0.170)	(0.200)	(0.170)	(0.200)	(0.085)	(0.050)
SO63-4- W3-GA-9	SO634R	19.10	5.95	6.45	5.95	6.45	3.30	1.80
		(0.750)	(0.235)	(0.255)	(0.235)	(0.255)	(0.130)	(0.070)
SO63-5- W3-GA-9	SO635R	19.10	7.00	7.60	7.00	7.60	4.30	2.50
		(0.750)	(0.275)	(0.300)	(0.275)	(0.300)	(0.170)	(0.100)

MATERIALS

- 1. INSULATION SLEEVE: Heat-shrinkable, transparent blue, radiation cross-linked modified polyvinylidene fluoride.
- 2. SOLDER PREFORM WITH FLUX AND THERMAL INDICATOR:

SOLDER: TYPE Sn63 per ANSI/J-STD-006.

FLUX: TYPE ROL1 per ANSI/J-STD-004.

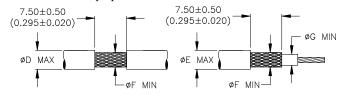
THERMAL INDICATOR: Fusible ring, melt point: 221°C.

- 3. MELTABLE RINGS: Environment resistant thermoplastic. Color: blue.
- 4. GROUND LEAD: MIL-W-22759/33-GA-9 (Raychem 55A0114-GA-9) HSCA silver-plated stranded wire. Color: white. See part number guide for gauge information.

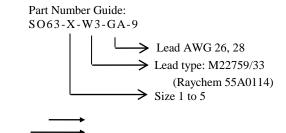
APPLICATION

- 1. These parts will provide a shield termination assembly which will meet the requirements of SAE-AS83519/2 when installed in accordance with Raychem RCPS-100-70 on cables rated for at least 125°C, meeting the dimensional criteria listed, having tin or silver plated shields. See M83519 or consult Raychem for compatible insulation material.
- 2. Temperature rating: -55°C to +150°C.

For best results, prepare the cable as shown:



Parts shall be noted with identification code per table. "G" is the minimum diameter on which the sleeve will seal.



TE Connectivity, TE connectivity (logo), Raychem, and SolderSleeve are trademarks

Raychem				hem	SOLDERSLEEVE DEVICE WITH PRE-INSTALLED LEAD, IMMERSION RESISTANT					
Unless otherwise specified dimensions are in millimeters. [Inches dimensions are shown in brackets] TOLERANCES: ANGLES: N/A TE Connectivity reserves the right to amend					DOCUMENT NO.: SO63-X-W3-GA-9					
0.00 N/A 0.0 N/A 0 N/A		this drawing at any GHNESS IN evaluate the suitab		bility of the product for their	Revision:	Issue Date: March 2020				
PREPARED BY: mforonda			Jan-04	CAGE CODE : 06090	ECO: ECO-20-004480	SCALE:	SIZE:	SHEET: 1 of 1		