## SEIKO EPSON CORPORATION

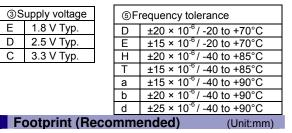


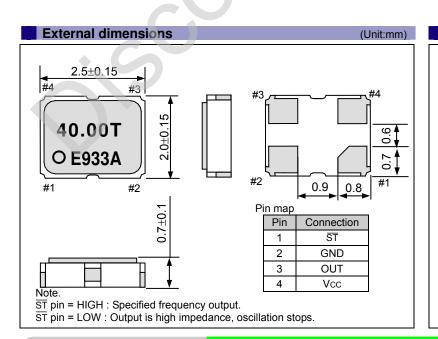
## Specifications (characteristics)

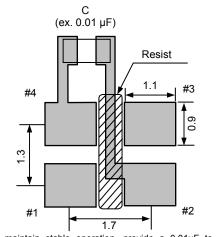
Item	Symbol	Specifications			Our difference ( Denne dar	
		SG-211SEE	SG-211SDE	SG-211SCE	Conditions / Remarks	
Output frequency range	fo	2.375 MHz to 60.000 MHz			Please contact us about available frequencies.	
Supply voltage	Vcc	1.8 V Typ. 1.6 V to 2.2 V	2.5 V Typ. 2.2 V to 2.7 V	3.3 V Typ. 2.7 V to 3.6 V		
Storage temperature	T_stg	-40 °C to +125 °C			Storage as single product.	
Operating temperature	T_use	-40 °C to +90 °C				
Frequency tolerance	f_tol	D: ±20 × 10 <sup>-6</sup> , E: ±15 × 10 <sup>-6</sup>			-20 °C to +70 °C	Vcc ±10% included in reflow drift
		H: ±20 × 10 <sup>-6</sup> , T: ±15 × 10 <sup>-6</sup>			-40 °C to +85 °C	
		a: ±15 × 10 <sup>-6</sup> , b: ±20 × 10 <sup>-6</sup> ,d: ±25 × 10 <sup>-6</sup>			-40 °C to +90 °C	
Current consumption	lcc	2.3 mA Max.	2.5 mA Max.	3.5 mA Max.	No load condition,2.375 MHz≤fo≤32 MHz	
		2.8 mA Max.	3.0 mA Max.	4.0 mA Max.	No load condition,32 MHz <fo≤40 mhz<="" td=""></fo≤40>	
		3.3 mA Max.	3.5 mA Max.	4.5 mA Max.	No load condition,40 MHz <fo≤48 mhz<="" td=""></fo≤48>	
		4.5 mA Max.	5.0 mA Max.	6.0 mA Max.	No load condition,48 M	//Hz <fo≤60 mhz<="" td=""></fo≤60>
Stand-by current	I_std	5.0 μA Max.		ST =GND		
Symmetry	SYM	45 % to 55 %		50 % Vcc level,L_CMOS ≤ 15 pF		
Output voltage	Vон	90 % Vcc Min.			Iон=-4 mA	
	Vol	10 % Vcc Max.			IoL= 4 mA	
Output load condition (CMOS)	L_CMOS		15 pF Max.			
Input voltage	Viн	80 % Vcc Min.			ST terminal	
	VIL	20 % Vcc Max.				
Rise time / Fall time	tr/ tf	4.5 ns Max.			20 % Vcc to 80 % Vcc level,L_CMOS=15 pF	
Start-up time	t_str	5 ms Max.			t=0 at 90 % Vcc	
Frequency aging	f_aging	This is included in frequency tolerance specification.			+25 °C, First year, Vcc= 1.8 V, 2.5 V, 3.3 V	

Product Name (Standard form) SG-211 S E E 40.00000MHz D 23 1 4 (5) @Function (S:Standby) ③Supply voltage Model ⑤Frequency tolerance ④Frequency

3S	③Supply voltage				
Е	1.8 V Typ.				
D	2.5 V Typ.				
С	3.3 V Typ.				







To maintain stable operation, provide a 0.01uF to 0.1uF by-pass capacitor at a location as near as possible to the power source terminal of the crystal product (between Vcc - GND).

## PROMOTION OF ENVIRONMENTAL MANAGEMENT SYSTEM CONFORMING TO INTERNATIONAL STANDARDS

At Seiko Epson, all environmental initiatives operate under the Plan-Do-Check-Action (PDCA) cycle designed to achieve continuous improvements. The environmental management system (EMS) operates under the ISO 14001 environmental management standard.

All of our major manufacturing and non-manufacturing sites, in Japan and overseas, completed the acquisition of ISO 14001 certification.

WORKING FOR HIGH QUALITY

In order provide high quality and reliable products and services than meet customer needs,

Seiko Epson made early efforts towards obtaining ISO9000 series certification and has acquired ISO9001 for all business establishments in Japan and abroad. We have also acquired ISO/TS 16949 certification that is requested strongly by major automotive manufacturers as standard.

Explanation of the mark that are using it for the catalog

ISO 14000 is an international standard for environmental management that was established by the International Standards Organization in 1996 against the background of growing concern regarding global warming, destruction of the ozone layer, and global deforestation.

ISO/TS16949 is the international standard that added the sector-specific supplemental requirements for automotive industry based on ISO9001.

Pb	► Pb free.
RoHS	<ul> <li>Complies with EU RoHS directive.</li> <li>*About the products without the Pb-free mark.</li> <li>Contains Pb in products exempted by EU RoHS directive.</li> <li>(Contains Pb in sealing glass, high melting temperature type solder or other.)</li> </ul>
For Automotive	► Designed for automotive applications such as Car Multimedia, Body Electronics, Remote Keyless Entry etc.
Automotive Nafety	► Designed for automotive applications related to driving safety (Engine Control Unit, Air Bag, ESC etc ).

## Notice

- This material is subject to change without notice.
- Any part of this material may not be reproduced or duplicated in any form or any means without the written permission of Seiko Epson.
   The information about applied circuitry, software, usage, etc. written in this material is intended for reference only. Seiko Epson does not assume any liability for the occurrence of infringing on any patent or copyright of a third party. This material does not authorize the licensing for any patent or intellectual copyrights.
- When exporting the products or technology described in this material, you should comply with the applicable export control laws and regulations and follow the procedures required by such laws and regulations.
- You are requested not to use the products (and any technical information furnished, if any) for the development and/or manufacture of
  weapon of mass destruction or for other military purposes. You are also requested that you would not make the products available to
  any third party who may use the products for such prohibited purposes.
- These products are intended for general use in electronic equipment. When using them in specific applications that require extremely high reliability, such as the applications stated below, you must obtain permission from Seiko Epson in advance.
   / Space equipment (artificial satellites, rockets, etc.) / Transportation vehicles and related (automobiles, aircraft, trains, vessels, etc.) / Medical instruments to sustain life / Submarine transmitters / Power stations and related / Fire work equipment
  - vessels, etc.) / Medical instruments to sustain life / Submarine transmitters / Power stations and related / Fire work equipmen and security equipment / traffic control equipment / and others requiring equivalent reliability.
- All brands or product names mentioned herein are trademarks and/or registered trademarks of their respective.