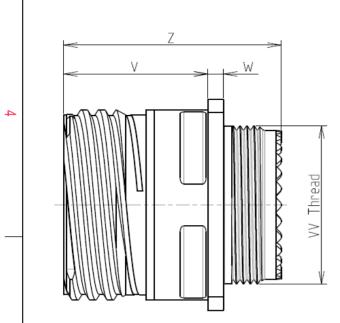
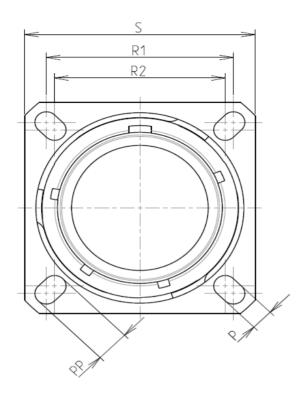
| — | ۵ | بر | m | O |
|----------|---|---------------|---|----------|







LAYOUT SHOWN AS

Keying Shown as example

CHARACTERISTICS

BASIC SERIES:

SHELL SIZE : 09

PLATING : S = Nickel

Н

SHELL TYPE : Square Flange Receptacle

CONTACT TYPE : Standard Crimp Contact

ယ

-Standard : Based on MIL-DTL-38999 Series III

| -Shell Material | | : Stainless Steel | | | |
|-----------------|--|--|--|--|--|
| | -Shell Plating | : Nickel | | | |
| | -Insulator | : Thermoplastic | | | |
| | -Contacts | : Copper Alloy | | | |
| | -Seals & Grommet | : Silicon Elastomer | | | |
| N | -Contact Plating | : Gold over copper Alloy 0.8µm minimum | | | |
| | -Durability | : 500 Mating cycles | | | |
| | -Delivered with Souriau contacts and Accessories | | | | |
| | -Temperature Range | • -65°C to +200°C | | | |
| | -Salt Spray | : 500 hours | | | |
| | | | | | |
| | -Mass | : 25.51 g ± 10% | | | |

8D 0

G

09

-

S

35

S

F

D

| Р | |
|-----------|---------------|
| F | 3.25±0.2 |
| PP | 5.49±0.2 |
| R1 | 18.26 |
| R2 | 15.09 |
| S | 23.8±0.3 |
| V | 20.83+0/-1.25 |
| W | 2.1/2.5 |
| Z | 31.5 Max |
| VV THREAD | M12x1-6g |


ORIENTATION : D

CONTACT LAYOUT : 09-35

CONTACT TYPE : SOCKET(500 Matings)

Е

SOURIAU shall not be liable for due to a use of the Products the Specifications issued by either (professional recommend



| | Φ | | А | | | |
|---|--|------------------------------|-------------------|----------|----------|--|
| | | | | | 4 | |
| AS EXA | AMPLE | | | | 3 | |
| s which er of t indation untry FR | non-conformit ch does not co che Parties or t on, technical n Jurisc | mply with by a third part | | | 2 | |
| | 1 | | | MOD N° | <u> </u> | |
| Stee | CUSTOMER DRAWING Steel Receptacle 8D series | | | | | |
| | | | ument is the prop | perty of | 1 | |
| .COM SOURIAU it must not be reproduced or communicated without permission | | | | | | |
| | DRG N° | | | SHEET | | |
|)S3 | 5SD-C | | | 1/2 | | |
| | В | | А | | | |
| | | | | | | |

| | | ۵ | ال (| m | D | 0 |
|----------|---|---|-----------------|---|-------------------------|---|
| | | Contact Layout | | | | Panel Cuto |
| 4 | | $s \bigoplus \phi^{1}$ $s \bigoplus \phi^{2}$ $s \bigoplus$ | | | ħ | SQUARE FLANGE RECEPTACLE (TYPE 0) REAR MOUNTING |
| | Cont posit ID 1 2 3 3 4 4 5 6 6 (Applicab | Contact location X-axis Y-axis (mm) (mm) +.045 (1.14) +.078 (1.98) +.078 (1.98) 045 (1.14) +.078 (1.98) 045 (1.14) 078 (1.98) 045 (1.14) 045 (1.14) +.078 (1.98) | | | 2 | |
| | Shell Arrangement Numb size no. contr 9 -35 6 | er of Size Service Contact Supersedes acts contacts rating location | | | | Dim |
| ယ | | | | | | ØA ØAA R1 ØT |
| | | | | | | |
| | | | | | | SOURIAU shall not be liable for ar due to a use of the Products w the Specifications issued by either c (professional recommenda |
| 23 | | | | | | PN: 8D009 |
| | | | | | A 03-10-2 | 2016 First Release |
| | | | | | ISS DAT Designed By: | E Latest modification - by Date: |
| | | | | | TITLE | Stainless St |
| <u> </u> | | | | | SCALE NA | General linear Tolerances: ± |
| | | | | | SOURIA | WWW.SOURIAU. |
| | | | | | FORMAT A3 | SOURIAL 8D009S |
| | Н | G | F | E | D | C |

