

POWER TRANSFORMER MOUNT: WORLD SERIES

VPP36-070

Electrical Specifications (@25C)

1. Maximum Power: 2.5VA

2. Input: Series: 230VAC, 50/60Hz; Parallel: 115VAC, 50/60Hz 3. Output: Series1: 36.0V CT@ 0.07A; Parallel2: 18.0V @ 0.14A

4. Voltage Regulation: 25% TYP @ full load to no load

5. Temperature Rise: 20C TYP

6. Operating temperature: -40° to 95°C. (Low temperature mechanical shock and/or vibration should be evaluated in the application.)

7. Insulation Resistance: $100M\Omega$

8. Hipot: 4000VAC between primary to secondary and windings to core.



Dual bobbin construction with an insulated shroud, both made of a high temperature material that exceeds UL flammability requirements.

Safety:

Since the dual bobbin construction effectively reduces capacitance, electrostatic shielding is not required. World Series Transformers are designed and manufactured to meet the following agency approvals:









Agency File:

UL: File E53148, UL 5085-1 and 2 (formerly UL 506), General Purpose.

UL: File E65390, UL 5085-1 and 3 (formerly UL1585), Class 2/3.

CSA: File LR 221330, C22.2 NO. 66, General Purpose.

TUV: File R72182067, EN 61558-1:2005+A1, EN61558-2-6:2009. Double Insulated. Non-inherently

Short-Circuit-Proof.

A. Dimensions: Units: In inches								n inches
	Α	В	С	D	Е	F	G	Н
	1.062	1.125	0.187	0.200	0.250	1.312	1.625	1.000

B. PIN DIM.: 0.025 SQ C. WT Lbs.: 0.25

D. Mounting Holes: 0.112 dia. x 2.0

Connections³:

Input: Series - Pin 1 to Pin 6, Jumper Pin 4 to Pin 3

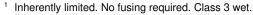
Parallel - Pin 1 to Pin 6, Jumper Pin 1 to Pin 4 and Pin 3 to Pin 6

Output: Series – Pin 7 to Pin 12, Jumper Pin 9 to Pin 10

Parallel – Pin 7 to Pin 12, Jumper Pin 7 to Pin 10 and Pin 9 to Pin 12

RoHS Compliance: As of manufacturing date February 2016, all standard products meet the requirements of 2015/863/EU, known as the RoHS 3 initiative.

* Upon printing, this document is considered "uncontrolled". Please contact Triad Magnetics' website for the most current version.

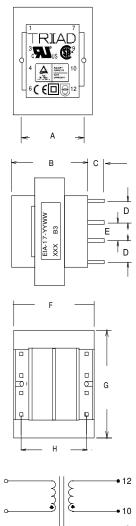


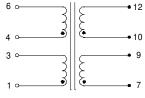
² Inherently limited. No fusing required. Class 2 not wet, Class 3 wet.

Web: www.TriadMagnetics.com Phone 951-277-0757 Fax 951-277-2757

460 Harley Knox Blvd. Perris, California 92571







SCHEMATIC

Publish Date: August 26, 2021

³ Primary and secondary windings are designed to be connected in series or parallel. Windings are not intended to be used independently.