

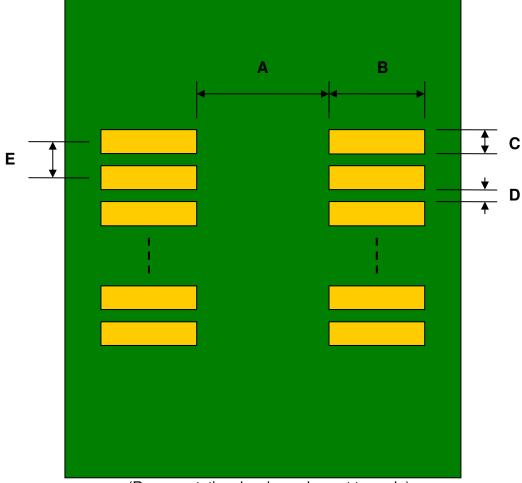
Datasheet revision 1.0

www.Proto-Advantage.com

SOIC-20 to DIP-20 SMT Adapter

DIMENSIONS						
REF.	mm			inches		
	MIN.	TYP.	MAX.	MIN.	TYP.	MAX.
Α		5.50				
В		3.50				
С		0.60				
D		0.67				
E		1.27				
F					0.300	
G					0.100	
Н					0.025	

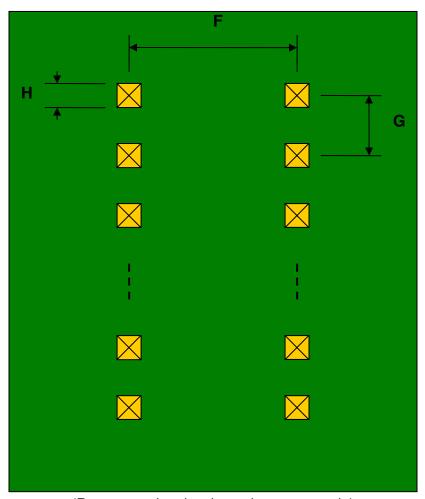
Top View (SMT Footprint)



(Representative drawing only - not to scale)

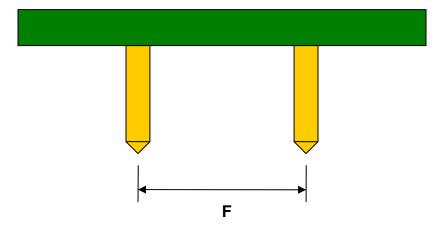


Bottom View (DIP Pins)



(Representative drawing only - not to scale)

Side View (DIP Pins)



(Representative drawing only - not to scale)

