
POWER HEADERS, STACKERS & SOCKETS

(5.08 mm) .200" PITCH • HPM, HPW, HPF SERIES

HPM



HPM, HPW **Board Mates:**

HPF Board Mates:

HPM, HPW

SPECIFICATIONS

Insulator Material:

HPW/HPM = Glass Filled Polyester (Through-hole), Natural Liquid Crystal Polymer (Surface Mount) HPF = Black LCP
Terminal Material

(HPM/HPW):

Copper Alloy
Contact Material (HPF):

Plating: Sn over 50 µ" (1.27 µm) Ni Operating Temp Range: -55 °C to +105 °C Voltage Rating: HPM/HPF = 850 VAC/1200

Insertion Depth (HPF): (3.68 mm) .145" to (8.26 mm) .325" (.368" (9.35 mm) plus board thickness minimum for

Wiping Distance (HPF): (0.38 mm) .015"

High Temp 01 thru 20 High Power **H**eader (2.54) .100

NO. OF PINS

STYLE

Specifiy LEAD

STYLE

from

chart

below

PLATING OPTION

-Т

= Matte Tin

TAIL OPTION

Leave blank for Through-hole

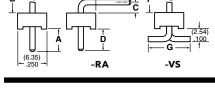
-RA = Right-angle (-02 & -04 lead style only)

-VS = Surface Mount (2 pins/row minimum) (-01 & -02 lead style only)

OPTION

-P Pick & Place Pad (3 Pos. min.) (-VS only) (Not Available with -05 lead style)

LEAD STYLE	Α	В	С	D	E	F	G
-01	(4.57) .180	(11.94) .470	-	-	_	(10.72) .422	(8.64) .340
-02	(4.57) .180	(13.21) .520	(2.54) .100	(4.57) .180	(8.08) .318	(12.24) .482	(8.38) .330
-04	(4.09) .161	(21.06) .829	(4.95) .195	(3.96) .156	(13.82) .544	-	-
-05	(4.57) .180	(3.81) .150	-	-	-	-	-



HPW	_	NO. OF PINS	_	04	PLATING OPTION	_	S	-
High Temp High Power		02 thru 20			_T = Matte Tin			

STACK HEIGHT

-"XXX"

= Stacker

Height (in inches)

(0.13 mm) .005"

increments

-"XXX" = Post Height

POST

HEIGHT

(in inches)

OTHER OPTIONS

Leave blank for Through-hole

-VS = Surface Mount (2 pins/row minimum)

= Pick & Place Pad (3 Pos. min.) (6.98 mm) .275" max. post height (–VS only)

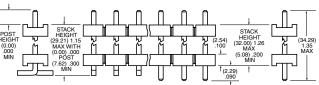
PROCESSING

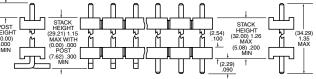
Lead-Free Solderable: HPW-VS, HPM-VS, HPF = Yes HPM -TH, HPM -RA & HPW -TH = No, Lead Wave only

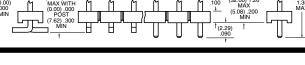
SMT Lead Coplanarity: HPM = (0.20 mm)

.008" max (02-15)* HPM = (0.25 mm) .010" max (16-20)* HPW = (0.20 mm) .008" max* HPF = (0.15 mm) .006" max (02-10)*

(0.20 mm) .008" max (11-20)* *(.004" stencil solution may be available; contact ipg@samtec.com)







NO. OF PINS **LEAD STYLE**

PLATING **OPTION**





OTHER OPTIONS

-01 = Through-hole

-02 = Surface Mount



= Locking Clip (Manual placement required) (-02 lead style only)

-K = (6.50 mm) .256" DIA Polyimide film Pick & Place Pad

-TR Tape & Reel Packaging (14 positions max.) (Style -02 only)

-FR = Full Reel Tape & Reel (must order max. quantity per reel; contact Samtec for quantity breaks) (14 positions max.) (Style -02 only)

No. of Positions x (5.08) .200 А Α Α (5.08) Ξ \exists I П -02 -01

02 thru 20

Some lengths, styles and options are non-standard, non-returnable.