## **Data sheet**

product brand name



enclosure for command devices, 22 mm, round, enclosure material plastic, enclosure top part gray, 1 control point plastic, recess for label, A=Pushbutton green, label: start, 1 NO, 1 NC, screw terminal, floor mounting, Label glued in

SIRIUS ACT

product designation	Enclosures
product type designation	3SU1
equipment of commanding and signaling device	A = mushroom pushbutton
manufacturer's article number	
<ul> <li>of supplied contact module</li> </ul>	A1 = 3SU1400-2AA10-1BA0 / A2 = 3SU1400-2AA10-1CA0
<ul> <li>of supplied contact module at the command point A 1</li> </ul>	3SU1400-2AA10-1BA0
<ul> <li>of supplied contact module at the command point A 2</li> </ul>	3SU1400-2AA10-1CA0
<ul> <li>of the supplied holder</li> </ul>	A = 3SU1500-0AA10-0AA0
<ul> <li>of the supplied holder at the command point A</li> </ul>	3SU1500-0AA10-0AA0
<ul> <li>of the supplied actuator</li> </ul>	3SU1000-1BD20-0AA0
<ul> <li>of the supplied actuator at the command point A</li> </ul>	3SU1000-1BD20-0AA0
<ul> <li>of supplied empty enclosure</li> </ul>	3SU1801-0AZ00 K0Y
<ul> <li>of supplied accessory</li> </ul>	A = 3SU1900-0AF16-0DS0
<ul> <li>of the supplied accessories at the command point A</li> </ul>	3SU1900-0AF16-0DS0
Enclosure	
design of the housing	with recess for label
shape of the enclosure front	Square
material of the enclosure	plastic
number of command points	1
product component	
<ul> <li>EMERGENCY STOP device</li> </ul>	No
protective collar	No
color of the enclosure top part	grey
delivery state	
• as a kit	No
pre-wired on strip terminal	No
fastening method of the enclosure	Vertical
Actuator	
design of the actuating element	mushromm pushbutton
suitability for use EMERGENCY OFF switch	No
product feature lockout	No
product extension optional light source	No
color of the actuating element	red
material of the actuating element	plastic
shape of the actuating element	round
number of contact modules	2
type of unlocking device	A = without
Front ring	
product component front ring	Yes

design of the front ring	Standard
design of the front ring	Standard
material of the front ring	plastic
color of the front ring	black
Holder	
material of the holder	Plastic
Display	
number of LED modules	0
General technical data	
product function	
<ul> <li>positive opening</li> </ul>	Yes
<ul> <li>EMERGENCY OFF function</li> </ul>	No
EMERGENCY STOP function	No
protection class IP	IP66, IP67, IP69(IP69K)
degree of protection NEMA rating	1, 2, 3, 3R, 4, 4X, 12K, 13
shock resistance	
<ul><li>according to IEC 60068-2-27</li></ul>	sinusoidal half-wave 15g / 11 ms
<ul> <li>for railway applications according to EN 61373</li> </ul>	Category 1, Class B
vibration resistance	
• according to IEC 60068-2-6	10 500 Hz: 5g
<ul> <li>for railway applications according to EN 61373</li> </ul>	Category 1, Class B
reference code according to IEC 81346-2	S
continuous current of the C characteristic MCB	10 A; for a short-circuit current smaller than 400 A
continuous current of the quick DIAZED fuse link	10 A
continuous current of the DIAZED fuse link gG	10 A
Substance Prohibitance (Date)	10/01/2014
operating voltage	
• at AC	
— at 50 Hz rated value	5 500 V
— at 60 Hz rated value	5 500 V
at DC rated value	5 500 V
at Do fated value	0 000 V
Communication/ Protocol	
Communication/ Protocol	without
design of the interface for communication	without
design of the interface for communication  Auxiliary circuit	
design of the interface for communication  Auxiliary circuit  design of the contact of auxiliary contacts	Silver alloy
design of the interface for communication  Auxiliary circuit  design of the contact of auxiliary contacts  number of NC contacts for auxiliary contacts	Silver alloy 1
design of the interface for communication  Auxiliary circuit  design of the contact of auxiliary contacts number of NC contacts for auxiliary contacts number of NO contacts for auxiliary contacts	Silver alloy
design of the interface for communication  Auxiliary circuit  design of the contact of auxiliary contacts number of NC contacts for auxiliary contacts number of NO contacts for auxiliary contacts Connections/ Terminals	Silver alloy 1 1
design of the interface for communication  Auxiliary circuit  design of the contact of auxiliary contacts number of NC contacts for auxiliary contacts number of NO contacts for auxiliary contacts  Connections/ Terminals  type of electrical connection of modules and accessories	Silver alloy  1  1  Screw-type terminal
design of the interface for communication  Auxiliary circuit  design of the contact of auxiliary contacts number of NC contacts for auxiliary contacts number of NO contacts for auxiliary contacts  Connections/ Terminals  type of electrical connection of modules and accessories type of electrical connection on enclosure	Silver alloy  1  1  Screw-type terminal  Cable routing above and below, both 1 x M20
design of the interface for communication  Auxiliary circuit  design of the contact of auxiliary contacts number of NC contacts for auxiliary contacts number of NO contacts for auxiliary contacts  Connections/ Terminals  type of electrical connection of modules and accessories type of electrical connection on enclosure tightening torque of the screws in the bracket	Silver alloy  1  1  Screw-type terminal  Cable routing above and below, both 1 x M20  1 1.2 N·m
design of the interface for communication  Auxiliary circuit  design of the contact of auxiliary contacts number of NC contacts for auxiliary contacts number of NO contacts for auxiliary contacts  Connections/ Terminals  type of electrical connection of modules and accessories type of electrical connection on enclosure tightening torque of the screws in the bracket tightening torque of fixing screws in the enclosure cover	Silver alloy  1  1  Screw-type terminal  Cable routing above and below, both 1 x M20  1 1.2 N·m  1.5 1.7 N·m
design of the interface for communication  Auxiliary circuit  design of the contact of auxiliary contacts number of NC contacts for auxiliary contacts number of NO contacts for auxiliary contacts  Connections/ Terminals  type of electrical connection of modules and accessories type of electrical connection on enclosure tightening torque of the screws in the bracket tightening torque with screw-type terminals	Silver alloy  1  1  Screw-type terminal  Cable routing above and below, both 1 x M20  1 1.2 N·m
design of the interface for communication  Auxiliary circuit  design of the contact of auxiliary contacts number of NC contacts for auxiliary contacts number of NO contacts for auxiliary contacts  Connections/ Terminals  type of electrical connection of modules and accessories type of electrical connection on enclosure tightening torque of the screws in the bracket tightening torque of fixing screws in the enclosure cover	Silver alloy  1  1  Screw-type terminal  Cable routing above and below, both 1 x M20  1 1.2 N·m  1.5 1.7 N·m
design of the interface for communication  Auxiliary circuit  design of the contact of auxiliary contacts number of NC contacts for auxiliary contacts number of NO contacts for auxiliary contacts  Connections/ Terminals  type of electrical connection of modules and accessories type of electrical connection on enclosure tightening torque of the screws in the bracket tightening torque with screw-type terminals	Silver alloy  1  1  Screw-type terminal  Cable routing above and below, both 1 x M20  1 1.2 N·m  1.5 1.7 N·m
design of the interface for communication  Auxiliary circuit  design of the contact of auxiliary contacts number of NC contacts for auxiliary contacts number of NO contacts for auxiliary contacts  Connections/ Terminals  type of electrical connection of modules and accessories type of electrical connection on enclosure tightening torque of the screws in the bracket tightening torque with screw-type terminals  Ambient conditions	Silver alloy  1  1  Screw-type terminal  Cable routing above and below, both 1 x M20  1 1.2 N·m  1.5 1.7 N·m
design of the interface for communication  Auxiliary circuit  design of the contact of auxiliary contacts number of NC contacts for auxiliary contacts number of NO contacts for auxiliary contacts  Connections/ Terminals  type of electrical connection of modules and accessories type of electrical connection on enclosure tightening torque of the screws in the bracket tightening torque of fixing screws in the enclosure cover tightening torque with screw-type terminals  Ambient conditions ambient temperature	Silver alloy  1  1  Screw-type terminal  Cable routing above and below, both 1 x M20  1 1.2 N·m  1.5 1.7 N·m  0.8 0.9 N·m
design of the interface for communication  Auxiliary circuit  design of the contact of auxiliary contacts number of NC contacts for auxiliary contacts number of NO contacts for auxiliary contacts  Connections/ Terminals  type of electrical connection of modules and accessories type of electrical connection on enclosure tightening torque of the screws in the bracket tightening torque of fixing screws in the enclosure cover tightening torque with screw-type terminals  Ambient conditions  ambient temperature  • during operation	Silver alloy  1  1  Screw-type terminal  Cable routing above and below, both 1 x M20  1 1.2 N·m  1.5 1.7 N·m  0.8 0.9 N·m
design of the interface for communication  Auxiliary circuit  design of the contact of auxiliary contacts number of NC contacts for auxiliary contacts number of NO contacts for auxiliary contacts  Connections/ Terminals  type of electrical connection of modules and accessories type of electrical connection on enclosure tightening torque of the screws in the bracket tightening torque of fixing screws in the enclosure cover tightening torque with screw-type terminals  Ambient conditions  ambient temperature  during operation during storage environmental category during operation according to IEC	Silver alloy  1  1  Screw-type terminal  Cable routing above and below, both 1 x M20  1 1.2 N·m  1.5 1.7 N·m  0.8 0.9 N·m  -25 +70 °C  -40 +80 °C  3M6, 3S2, 3B2, 3C3, 3K6 (with relative air humidity of 10 95%, no
design of the interface for communication  Auxiliary circuit  design of the contact of auxiliary contacts number of NC contacts for auxiliary contacts number of NO contacts for auxiliary contacts  Connections/ Terminals  type of electrical connection of modules and accessories  type of electrical connection on enclosure  tightening torque of the screws in the bracket  tightening torque with screw-type terminals  Ambient conditions  ambient temperature  • during operation  • during storage  environmental category during operation according to IEC 60721	Silver alloy  1  1  Screw-type terminal  Cable routing above and below, both 1 x M20  1 1.2 N·m  1.5 1.7 N·m  0.8 0.9 N·m  -25 +70 °C  -40 +80 °C  3M6, 3S2, 3B2, 3C3, 3K6 (with relative air humidity of 10 95%, no
design of the interface for communication  Auxiliary circuit  design of the contact of auxiliary contacts number of NC contacts for auxiliary contacts number of NO contacts for auxiliary contacts  Connections/ Terminals  type of electrical connection of modules and accessories  type of electrical connection on enclosure  tightening torque of the screws in the bracket  tightening torque of fixing screws in the enclosure cover  tightening torque with screw-type terminals  Ambient conditions  ambient temperature  • during operation • during storage  environmental category during operation according to IEC 60721  Installation/ mounting/ dimensions	Silver alloy  1  1  Screw-type terminal  Cable routing above and below, both 1 x M20  1 1.2 N·m  1.5 1.7 N·m  0.8 0.9 N·m  -25 +70 °C  -40 +80 °C  3M6, 3S2, 3B2, 3C3, 3K6 (with relative air humidity of 10 95%, no condensation in operation permitted for all devices behind front panel)
design of the interface for communication  Auxiliary circuit  design of the contact of auxiliary contacts number of NC contacts for auxiliary contacts number of NO contacts for auxiliary contacts  Connections/ Terminals  type of electrical connection of modules and accessories  type of electrical connection on enclosure  tightening torque of the screws in the bracket  tightening torque of fixing screws in the enclosure cover  tightening torque with screw-type terminals  Ambient conditions  ambient temperature  • during operation • during storage  environmental category during operation according to IEC 60721  Installation/ mounting/ dimensions  fastening method of modules and accessories	Silver alloy  1  1  Screw-type terminal  Cable routing above and below, both 1 x M20  1 1.2 N·m  1.5 1.7 N·m  0.8 0.9 N·m  -25 +70 °C  -40 +80 °C  3M6, 3S2, 3B2, 3C3, 3K6 (with relative air humidity of 10 95%, no condensation in operation permitted for all devices behind front panel)
design of the interface for communication  Auxiliary circuit  design of the contact of auxiliary contacts number of NC contacts for auxiliary contacts number of NO contacts for auxiliary contacts  Connections/ Terminals  type of electrical connection of modules and accessories type of electrical connection on enclosure tightening torque of the screws in the bracket tightening torque of fixing screws in the enclosure cover tightening torque with screw-type terminals  Ambient conditions  ambient temperature  • during operation • during storage environmental category during operation according to IEC 60721  Installation/ mounting/ dimensions fastening method of modules and accessories height	Silver alloy  1  1  Screw-type terminal  Cable routing above and below, both 1 x M20  1 1.2 N·m  1.5 1.7 N·m  0.8 0.9 N·m  -25 +70 °C  -40 +80 °C  3M6, 3S2, 3B2, 3C3, 3K6 (with relative air humidity of 10 95%, no condensation in operation permitted for all devices behind front panel)  Floor mounting  85 mm
design of the interface for communication  Auxiliary circuit  design of the contact of auxiliary contacts number of NC contacts for auxiliary contacts number of NO contacts for auxiliary contacts  Connections/ Terminals  type of electrical connection of modules and accessories  type of electrical connection on enclosure  tightening torque of the screws in the bracket  tightening torque with screw-type terminals  Ambient conditions  ambient temperature  • during operation  • during storage  environmental category during operation according to IEC 60721  Installation/ mounting/ dimensions  fastening method of modules and accessories  height  width	Silver alloy  1  1  Screw-type terminal  Cable routing above and below, both 1 x M20  1 1.2 N·m  1.5 1.7 N·m  0.8 0.9 N·m  -25 +70 °C  -40 +80 °C  3M6, 3S2, 3B2, 3C3, 3K6 (with relative air humidity of 10 95%, no condensation in operation permitted for all devices behind front panel)  Floor mounting  85 mm  85 mm
design of the interface for communication  Auxiliary circuit  design of the contact of auxiliary contacts number of NC contacts for auxiliary contacts number of NO contacts for auxiliary contacts  Connections/ Terminals  type of electrical connection of modules and accessories  type of electrical connection on enclosure  tightening torque of the screws in the bracket  tightening torque of fixing screws in the enclosure cover  tightening torque with screw-type terminals  Ambient conditions  ambient temperature  • during operation  • during storage  environmental category during operation according to IEC 60721  Installation/ mounting/ dimensions  fastening method of modules and accessories  height  width  depth	Silver alloy  1  1  Screw-type terminal  Cable routing above and below, both 1 x M20  1 1.2 N·m  1.5 1.7 N·m  0.8 0.9 N·m  -25 +70 °C  -40 +80 °C  3M6, 3S2, 3B2, 3C3, 3K6 (with relative air humidity of 10 95%, no condensation in operation permitted for all devices behind front panel)  Floor mounting  85 mm  85 mm  75 mm
design of the interface for communication  Auxiliary circuit  design of the contact of auxiliary contacts number of NC contacts for auxiliary contacts number of NO contacts for auxiliary contacts  Connections/ Terminals  type of electrical connection of modules and accessories  type of electrical connection on enclosure  tightening torque of the screws in the bracket  tightening torque of fixing screws in the enclosure cover  tightening torque with screw-type terminals  Ambient conditions  ambient temperature  • during operation • during storage  environmental category during operation according to IEC 60721  Installation/ mounting/ dimensions  fastening method of modules and accessories  height  width  depth  shape of the installation opening  Accessories	Silver alloy  1  1  Screw-type terminal  Cable routing above and below, both 1 x M20  1 1.2 N·m  1.5 1.7 N·m  0.8 0.9 N·m  -25 +70 °C  -40 +80 °C  3M6, 3S2, 3B2, 3C3, 3K6 (with relative air humidity of 10 95%, no condensation in operation permitted for all devices behind front panel)  Floor mounting  85 mm  85 mm  75 mm  round
design of the interface for communication  Auxiliary circuit  design of the contact of auxiliary contacts number of NC contacts for auxiliary contacts number of NO contacts for auxiliary contacts  Connections/ Terminals  type of electrical connection of modules and accessories type of electrical connection on enclosure tightening torque of the screws in the bracket tightening torque of fixing screws in the enclosure cover tightening torque with screw-type terminals  Ambient conditions ambient temperature  • during operation • during storage environmental category during operation according to IEC 60721  Installation/ mounting/ dimensions fastening method of modules and accessories height width depth shape of the installation opening  Accessories number of labels	Silver alloy  1  1  Screw-type terminal  Cable routing above and below, both 1 x M20  1 1.2 N·m  1.5 1.7 N·m  0.8 0.9 N·m  -25 +70 °C  -40 +80 °C  3M6, 3S2, 3B2, 3C3, 3K6 (with relative air humidity of 10 95%, no condensation in operation permitted for all devices behind front panel)  Floor mounting  85 mm  85 mm  75 mm  round
design of the interface for communication  Auxiliary circuit  design of the contact of auxiliary contacts number of NC contacts for auxiliary contacts number of NO contacts for auxiliary contacts  Connections/ Terminals  type of electrical connection of modules and accessories  type of electrical connection on enclosure  tightening torque of the screws in the bracket  tightening torque with screw-type terminals  Ambient conditions  ambient temperature  • during operation  • during storage  environmental category during operation according to IEC 60721  Installation/ mounting/ dimensions  fastening method of modules and accessories  height  width  depth  shape of the installation opening  Accessories  number of labels  color of the label	Silver alloy  1  1  Screw-type terminal Cable routing above and below, both 1 x M20  1 1.2 N·m  1.5 1.7 N·m  0.8 0.9 N·m  -25 +70 °C  -40 +80 °C  3M6, 3S2, 3B2, 3C3, 3K6 (with relative air humidity of 10 95%, no condensation in operation permitted for all devices behind front panel)  Floor mounting 85 mm 85 mm 75 mm round  1  A = black
design of the interface for communication  Auxiliary circuit  design of the contact of auxiliary contacts number of NC contacts for auxiliary contacts number of NO contacts for auxiliary contacts  Connections/ Terminals  type of electrical connection of modules and accessories  type of electrical connection on enclosure  tightening torque of the screws in the bracket  tightening torque with screw-type terminals  Ambient conditions  ambient temperature  • during operation • during storage  environmental category during operation according to IEC 60721  Installation/ mounting/ dimensions  fastening method of modules and accessories  height  width  depth  shape of the installation opening  Accessories  number of labels  color of the label  number of inscription plates	Silver alloy  1  1  Screw-type terminal Cable routing above and below, both 1 x M20  1 1.2 N·m  1.5 1.7 N·m  0.8 0.9 N·m  -25 +70 °C  -40 +80 °C  3M6, 3S2, 3B2, 3C3, 3K6 (with relative air humidity of 10 95%, no condensation in operation permitted for all devices behind front panel)  Floor mounting 85 mm 85 mm 75 mm round  1  A = black 1
design of the interface for communication  Auxiliary circuit  design of the contact of auxiliary contacts number of NC contacts for auxiliary contacts number of NO contacts for auxiliary contacts  Connections/ Terminals  type of electrical connection of modules and accessories  type of electrical connection on enclosure  tightening torque of the screws in the bracket  tightening torque with screw-type terminals  Ambient conditions  ambient temperature  • during operation  • during storage  environmental category during operation according to IEC 60721  Installation/ mounting/ dimensions  fastening method of modules and accessories  height  width  depth  shape of the installation opening  Accessories  number of labels  color of the label	Silver alloy  1  1  Screw-type terminal Cable routing above and below, both 1 x M20  1 1.2 N·m  1.5 1.7 N·m  0.8 0.9 N·m  -25 +70 °C  -40 +80 °C  3M6, 3S2, 3B2, 3C3, 3K6 (with relative air humidity of 10 95%, no condensation in operation permitted for all devices behind front panel)  Floor mounting 85 mm 85 mm 75 mm round  1  A = black



Confirmation









**Declaration of Conformity** 

**Test Certificates** 

Marine / Shipping





Type Test Certificates/Test Report







Marine / Shipping

other

Environment



Confirmation

Environmental Confirmations

## **Further information**

Siemens has decided to exit the Russian market (see here).

https://press.siemens.com/global/en/pressrelease/siemens-wind-down-russian-business

Siemens is working on the renewal of the current EAC certificates.

Please contact your local Siemens office on the status of validity of the EAC certification if you intend to import or offer to supply these products to an EAC relevant market (other than the sanctioned EAEU member states Russia or Belarus).

Information on the packaging

https://support.industry.siemens.com/cs/ww/en/view/109813875

Information- and Downloadcenter (Catalogs, Brochures,...)

https://www.siemens.com/ic10

Industry Mall (Online ordering system)

https://mall.industry.siemens.com/mall/en/en/Catalog/product?mlfb=3SU1801-0AT00-2AB1

Cax online generator

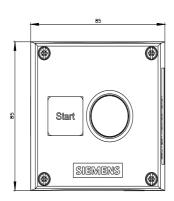
 $\underline{\text{http://support.automation.siemens.com/WW/CAXorder/default.aspx?lang=en\&mlfb=3SU1801-0AT00-2AB1}$ 

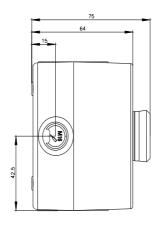
 $Service \& Support\ (Manuals,\ Certificates,\ Characteristics,\ FAQs,...)$ 

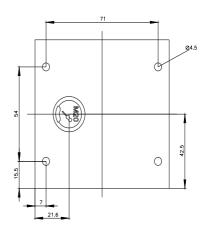
https://support.industry.siemens.com/cs/ww/en/ps/3SU1801-0AT00-2AB1

Image database (product images, 2D dimension drawings, 3D models, device circuit diagrams, EPLAN macros, ...)

http://www.automation.siemens.com/bilddb/cax\_de.aspx?mlfb=3SU1801-0AT00-2AB1&lang=en







last modified: 1/26/2022 🖸