6.2 mm×3.7 mm Double-action
Side-operational Edge Mount / SMD
Light Touch Switches

Type: **EVQQ0**





■ Features

- External dimensions: 6.2 mm×3.75 mm (Excluding the push plate), Height: 3.5 mm (EVQQ0C Type: Printed circuit board being as low as 1.35 mm)
- Good operability due to long stroke: 1st 0.4 mm, 2nd 0.5 mm
- Improved soldering strength in the operating direction when mounted on PC board edge

■ Recommended Applications

- Camera function (Digital still cameras, Camcorders, Mobile phones, etc.)
- Operating switches for menu scrolling and confirmation for portable equipment.

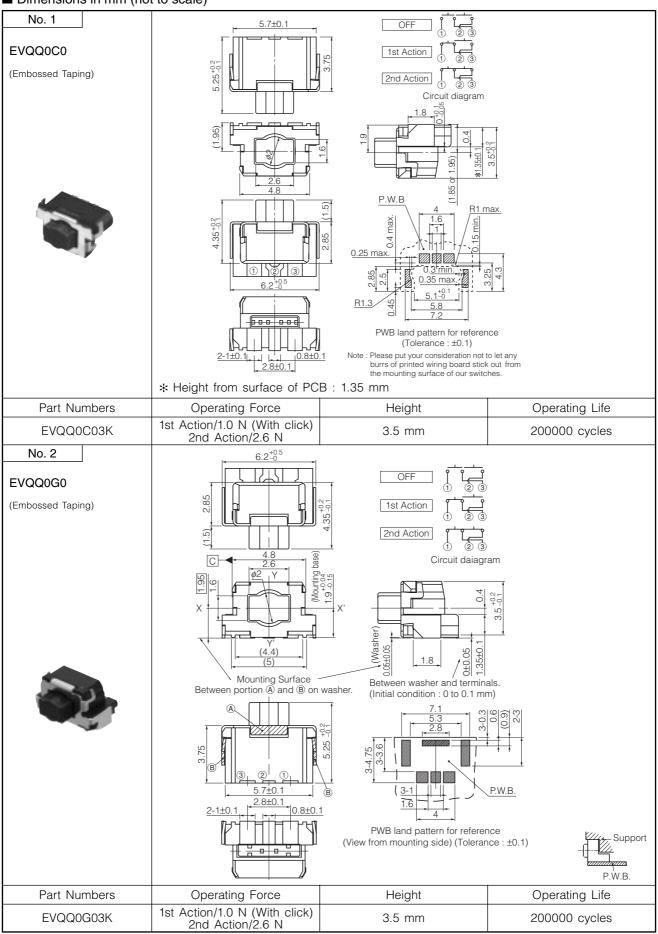
■ Explanation of Part Numbers

1	2	3	4	5	6	7	8	9
E	V	Q	Q	0				
Product code			-	Туре			ight	

■ Specifications

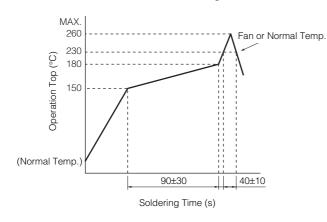
Туре		Snap action/Push-on type SPDT				
	Circuit Diagram	C A B D OFF C A B D 1st Action C A B D 2nd Action				
Electrical	Rating	10 μA 2 Vdc to 20 mA 15 Vdc (Resistive load)				
	Contact Resistance	500 mΩ max.				
	Insulation Resistance	100 MΩ min. (at 100 Vdc)				
	Dielectric Withstanding Voltage	100 Vac for 1 minute				
	Bouncing	5 ms max. (ON) 20 ms max. (OFF)				
Mechanical	Operating Force (1st Action)	1.0 N				
	Operating Force (2nd Action)	2.6 N				
	Travel (1st Action)	0.4 mm				
	Travel (2nd Action)	0.5 mm				
	Push Strength	30 N for 1 minute				
Endurance	Operating Life	1st Action with click: 200000 cycles min.				
Operating Temperature		−20 °C to +70 °C				
Storage Temperature		-40 °C to +85 °C (Bulk)				
		-20 °C to +60 °C (Taping)				
Minimum Quantity/Packing Unit		2500 pcs. Embossed Taping (Reel Pack)				
Quantity/Carton		12500 pcs.				

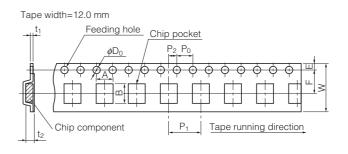
■ Dimensions in mm (not to scale)



■ Recommended Reflow Soldering Conditions

Embossed Carrier Taping

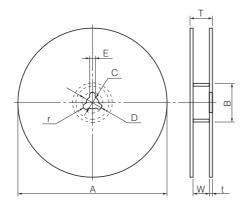




Unit: mm

Part No.	Height	А	В	W	F	Е	P ₁	P ₂	Po	D₀ Dia.	t1	t2
EVQQ0C EVQQ0G	3.5	6.6±0.2	5.7±0.2	12.0±0.3 5.5±0.	E E . O 1	.1 1.75±0.10	8.0±0.1	2.0±0.1	4.0±0.1	1.5 ^{+0.1}	0.4±0.1	3.8±0.2
			5.8±0.2		5.5±0.1							3.7±0.2

Standard Reel Dimensions in mm (not to scale)



Item A		В	С	D	E	
Rate (mm)	φ380.0±2.0	φ80.0±1.0	φ13.0±0.5	φ21.0±1.0	2.0±0.5	
Item	W	Т	t	r		
Rate (mm)	13.5+1.0	17.5+1.0	1.0 to 3.0	10+05		