

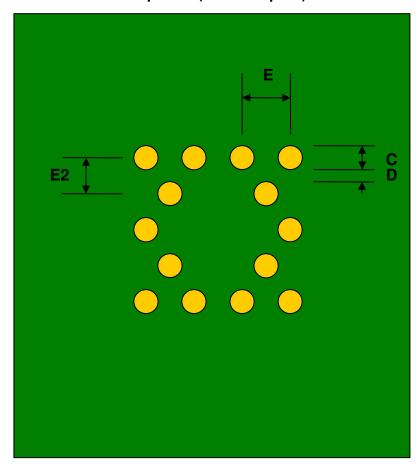
Datasheet revision 1.0

www.Proto-Advantage.com

Micro SMD-14 to DIP-14 SMT Adapter (0.5 mm pitch, 2.10 x 2.40 mm body)

| DIMENSIONS | | | | | | |
|------------|------|-------|------|--------|-------|------|
| REF. | mm | | | inches | | |
| | MIN. | TYP. | MAX. | MIN. | TYP. | MAX. |
| | | | | | | |
| | | | | | | |
| С | | 0.275 | | | | |
| D | | 0.158 | | | | |
| Е | | 0.50 | | | | |
| E2 | | 0.433 | | | | |
| F | | | | | 0.300 | |
| G | | | | | 0.100 | |
| Н | | | | | 0.025 | |

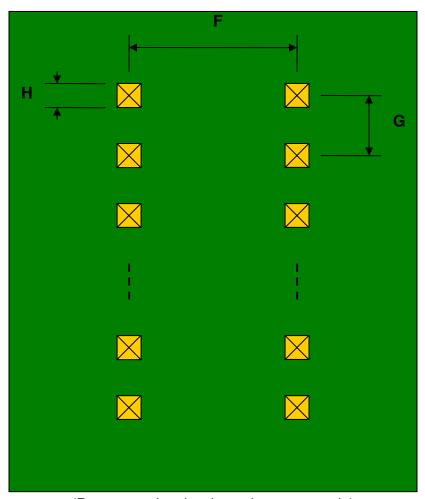
Top View (SMT Footprint)



(Representative drawing only - not to scale)

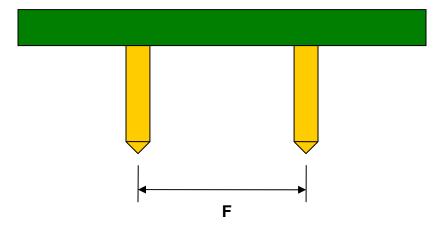


Bottom View (DIP Pins)



(Representative drawing only - not to scale)

Side View (DIP Pins)



(Representative drawing only - not to scale)

