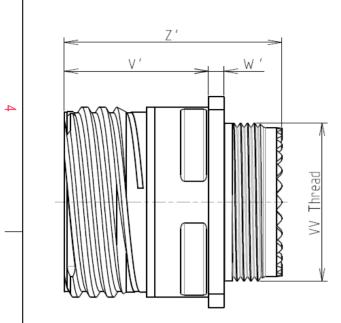

| | т | ۵ | н п | m | 0 |
|---|---|---|------------|---|---|
| _ | | | | | |







LAYOUT SHOWN AS

Keying Shown as example

ΙL

Е

CHARACTERISTICS

BASIC SERIES:

SHELL SIZE : 13

PLATING : M = Nickel

Н

SHELL TYPE : Square Flange Receptacle

CONTACT TYPE : Standard Crimp Contact

ယ

-Standard : Based on MIL-DTL-38999 Series III

| | -Shell Material | : Composite | | | |
|---|-------------------------------------|--|---|--|--|
| | -Shell Plating | : Nickel | | | |
| | -Insulator | : Thermoplastic | | | |
| | -Contacts | : Copper Alloy | | | |
| | -Seals & Grommet | : Silicon Elastomer | | | |
| 2 | -Contact Plating | : Gold over copper Alloy 0.8µm minimum | | | |
| | -Durability | : 500 Mating cycles | \ | | |
| | -Delivered without Souriau contacts | | | | |
| | -Temperature Range | 65°C to +200°C | | | |
| | -Salt Spray | : 2000 hours | | | |
| | -Mass | : 12.7 g ± 10% | | | |
| | | | | | |
| | | | | | |

8D 0

G

13

Μ

26

Ρ

F

| Dim | Nominal |
|-----------|-------------|
| Р | 3.25±0.2 |
| PP | 4.93±0.2 |
| R1 | 23.01 |
| R2 | 20.62 |
| S | 28.6±0.3 |
| V' | 19.5+1.4/-0 |
| W' | 2.1/3.65 |
| Ζ' | 32 Max |
| VV THREAD | M18x1-6g |

Delivered W/O Contacts


CONTACT LAYOUT : 13-26

CONTACT TYPE : PIN(500 Matings)

Е

ORIENTATION : E

SOURIAU shall not be liable for a due to a use of the Products the Specifications issued by either (professional recommend



| Φ | | Þ | | |
|---|-------------------------------|--------|---|--|
| | | | 4 | |
| AS EXAMPLE | | | 3 | |
| any non-conformits which does not co er of the Parties or I adation, technical n untry Jurisc FR BM26PEL | mply with by a third party | l List | 2 | |
| | | | | |
| | CUSTOMER D | MOD N° | | |
| site Receptacle 8D series | | | | |
| ar : | NPRDS / PROJECT 859 | | | |
| This document is the property of SOURIAU it must not be reproduced or communicated without permission | | | | |
| UDRG N° SHEET | | | | |
| M26PEL-C | | 1/2 | | |
| U | I | | | |

| | τ | ۵ | п | m | D | 0 | |
|---|----------|---|---|---|--------------|--|----------------------------------|
| | | Contact Layout | | | | Ра | nel Cutou |
| | | 26 | | | | SQUARE FLANGE RECEPTACLE (TYPE 0) REAR MOUNTING | |
| | | ~ | | | | | |
| 4 | | ([°] [°] [°] [°] | | | Â | | |
| | | o ^E ^B S | | | <u>ح</u> – | | 1 |
| | | 2#12 6#22D | | | | | |
| | | 13-26 | | | <u>y</u> | | эт |
| | Ctc A | X Y 0 3.47 | | | | ØA_ | |
| | B | 2.47 4.34 | | | | | |
| | С | 2.47 -4.34 | | | | Dim ØA | |
| ω | D | 0 -3.47 -2.47 -4.34 | | | | ØAA R1 | |
| | F | -2.47 -4.34 | | | | ØT | |
| | 1 | 3.25 0 | | | | | |
| | 2 | -3.25 0 | | | | | |
| | | | | | | | |
| | | | | | | SOURIAU shall not be liab due to a use of the Pro the Specifications issued by | oducts wh |
| | | | | | | (professional recor | |
| N | | | | | | | Countr FR |
| | | | | | | PN: 8D | 013N |
| | | | | | A 15-10-20 | 016 First Release | |
| | | | | | ISS DATE | Latest modification - by | |
| | | | | | Designed By: | Date: | |
| | | | | | TITLE | | nposite |
| _ | | | | | SCALE | | al linear rances: <u>+</u> |
| _ | | | | | SOURIA | | |
| | | | | | | | |
| | | | | | FORMAT A3 | | RIAU |
| | Н | G | F | E | | C | |
| | | | | | \bigvee | | |

