YM Series 4 Tumbler Miniature Switchlocks

Features/Benefits

- Snap-together assembly allows for pre-wiring of switch
- Wire lead terminations available
- 4 Tumbler lock with positive detent

Typical Applications

- Cable TV connectors
- Automotive accessories
- Computers





Models Available

Specifications

CONTACT RATING: Q contact material: 4 AMPS @ 125 V AC or 28 V DC; 2 AMPS @ 250 V AC (UL/CSA). 4 AMPS @ 125 V AC, 2 AMPS @ 250 V AC, T65, class 1 (VDE). See page L-17 for additional ratings.

ELECTRICAL LIFE: 10,000 make-and-break cycles at full load. CONTACT RESISTANCE: Below 10 m Ω typ. initial @ 2-4 V DC, 100 mA.

INSULATION RESISTANCE: $10^9 \Omega$ min.

DIELECTRIC STRENGTH: 1,000 Vrms min. @ sea level.

INDEXING: 90°:2 positions.

Materials

LOCK: Zinc alloy with stainless steel facing. 4 tumbler single bitted lock with integral detent mechanism.

KEYS: Two nickel plated brass keys with code number.

SWITCH HOUSING: 6/6 Nylon (UL 94V-2).

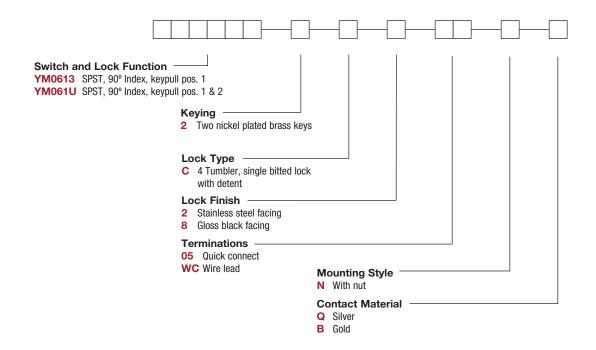
CONTACTS & TERMINALS: Q contact material: Copper, silver plated. See page L-17 for additional contact materials. MOUNTING NUT: Brass, bright zinc plated.

NOTE: Any models supplied with Q or B contact material are RoHS compliant.

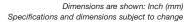
NOTE: Specifications and materials listed above are for switchlocks with standard options. For information on specific and custom switchlocks, consult Customer Service Center.

Build-A-Switch

To order, simply select desired option from each category and place in the appropriate box. Available options are shown and described on pages L–16 and L–17. For additional options not shown in catalog, consult Customer Service Center.







4 Tumbler Miniature Switchlocks

SWITCH AND LOCK FUNCTION

		SWITCH FUNCTION						
NO. POLES	MODEL NO.	POS. 1	POS. 2	KEY PULL POSITIONS	LOCK CONFIGURATION	INDEXING	SCHEMATIC	
SP	YM0613	OFF	ON	Position 1	POS. 1	90°		
	YM061U			Positions 1& 2	POS. 1			
SPST 2.458 (62, 43) 1.336 (15, 04 \$\phi) POS.1 POS.1 POS.2 1234 1.336 (12, 32) A85 (12, 32) Part number shown: YM0613C205NQ (MOUNTING NUT INCLUDED) 1.336 (12, 32)								

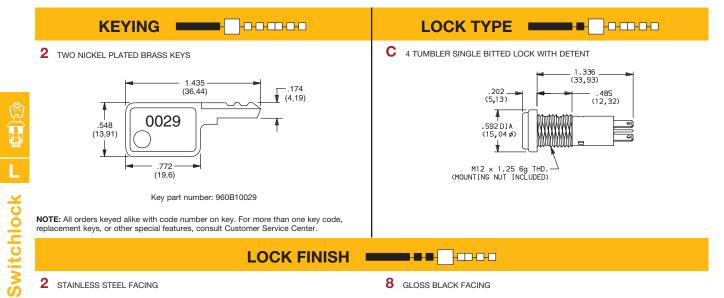
All models c**FL**°us with all options when ordered with 'Q' contact material.

LEGEND

= Detent Positions (90°)

Exercise the second of the second of

= Stop Positions



LOCK FINISH -----

2 STAINLESS STEEL FACING

8 GLOSS BLACK FACING





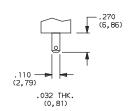


Dimensions are shown: Inch (mm) Specifications and dimensions subject to change

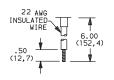


TERMINATIONS ---

05 QUICK CONNECT



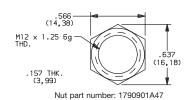
WC WIRE LEAD



Black wire standard, other colors and lengths available, consult Customer Service Center. UL style 1015.

MOUNTING STYLE

N WITH NUT



PANEL MOUNTING .472 DIA (11,99ø) .420 (10,67)

> Panel thickness: .300 (7,62) max.

CONTACT MATERIAL

OPTION CODE	RoHS COMPLIANT*	RoHS CONTACT AND TERMINAL MATERIA		RATING		
Q	YES	YES	SILVER 2	POWER	4 AMPS @ 125 V AC or 28 V DC; 2 AMPS @ 250 AC V AC (UL/CSA).	
В	YES	YES	GOLD ¹	LOW LEVEL/DRY CIRCUIT	0.4 VA MAX. @ 20 V AC or DC MAX.	

^{*} Note: See Technical Data section of this catalog for RoHS compliant and compatible definitions and specifications.



All models call with all options when ordered with 'Q' contact material.

¹ CONTACTS & TERMINALS: Copper, with gold plate over nickel plate. ² CONTACTS & TERMINALS: Copper, silver plated (standard with all termination options).

AVAILABLE HARDWARE



Key Code: 0029 PART NO. (ONE KEY) 960B10029

Material: Brass Finish: Nickel plate





Dimensions are shown: Inch (mm) Specifications and dimensions subject to change