1N4148



www.centralsemi.com

SILICON SWITCHING DIODE DESCRIPTION

DO-35 CASE

DESCRIPTION:

The CENTRAL SEMICONDUCTOR 1N4148 is a high speed switching diode manufactured in a DO-35 hermetically sealed glass case. The 1N4148 is a drop in replacement for the 1N914.

MARKING: FULL PART NUMBER

MAXIMUM RATINGS: (T _A =25°C)	SYMBOL		UNITS
Peak Repetitive Reverse Voltage	V_{RRM}	100	V
Peak Working Reverse Voltage	V_{RWM}	75	V
Average Forward Current	IO	150	mA
DC Forward Current	l _F	200	mA
Peak Forward Surge Current, tp=1.0µs	I _{FSM}	2.0	Α
Power Dissipation	P_{D}	500	mW
Operating and Storage Junction Temperature	T _J , T _{stg}	-65 to +200	°C

$\textbf{ELECTRICAL CHARACTERISTICS:} \ (T_{\mbox{A}} = 25 \ ^{\circ}\mbox{C unless otherwise noted})$

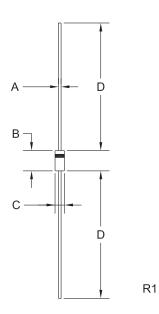
SYMBOL	TEST CONDITIONS	MIN	MAX	UNITS	
I_{R}	V _R =20V		25	nA	
BV_R	I _R =1.0mA	100		V	
BV_R	I _R =100μA	75		V	
VF	I _F =10mA		1.0	V	
CJ	V _R =0, f=1.0MHz		4.0	pF	
t _{rr}	V _R =6.0V, I _F =10mA, I _{rr} =1.0mA, R _L =10	00Ω	4.0	ns	

1N4148

SILICON SWITCHING DIODE



DO-35 CASE - MECHANICAL OUTLINE



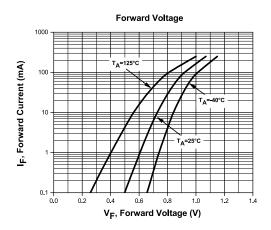
DIMENSIONS							
	INCHES		MILLIM	ETERS			
SYMBOL	MIN	MAX	MIN	MAX			
Α	0.018	0.022	0.46	0.56			
В	0.120	0.200	3.05	5.08			
С	0.060	0.090	1.52	2.29			
D	1.000	-	25.40	-			
DO 05 (DEV D4)							

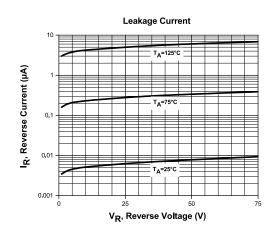
DO-35 (REV: R1)

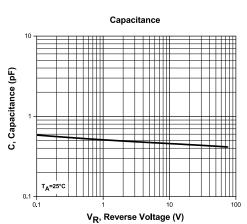
1N4148 SILICON SWITCHING DIODE

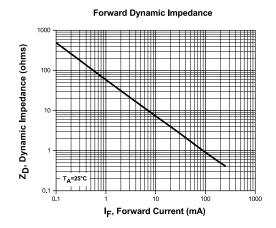


TYPICAL ELECTRICAL CHARACTERISTICS





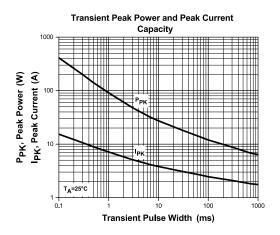


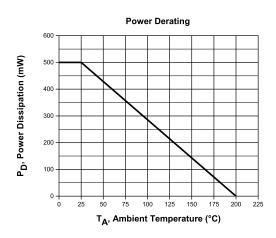


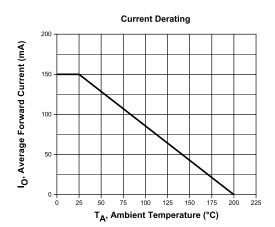
1N4148 SILICON SWITCHING DIODE

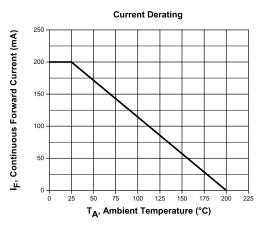


TYPICAL ELECTRICAL CHARACTERISTICS









OUTSTANDING SUPPORT AND SUPERIOR SERVICES



PRODUCT SUPPORT

Central's operations team provides the highest level of support to insure product is delivered on-time.

- Supply management (Customer portals)
- · Inventory bonding
- · Consolidated shipping options

- · Custom bar coding for shipments
- · Custom product packing

DESIGNER SUPPORT/SERVICES

Central's applications engineering team is ready to discuss your design challenges. Just ask.

- Free quick ship samples (2nd day air)
- Online technical data and parametric search
- SPICE models
- · Custom electrical curves
- · Environmental regulation compliance
- · Customer specific screening
- · Up-screening capabilities

- · Special wafer diffusions
- PbSn plating options
- · Package details
- · Application notes
- · Application and design sample kits
- Custom product and package development

CONTACT US

Corporate Headquarters & Customer Support Team

Central Semiconductor Corp. 145 Adams Avenue Hauppauge, NY 11788 USA Main Tel: (631) 435-1110 Main Fax: (631) 435-1824

Support Team Fax: (631) 435-3388

www.centralsemi.com

Worldwide Field Representatives:

www.centralsemi.com/wwreps

Worldwide Distributors:

www.centralsemi.com/wwdistributors

For the latest version of Central Semiconductor's **LIMITATIONS AND DAMAGES DISCLAIMER**, which is part of Central's Standard Terms and Conditions of sale, visit: www.centralsemi.com/terms

www.centralsemi.com