

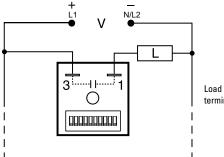
TDU / TDUH / TDUL SERIES

Encapsulated Solid-State, **Delay-on-MakeTimers**

$(\in \mathbf{A})$



Wiring Diagram



Load may be connected to terminal 3 or 1.

Description

The TDU Series are encapsulated solid-state, delay-on-make timers that combine digital timing circuitry with universal voltage operation. The TDU offers DIP switch adjustment allowing accurate selection of the time delay over the full time delay range. This series is an excellent choice for process control systems and OEM equipment.

Operation (Delay-on-Make)

Upon application of input voltage, the time delay begins. The output is de-energized before and during the time delay. At the end of the time delay, the output energizes and remains energized until input voltage is removed.

Reset: Removing input voltage resets the time delay and output.

Features & Benefits

FEATURES	BENEFITS	
Universal input voltage	Meets wide application needs	
Microcontroller based	Repeat Accuracy +/- 0.5% or 20ms, whichever is greater	
Totally solid state and encapsulated	No moving parts to arc and wear out over time, and encapsulated to protect against shock, vibration, and humidity	
3 time ranges available (0.1s to 2.8h)	Makes it versatile for use in many applications	
DIP switch adjustment	Provides first time setting accuracy	

Accessories



P1023-6 Mounting bracket

The 90° orientation of mounting slots makes installation/removal of modules quick and easy.



P1015-64 (AWG 14/16) Female Quick Connect

These 0.25 in. (6.35 mm) female terminals are constructed with an insulator barrel to provide strain relief.

P1015-18 Quick Connect to Screw Adapter Screw adapter terminal designed for use with all modules with 0.25 in. (6.35 mm) male quick









P1023-20 DIN Rail Adapter

Allows module to be mounted on a 35 mm DIN type rail with two #10 screws (DIN rail not included).

Ordering Information

MODEL	INPUT VOLTAGE	TIME RANGE (SEC)
TDUL3000A	24 to 120VAC/DC	0.1-102.3
TDUL3001A	100 to 240VAC/DC	0.1-102.3
TDU3000A	24 to 120VAC/DC	1-1023
TDU3001A	100 to 240VAC/DC	1-1023
TDU3003A	120 to 277VC/DC	1-1023
TDUH3000A	24 to 120VAC/DC	10-10230
TDUH3001A	100 to 240VAC/DC	10-10230

If you don't find the part you need, call us for a custom product 800-843-8848

TDU / TDUH / TDUL SERIES



Specifications

Time Delay Type Range*

Repeat Accuracy Tolerance (Factory Calibration) **Recycle Time** Time Delay vs Temp. & Voltage Input Voltage **AC Line Frequency** Tolerance Output Туре Form Maximum Load Current **Minimum Holding Current** Voltage Drop Protection Circuitry **Dielectric Breakdown Insulation Resistance** Mechanical Mounting Dimensions

Termination

Environmental

Operating/Storage Temperature Humidity Weight Digital integrated circuitry 0.1 - 102.3s in 0.1s increments 1 - 1,023s in 1s increments 10 - 10,230s in 10s increments ±0.5% or 20ms, whichever is greater

±10% ≤ 150ms

±5%

24 to 120VAC/DC; 100 to 240VAC/DC 50/60 Hz ±20%

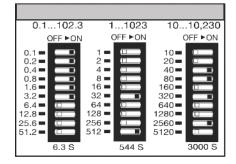
Solid state NO, open during timing 1A steady state, 10A inrush at 60°C 40mA ≅ 2.5V @ 1A

Encapsulated \geq 2000V RMS terminals to mounting surface \geq 100 M Ω

Surface mount with one #10 (M5 x 0.8) screw H 50.8 mm (2"); W 50.8 mm (2"); D 30.7 mm (1.21") 0.25 in. (6.35 mm) male quick connect terminals

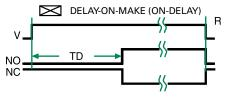
-40° to 60°C / -40° to 85°C 95% relative, non-condensing ≅ 2.4 oz (68 g)

Binary Switch Operation



*For CE approved applications, power must be removed from the unit when a switch position is changed.

Function Diagram



V = Voltage NO = Normally Open Contact NC = Normally Closed Contact TD = Time Delay R = Reset $-\sqrt{-}$ = Undefined Time