

WTL2449 External Dipole Antenna

Low-cost WLAN Dipole Antenna

Innovative **Technology** for a **Connected** World





WTL2449S Snap-In Mount

WTL2449 EXTERNAL DIPOLE ANTENNA

WTL 2449 External dipole antennas are designed for WLAN system requirements with radiation patterns that are omnidirectional. The antenna has center-fed sleeve dipoles and is available with RP-SMA Male (Plug) mount or snap-in mount.

FEATURES **✓** RoHS

- Covers 2.4/5 GHz frequency band
- Omnidirectional gain patterns
- Conformance to RoHS
- Center-fed coaxial dipole with either RP-SMA (Plug) connectors or a pigtail terminated with IPEX MHF plug connector

MARKETS

- 802.11 b/g/n WLAN applications
- Bluetooth®

Specifications	WTL2449S	WTL2449C	
Frequency	2.4 to 2.5 GHz, 4.9 to 5.875 GHz		
Gain	2 dBi @ 2.4 GHz, 2.7 dBi @ 5 GHz	2.61 dBi @ 2.4 GHz, 2.61 dBi @ 5 GHz	
Average Efficiency	75% @ 2.4 GHz, 60% @ 5 GHz	70% @ 2.4 GHz, 70% @ 5 GHz	
Polarization	Vertical, omnidirectional radiation pattern		
Nominal Impedance	50 ohms		
VSWR	2:1 at 2.4 GHz band, 2.3:1 at 5 GHz band	2:1 max across the bands	
Size	L70 X Ø10 (right angle), L96 X Ø10 (straight)		

Part No.	Cable type and Length	Connector
WTL2449SA1-10UFL	1.13 coaxial cable (Lc=100 mm)	IPEX MHF plug
WTL2449SA1-15UFL	1.13 coaxial cable (Lc=150 mm)	IPEX MHF plug
WTL2449CQ1-FRSMM	RP-SMA Male (plug)	

Lc: Length of the cable

global solutions: local support ™

Americas: +1.847 839.6907 IAS-AmericasEastSales@lairdtech.com

Europe: +1.32.80.7866.12 IAS-EUSales@lairdtech.com Asia: +1.65.6.243.8022 IAS-AsiaSales@lairdtech.com

www.lairdtech.com



WTL2449 External Dipole Antenna

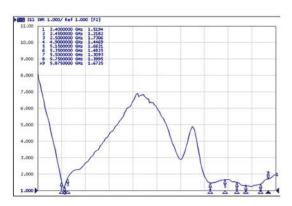
Low-cost WLAN Dipole Antenna

Innovative **Technology** for a **Connected** World

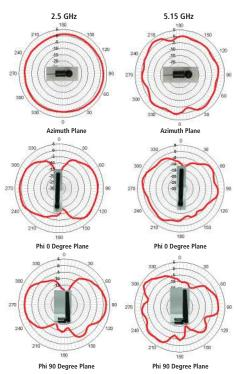
WTL2449S Return Loss Plot

1,000 1,000 00 1,000

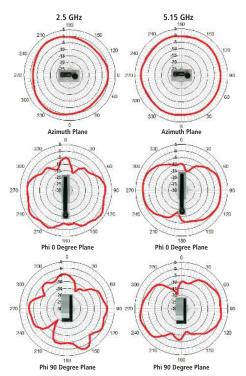
WTL2449C Return Loss Plot



WTL2449S Typical Radiation Patterns



WTL2449C Typical Radiation Patterns



ANT-DS-WTL2449 1111