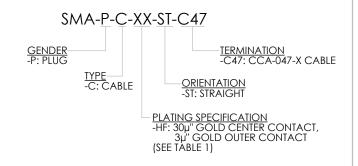
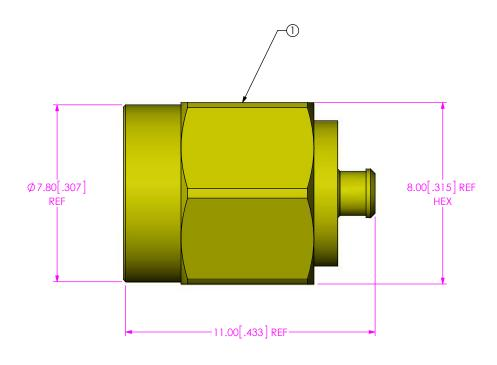


DESIGNED & DIMENSIONED IN MILLIMETERS[INCHES]

DO NOT SCALE FROM THIS PRINT

TABLE 1		
ITEM	COMPONENT	-HF
1	SUB ASSEMBLY	SUB-SMA-P-C-XX-ST-C47





NOTES:

- 1. $\langle \overline{C} \rangle$ REPRESENTS A CRITICAL DIMENSION.
- 2. PRODUCT TO BE PACKAGED PER PACKING STANDARD CO-RF-WI-3040-M.

UNLESS OTHERWISE SPECIFIED, DIMENSIONS ARE IN MILLIMETERS. TOLERANCES ARE:

DECIMALS ANGLES
X.X: ±0.3 [.01] 5°
X.XX: ±0.13 [.005]
X.XXX: ±0.051 [.0020]

MANUFACTURING, REPRODUCTION, USE, PATENT RIGHTS AND SALES RIGHTS ARE EVRESSLY RESERVED BY SAMTEC, INC. THIS DOCUMENT SHALL NOT BE DISCLOSED, IN WHOLE OR PART, TO ARY UNAUTHORIZED PESON ON ENTITY NOR REPRODUCED, TRANSFERED OR INCORPORTED IN ANY OTHER PROJECT IN ANY MANNER WITHOUT THE EXPRESS WRITTEN CONSENT OF SAMTEC INC.

THIS DOCUMENT CONTAINS CONFIDENTIAL AND PROPRIETARY INFORMATION AND ALL DESIGN,

PROPRIETARY NOTE

SHEET SCALE: 6:1

MATERIAL: DO NOT SCALE DRAWING

PIN: BeCu CABLE BODY, NUT: BRASS INSULATOR: PTFE GASKET: SILICONE C-RING:STAINLESS STEEL



520 PARK EAST BLVD, NEW ALBANY, IN 47150 PHONE: 812-944-6733 FAX: 812-948-5047 e-Mail info@SAMTEC.com code 55322

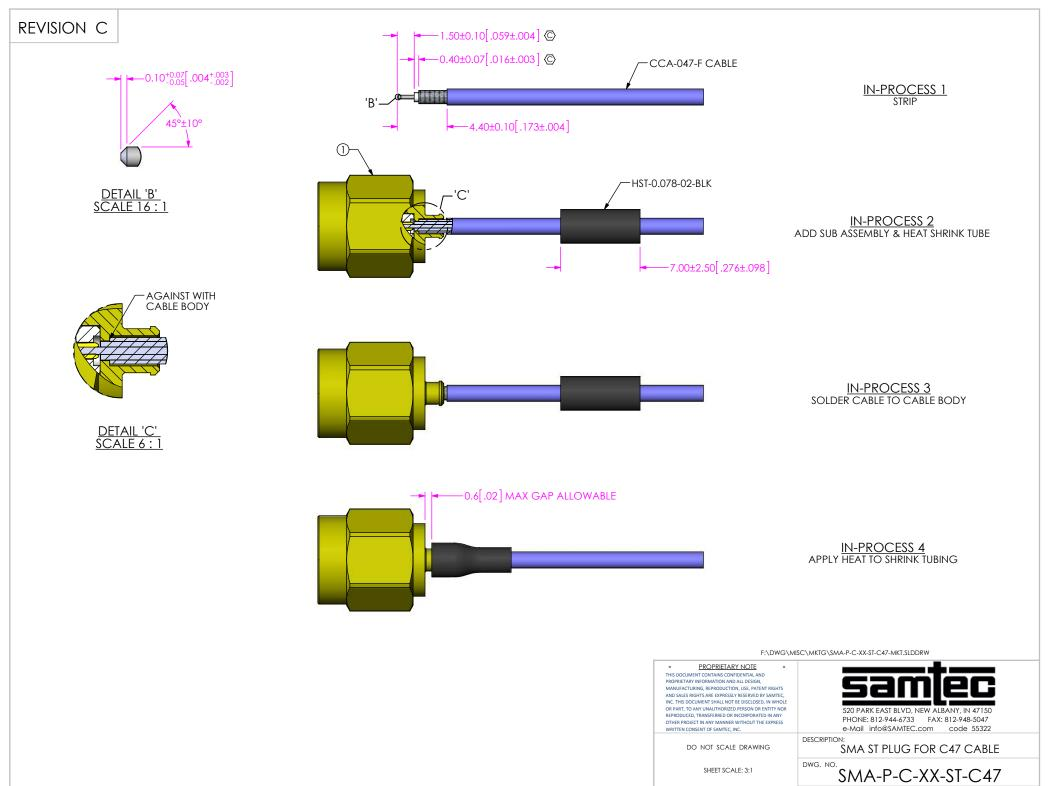
DESCRIPTION:

SMA ST PLUG FOR C47 CABLE

WG. NO.

SMA-P-C-XX-ST-C47

BY: EMMA CHEN 8/13/2013 SHEET 1 OF 2



BY: EMMA CHEN 8/13/2013 SHEET 2 OF 2