## **SIEMENS**

## **Data sheet**

3VA5125-4ED12-1AA0



circuit breaker 3VA5 UL frame 125 breaking capacity class S 25kA @ 277 V 1-pole, line protection TM210, FTFM, In=25A overload protection Ir=25A fixed short-circuit protection Ii=12 x In UL489 SB (naval), 50 deg. cel. nut keeper kit on both sides

Model			
product brand name	SENTRON		
product designation	Molded-case circuit breaker		
product designation / according to UL file	SEAM		
Product version	System protection		
design of the load switch / according to UL 489 / Heating, Air Conditioning, and Refrigeration circuit breaker (HACR Type)	Yes		
design of the load switch / according to UL 489 / High- Intensity-Discharge circuit breaker (HID Type)	Yes		
design of the load switch / according to UL 489 / Switching Duty circuit breaker (SWD Type)	No		
design of the overcurrent release	TM210		
protection function of the overcurrent release	LI		
number of poles	1		
General technical data			
operating voltage / at AC / rated value	415 V		
power loss [W] / maximum	2.87 W		
Active power loss / for rated value of the current / at AC / in hot operating state / per pole	2.87 W		
mechanical service life (switching cycles) / typical	20 000		
Electrical endurance (switching cycles) / at AC-1 / at 380/415 V 50/60 Hz	8 000		
Electrical endurance (switching cycles) / at AC-1 / at 690 V 50/60 Hz	4 000		
electrical endurance (switching cycles) / at 480 V	8 000		
electrical endurance (switching cycles) / at 600 V	4 000		
Neutral conductors / upgradeable/retrofittable	No		
ground-fault monitoring version	without		
product function			
<ul> <li>communication function</li> </ul>	No		
other measurement function	No		
Net Weight	0.404 kg		
Current			
marking / according to UL 489 / 100%-rated breaker	No		
operational current			
● at 40 °C	25 A		
● at 45 °C	24 A		
● at 50 °C	24 A		
● at 55 °C	23 A		
• at 60 °C	23 A		

● at 65 °C	23 A		
at 70 °C     at 70 °C	23 A 22 A		
Switching capacity according to IEC 60947	22 A		
	S		
switching capacity class of the circuit breaker design of short-circuit protection		s in DC natworks, see th	a 3\/A molded case
design of short-circuit protection	For switching power values circuit breaker device man in the last chapter		
Switching capacity according to UL 489			
breaking capacity current			
• at 120 V	65 kA		
● at 277 V	25 kA		
● at 347 V	14 kA		
Adjustable parameters			
Adjustable response value current / lg min.	25 A		
Adjustable response value current / lg min.	25 A		
Ground fault protection / tripping switchable / I2t=ON/OFF	No		
Mechanical Design			
height [in]	5.51 in		
Height	140 mm		
width [in]	1 in		
Width	25.4 mm		
depth [in]	3.01 in		
depth	76.5 mm		
Connections			
arrangement of electrical connectors / for main current circuit	Front connection		
type of electrical connection / for main current circuit	nut keeper kit on both ends		
Type of connectable conductor cross-section, connection screw, width x thickness, min.	12 x 1 mm		
Type of connectable conductor cross-section, connection screw, width x thickness , max.	17 x 6.5 mm		
Auxiliary circuit			
product component			
undervoltage release	No		
voltage trigger	No		
trip indicator	No		
number of CO contacts / for auxiliary contacts	0		
Accessories			
product extension / optional / motor drive	No		
Environmental conditions			
protection class IP / on the front	IP40		
ambient temperature			
during operation / minimum	-25 °C		
during operation / maximum	-23 °C 70 °C		
during operation / maximum     during storage / minimum	-40 °C		
during storage / maximum     during storage / maximum	80 °C		
Certificates			
certificates  certificate of suitability / as approval for NAVAL (no combat vessels) / supplement SB	Yes		
		EMC	Marina / Chinain
General Product Approval		EMC	Marine / Shipping











other

Information- and Downloadcenter (Catalogs, Brochures,...)

http://www.siemens.com/lowvoltage/catalogs

Industry Mall (Online ordering system)

https://mall.industry.siemens.com/mall/en/en/Catalog/product?mlfb=3VA5125-4ED12-1AA0

 $Service \& Support \ (Manuals, \ Certificates, \ Characteristics, \ FAQs, ...)$ 

https://support.industry.siemens.com/cs/ww/en/ps/3VA5125-4ED12-1AA0

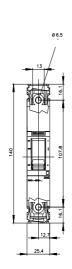
Image database (product images, 2D dimension drawings, 3D models, device circuit diagrams, ...) <a href="http://www.automation.siemens.com/bilddb/cax\_en.aspx?mlfb=3VA5125-4ED12-1AA0">http://www.automation.siemens.com/bilddb/cax\_en.aspx?mlfb=3VA5125-4ED12-1AA0</a>

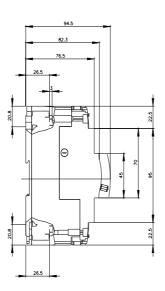
**CAx-Online-Generator** 

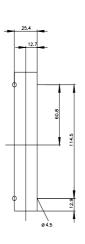
http://www.siemens.com/cax

**Tender specifications** 

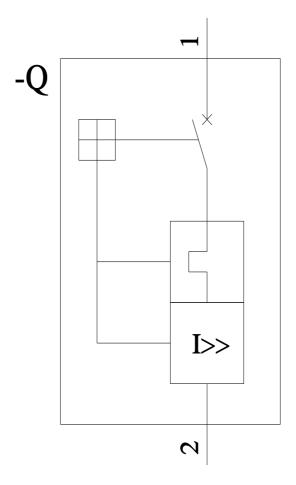
http://www.siemens.com/specifications

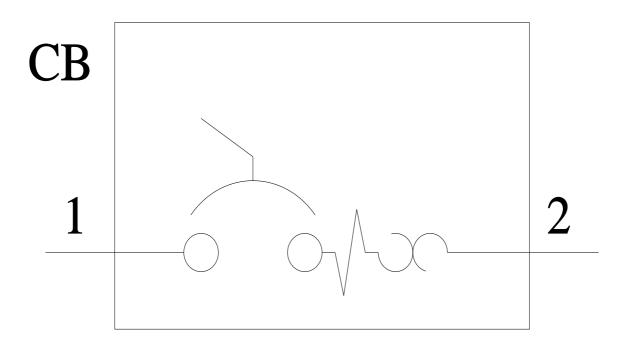












last modified: 7/14/2022 [2]