SIEMENS

Data sheet

3VA5215-5EC32-1AA0



circuit breaker 3VA5 UL frame 250 breaking capacity class M 35kA @ 480 V 3-pole, line protection TM230, FTAM, In=150A overload protection Ir=150A fixed short-circuit protection Ii=5...10 x In UL489 SB (naval), 50 deg. cel. nut keeper kit on both sides

| Model | |
|--|-----------------------------|
| product brand name | SENTRON |
| product designation | Molded-case circuit breaker |
| product designation / according to UL file | MFAM |
| Product version | System protection |
| design of the load switch / according to UL 489 / Heating, Air Conditioning, and Refrigeration circuit breaker (HACR Type) | Yes |
| design of the load switch / according to UL 489 / High- Intensity-Discharge circuit breaker (HID Type) | No |
| design of the load switch / according to UL 489 / Switching Duty circuit breaker (SWD Type) | No |
| design of the overcurrent release | TM230 |
| protection function of the overcurrent release | LI |
| number of poles | 3 |
| General technical data | |
| operating voltage / at AC / rated value | 690 V |
| power loss [W] / maximum | 30 W |
| Active power loss / for rated value of the current / at AC / in hot operating state / per pole | 9.7 W |
| mechanical service life (switching cycles) / typical | 20 000 |
| Electrical endurance (switching cycles) / at AC-1 / at 380/415 V 50/60 Hz | 8 000 |
| Electrical endurance (switching cycles) / at AC-1 / at 690 V 50/60 Hz | 4 000 |
| electrical endurance (switching cycles) / at 480 V | 8 000 |
| electrical endurance (switching cycles) / at 600 V | 4 000 |
| Neutral conductors / upgradeable/retrofittable | No |
| ground-fault monitoring version | without |
| product function | |
| communication function | No |
| other measurement function | No |
| Net Weight | 2.192 kg |
| Current | |
| marking / according to UL 489 / 100%-rated breaker | No |
| operational current | |
| ● at 40 °C | 150 A |
| ● at 45 °C | 146 A |
| ● at 50 °C | 141 A |
| ● at 55 °C | 137 A |
| ● at 60 °C | 132 A |

| • at 65 °C | 128 A |
|---|--|
| ● at 70 °C | 123 A |
| Switching capacity according to IEC 60947 | |
| switching capacity class of the circuit breaker | Μ |
| design of short-circuit protection | For switching power values in DC networks, see the 3VA molded case circuit breaker device manual; link to be found under Service & Support |
| | in the last chapter |
| Switching capacity according to UL 489 | |
| breaking capacity current | |
| • at 240 V | 85 kA |
| ● at 480 V | 35 kA |
| • at 600 V | 18 kA |
| Adjustable parameters | |
| | 150 A |
| Adjustable response value current / lg min. | 150 A |
| Adjustable response value current / Ig min. | |
| Ground fault protection / tripping switchable / I2t=ON/OFF | No |
| Mechanical Design | |
| height [in] | 7.28 in |
| Height | 185 mm |
| width [in] | 4.13 in |
| Width | 105 mm |
| depth [in] | 3.27 in |
| depth | 83 mm |
| Connections | |
| arrangement of electrical connectors / for main current circuit | Front connection |
| type of electrical connection / for main current circuit | nut keeper kit on both ends |
| Type of connectable conductor cross-section, connection screw, width x thickness , min. | 13 x 1 mm |
| Type of connectable conductor cross-section, connection | 25 x 8 mm |
| screw, width x thickness , max. design of the surface / of the connections / on the bottom of the switch (N, 2, 4, 6) | silver |
| | |
| Auxiliary circuit | |
| product component | |
| undervoltage release | No |
| voltage trigger | No |
| trip indicator | No |
| number of CO contacts / for auxiliary contacts | 0 |
| Accessories | |
| product extension / optional / motor drive | Yes |
| Environmental conditions | |
| protection class IP / on the front | IP40 |
| ambient temperature | |
| during operation / minimum | -25 °C |
| | |
| during operation / maximum | 70 °C |
| during storage / minimum | -40 °C |
| during storage / maximum | ℃ 08 |
| Certificates | |
| certificate of suitability / as approval for NAVAL (no | Yes |
| combat vessels) / supplement SB | |
| General Product Approval | EMC Declaration of Conformity |
| Confirmation | |
| | |
| | |
| Marine / Shipping other | |
| inanito i onipping other | |

Subject to change without notice © Copyright Siemens



Information- and Downloadcenter (Catalogs, Brochures,...)

http://www.siemens.com/lowvoltage/catalogs

Industry Mall (Online ordering system)

https://mall.industry.siemens.com/mall/en/en/Catalog/product?mlfb=3VA5215-5EC32-1AA0

Service&Support (Manuals, Certificates, Characteristics, FAQs,...)

https://support.industry.siemens.com/cs/ww/en/ps/3VA5215-5EC32-1AA0

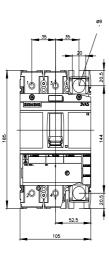
Image database (product images, 2D dimension drawings, 3D models, device circuit diagrams, ...) http://www.automation.siemens.com/bilddb/cax_en.aspx?mlfb=3VA5215-5EC32-1AA0

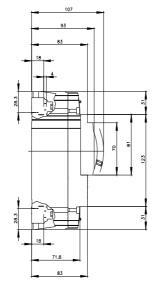
CAx-Online-Generator

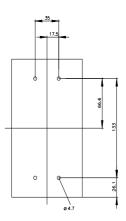
http://www.siemens.com/cax

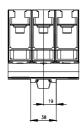
Tender specifications

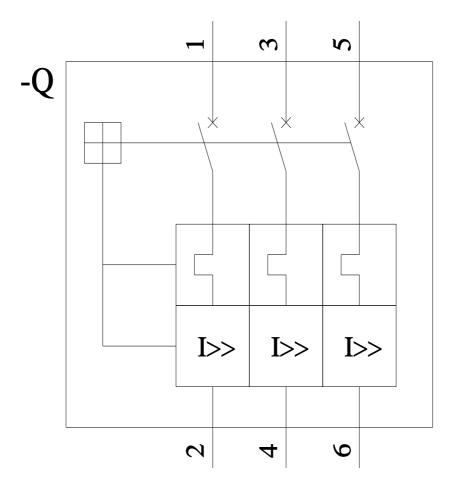
http://www.siemens.com/specifications

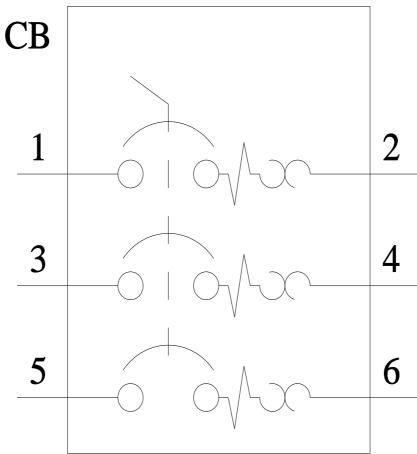












last modified:

7/15/2022 🖸

Subject to change without notice © Copyright Siemens