C&K JA Series Rocker Switches

Features/Benefits

- Right angle PCB mounting
- · Cost-effective solution

Typical Applications

- Modems
- Entertainment devices
- Computer printers





Specifications

CONTACT RATING: Q contact material: 2 AMPS @ 125 V AC; 1 AMP @ 250 V AC (UL/CSA). See page G-81 for additional ratings.

ELECTRICAL LIFE: 10,000 make-and-break cycles at full load. CONTACT RESISTANCE: Below 20 m Ω typ. initial @2-4 V DC, 100 mA, for both silver and gold plated contacts.

INSULATION RESISTANCE: $10^9~\Omega$ min. DIELECTRIC STRENGTH: 1,000 Vrms min. @sea level.

OPERATING TEMPERATURE: -30°C to 85°C

Materials

HOUSING & ACTUATOR SUPPORT: 6/6 nylon (UL 94V-2), black.

ACTUATOR: 6/6 nylon (UL 94V-2), black. PLUNGER: Glass filled polyester (UL 94V-0).

CONTACTS & TERMINALS: Q contact material: Copper, silver plated. See page G-81 for additional contact materials.

SWITCH SUPPORT TERMINALS: Brass, tin plated

(not electrically connected).

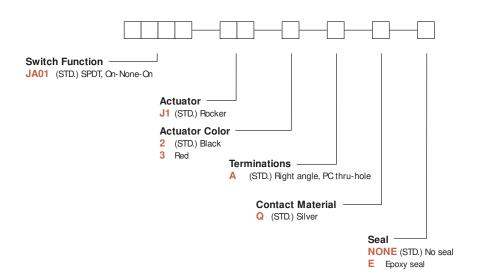
CONTACT SPRING: Music wire or stainless steel.

TERMINAL SEAL: Epoxy.

NOTE: Specifications and materials listed above are for standard switches. For information on specific and custom switches, consult Customer Service Center.

Build-A-Switch

To order, simply select desired option from each category and place in the appropriate box. Available options are shown and described on pages G-80 and G-81. For additional options not shown in catalog, consult Customer Service Center.







Dimensions are shown: IN (mm)
Dimensions subject to change

1-----

SWITCH FUNCTION

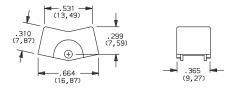
		SWITCH FUNCTION			CONNECTED TERMINALS				
		POS. 1	POS. 2	POS. 3	POS. 1	POS. 2	POS. 3		
NO. POLES	MODEL NO.	4	4		4	4		SCHEMATIC	
SP	JA01 (STD.)	ON	NONE	ON	2-3	N/A	2-1	\$PDT 1 3	
SPDT		.300 (7,6:	300 (12,70) (1,27) (1,2						
Part numb	per shown: JA01J12A0	1	→	← .143 TYP. (3,63)		Termin	al Nos. For ence Only		

MOM. = MOMENTARY

Contact makes on opposite side actuator thrown.

ACTUATOR

(STD.) ROCKER

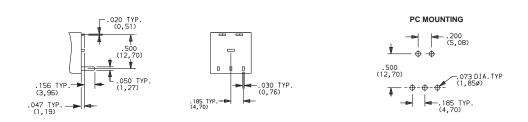


OPTION CODE	ACTUATOR COLOR		
2	(STD.) BLACK		
3	WHITE		

NOTE: Other colors available, consult Customer Service Center.

TERMINATIONS

(STD.) RIGHT ANGLE, PC THRU-HOLE





Dimensions are shown: IN (mm) Dimensions subject to change

C&K JA Series Rocker Switches

CONTACT MATERIAL

OPTION CODE		CONTACT AND TERMINAL MATERIAL	RATINGS				
	Q (STD.)	SILVER ¹	POWER	2 AMPS @125 V AC; 1 AMP @250 V AC (UL/CSA).			

CONTACT MATERIAL/APPLICATION RECOMMENDATIONS - SEE SECTION N.

¹ CONTACTS & TERMINALS: Copper, silver plated.

All models ** with all options when ordered with 'Q' contact material.

SEAL ----

NONE (STD.) NO SEAL

E EPOXY SEAL

Rocker





