



www.lemo.com

SUMMARY

Wires

Fluidic 1



Image is for illustrative purpose only

Series 1P

Termination type Fluidic contact (1)

IP rating 50

AWG wire size 0.00 - 0.00

Cable Ø 0.00 - 0.00 mm

Status active

Matching parts PAG.A0.1GZ.ZC65V

Download

Request a quote

Catalog

TECHNICAL DETAILS

Mechanics

Shell Style/Model PK*: Fixed receptacle with two nuts (back panel mounting) fluidic

Keying 1 key (alpha=0; Plug: male contact; Receptacle: female contact)

Housing Material PSU (Polysulfone), gray

Variant V: Green front nut

Weight 6.63 g

Performance

Configuration 1P.A01: 1 Fluidic contact

Insulator

Rated Current

Others

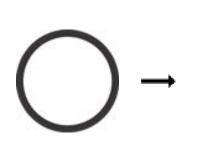
Endurance (Shell): >2000 mating cycles Temp (min / max): -50°C / +150°C

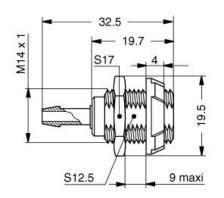
Steam sterilization: > 100 times (with potting on rear connection)

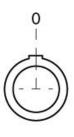
Pressure: 2 bars

LEMO products and services are provided "as is". LEMO makes no warranties or representations with regard to LEMO product & services or use of them, express, implied or statutory, including for accuracy, completeness, or security. The user is fully responsible for his products and applications using LEMO components.

DRAWINGS







RECOMMENDED BY LEMO

Tools

LEMO products and services are provided "as is". LEMO makes no warranties or representations with regard to LEMO product & services or use of them, express, implied or statutory, including for accuracy, completeness, or security. The user is fully responsible for his products and applications using LEMO components.