

LED Area Light ZOHO 4th Gen Series



ZOHO 4th Gen Series

Our best selling ZOHO Area light, with over 200,000 pieces sold in the last three years, Beyond LED Technology's New ZOHO 4th Gen Series Area light is improved and the most unique and revolutionary product of 2021. Our ZOHO 4th Gen offers high efficacy, with up to 180 lumens per watt for maximum power savings, and rebates from power companies. Our ZOHO 4th Gen Series Area Lights have a new heat sink design that ensures that the light stays cool and extends its life. This Area light is a perfect solution for lighting parking areas, loading docks, and other general lighting applications.

- High Efficacy Bridgelux Chips
- Ultra thin sleek design
- Up to 180 lumens per watt
- Optional 3 pin Screw-in photocell
- Built-in 10KV Surge protector
- Several bracket options

- Heat resistant polycarbonate optical lens
- Die Cast Aluminum housing
- Available in Black or Bronze Housing
- Universal 100-277Vac / 480Vac optional
- UL & DLC Approved

ZOHO 4th Gen Series

SKU#	Model #	Housing	Watts	Lumens	ССТ	IP	Input Voltage	Certifications
151785	BLT-S-GB-150WXYZB3-BHbcdefg	Black	150W	25500Lm	5000K	IP65	100-277Vac	UL & DLC
151787	BLT-S-GB-150WXYZB3-BRbcdefg	Bronze	150W	25500Lm	5000K	IP65	100-277Vac	UL & DLC
152581	BLT-S-GB-240WXYZB3-BRbcdefg	Bronze	240W	40800Lm	10800Lm 5000K		100-277Vac	UL & DLC
151786	BLT-S-GB-300WXYZB3-BHbcdefg	Black	300W	51000Lm	5000K IP65		100-277Vac	UL & DLC
151788	BLT-S-GB-300WXYZB3-BRbcdefg	Bronze	300W	51000Lm	5000K	IP65	100-277Vac	UL & DLC
151695	BLT-S-G07-450WXYB1-BRbcdef	Bronze	450W	54000Lm	5000K	IP65	100-277Vac	UL & DLC
151592	Universal Mount	Black						
152378	Universal Mount	Bronze						
151593	Yoke Mount	Black						
152379	Yoke Mount	Bronze						

ZOHO 4th Gen Series is compatible with Black Slip Fitter Mount 151632 and Black Straight Arm Mount 151633

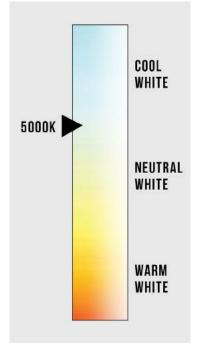
Specifications

Color temperature	5000K				
CRI	>70				
Lumen	25500Lm 40800Lm 51000Lm 56250Lm				
Lumen Efficacy	180 Lm/W 180 Lm/W 180 Lm/W 125 Lm/W				
Input Power	150W 240W 300W 450W				
Standard Viewing Angle	140X100°(Typelli) 140X100°(Typelli) 140X100°(Typelli) 150X85°(Typelli)				
Input Voltage	120-277Vac 50/60Hz 120-277Vac 50/60Hz 120-277Vac 50/60Hz 100-277Vac 50/60Hz				
PF	>0.9				
Waterproof Rating	IP65				

Bridgelux					
3030					
304Pcs 532Pcs 608Pcs 418Pcs					
Aluminum					
Optional 3 pin Screw-in photocell					
Black or Bronze					

Operating Temperature	-40°F to 113°F		
Operating Humidity	20% - 90% RH		
Storage Temperature	-40°F to 176°F		
Storage Humidity	10% - 95%		
Application	Outdoor / Indoor		
Safety Certification	UL, cUL		
Warranty Time	5 Years		

CORRELATED COLOR TEMPERATURE (CCT)



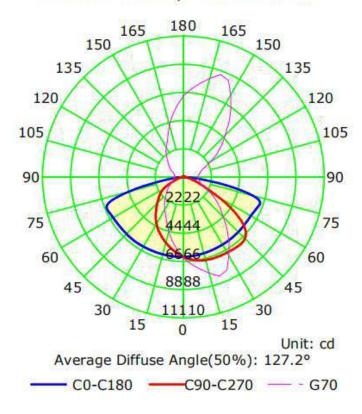
(866) 786-1117 • www.BeyondLEDTechnology.com



ZOHO 4th Gen Series

150W Distribution Diagram

Luminous Intensity Distribution Curve



Luminaire Manufacturer: Voltage: 120.2 V

Photometric Results

IES Classification: Type III

Total Rated Lamp Lumens: 25178.7 lm

Efficiency: 100% Upward Ratio: 1%

Power: 153.10 W

Central Intensity: 6295.98 cd Pos of Max. Intensity: H157.5 V70

Current: 1.276 A Power Factor: 0.998

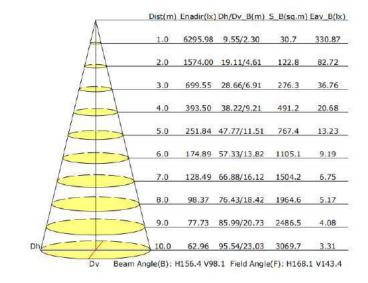
Longitudinal Classification: Medium Measurement Flux: 25178.7 lm

Downward Ratio: 99%

Luminaire Efficacy Rating (LER): 164.51

Max. Intensity: 8888.45 cd

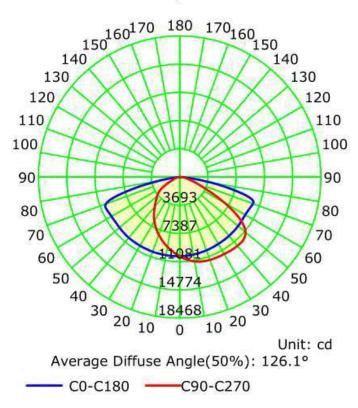
Illuminance at a Distance(Beam Angle)



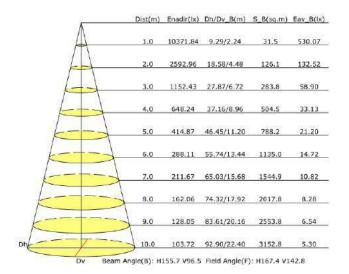
ZOHO 4th Gen Series

240W Distribution Diagram

Luminous Intensity Distribution Curve



Illuminance at a Distance

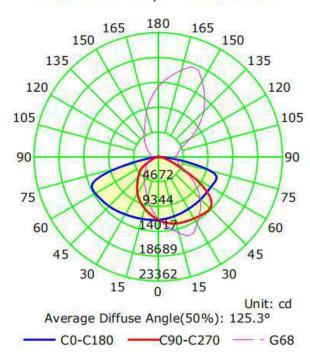




ZOHO 4th Gen Series

300W Distribution Diagram

Luminous Intensity Distribution Curve



Luminaire Property

Luminaire Manufacturer: Voltage: 120.7 V Power: 303.00 W

Photometric Results

IES Classification: Type III

Total Rated Lamp Lumens: 49132.1 lm

Efficiency: 100% Upward Ratio: 1%

Central Intensity: 11838.21 cd Pos of Max. Intensity: H157.5 V68

Current: 2.512 A Power Factor: 0.999

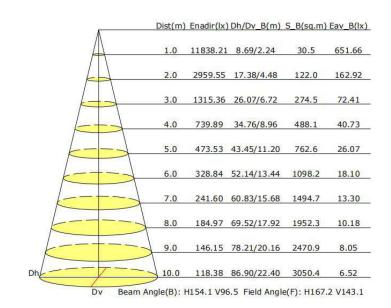
Longitudinal Classification: Medium Measurement Flux: 49132.1 lm

Downward Ratio: 99%

Luminaire Efficacy Rating (LER): 162.20

Max. Intensity: 18689.78 cd

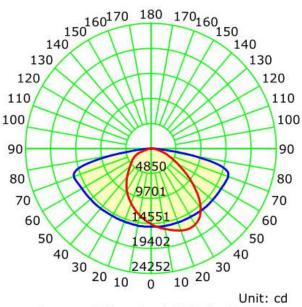
Illuminance at a Distance(Beam Angle)



ZOHO 4th Gen Series

450W Distribution Diagram

Luminous Intensity Distribution Curve



Average Diffuse Angle(50%): 124.0°

Luminaire Property

Luminaire Manufacturer: Voltage: 120.3 V Power: 448.00 W

Photometric Results

IES Classification: Type IV

Total Rated Lamp Lumens: 57631.0 lm

Efficiency: 100% Upward Ratio: 1%

Central Intensity: 15169.98 cd Pos of Max. Intensity: H15 V72

Current: 3.742 A Power Factor: 0.995

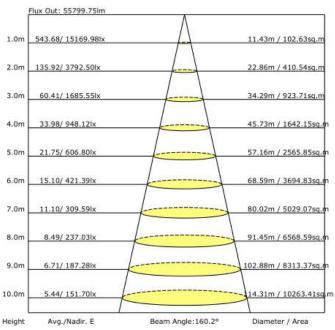
Longitudinal Classification: Medium Measurement Flux: 57631 lm

Downward Ratio: 99%

Luminaire Efficacy Rating (LER): 128.69

Max. Intensity: 19402.29 cd

The Average Illuminance Effective Figure



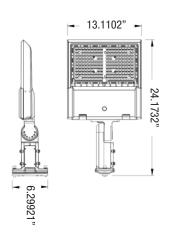


ZOHO 4th Gen Series

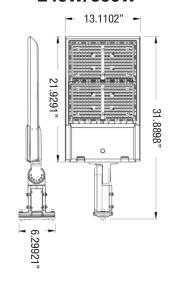
Dimensions

Universal Mount

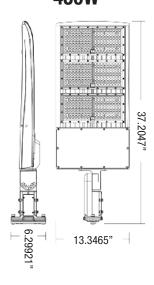
150W



240W/300W

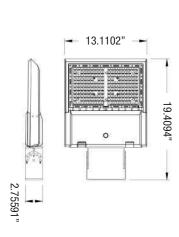


450W

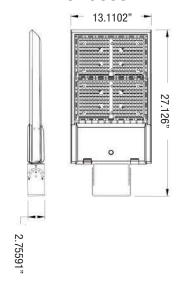


Yoke Mount

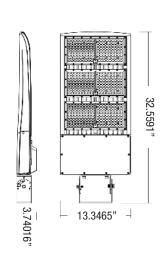
150W



240W/300W



450W

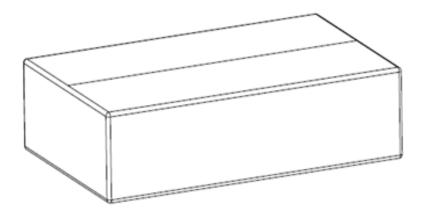


ZOHO 4th Gen Series

Packaging

Tolerance of Carton Size: ±0.590551 in, Tolerance of Weight: ±10%.

Model	Pcs/Box	Dimensions	Weight	Pallet Quantity	Pallet Weight	Pallet Dimensions
150W	1	20" X 16" X 7"	14 Lb			
240W	1	28" X 16" X 7"	21 Lb			
300W	1	28" X 16" X 7"	21 Lb			
450W	1					
Yoke Mount	1	10" X 5" X 5"	4 Lb			
Universal Mount	1	10" X 5" X 5"	6 Lb			



User Notice

- Please turn off the power before installing or changing assembly parts.
- The input voltage and lamps should be matching. Before connecting the power line, please make sure the wiring section is insulated.
- Only professionals should install and disassemble the lamps.

Trouble Shooting

- Flickering light Turn off the power and turn on again in 3 minutes. If the same phenomena occurs, then call Support.
- Not working Please check all power connections.



LED Area Light ZOHO 4th Gen Series

Application





