

POWER TRANSFORMER Chassis Mount: Single Secondary

F-314X

Electrical Specifications (@25C)

1. Maximum Power: 7.56 VA

2. Primary:

Series: 230V 50/60 Hz Parallel: 115V 50/60 Hz 3. Secondary: 6.3VCT @ 1.2 Amps

Voltage Regulation: 20 % TYP @ full load to no load
Temperature Rise: 35C TYP (45C MAX allowed)

Description:

The F-314X is part of a series which has a long history of reliable service in the field, made from a proven design and constructed with UL recognized materials.

Construction:

Wound on a single channel nylon bobbin. Materials are UL recognized, Class B $(130^{\circ}\,\text{C})$ rated.

Safety:

These products are 100% hipot tested with an insulation of 2500V between primary and secondary windings as well as between the primary / secondary windings and the core.

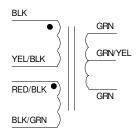
Dimensions: Units: In inches

Α	В	С	D	
1.625	2.813	1.625	2.375	

Mounting Hole Diameter: .187 in Lead length: 7.0 inches + 1 inch

Weight: 0.70 lbs

Schematic:



Primary:

Series: BLK to BLK/GRN, Jumper YEL/BLK to RED/BLK

Parallel: BLK to YEL/BLK, Jumper BLK to RED/BLK and YEL/BLK to BLK/GRN

Secondary: Green to Green

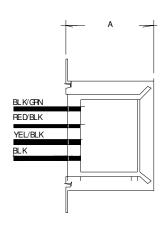
RoHS Compliance: As of manufacturing date February 2016, all standard products meet the requirements of 2015/863/EU, known as the RoHS 3 initiative.

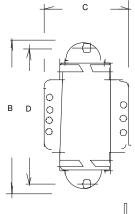
* Upon printing, this document is considered "uncontrolled". Please contact Triad Magnetics' website for the most current version.

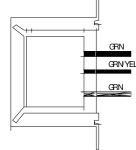
Web: www.TriadMagnetics.com Phone 951-277-0757 Fax 951-277-2757

460 Harley Knox Blvd. Perris. California 92571









Publish Date: May 21, 2019