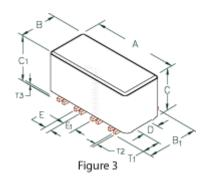


Figure 2



Drawing Figure #

Figure
Number
2

## **Electrical Characteristics**

NET Z @ 100 MHz	DCR Max	Rated Current mA
80	0.02	5000

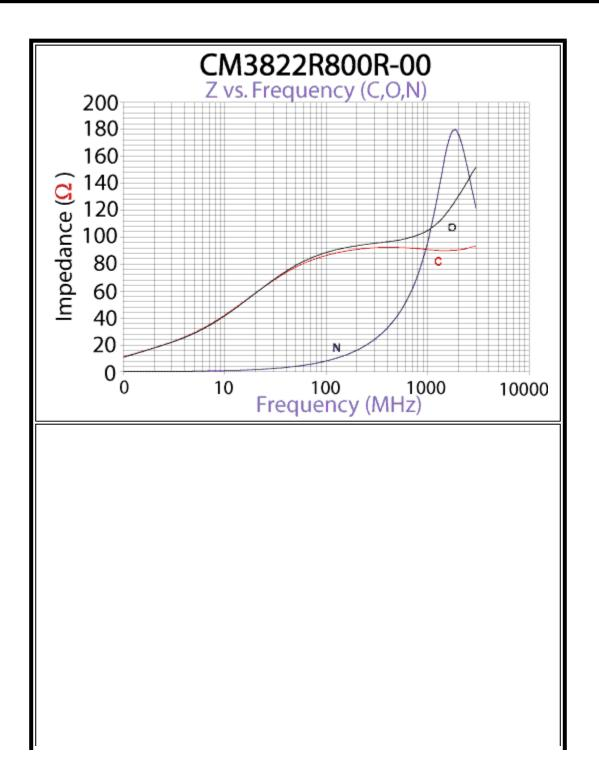
**Physical Dimensions** 

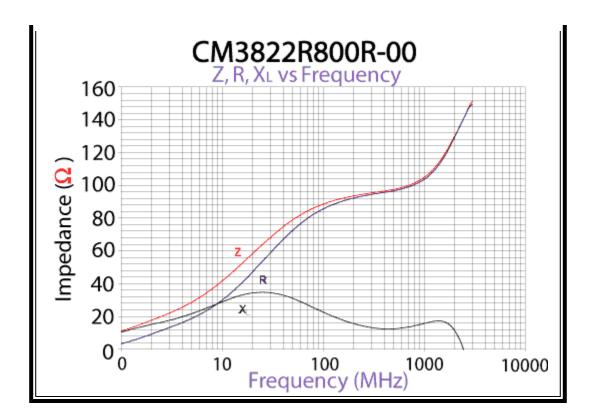
http://www.steward.com/web part no.asp?line=EMC / EMI Board Level and Cable Core ... 2/19/2004

A	В	B1	С	C1	D	E	E1	A	В	B1	С	C1	D	E	E1
mm	in														
9.78	5.72	6.73	4.32	5.00	2.41	0.89	1.91	0.385	0.225	0.265	0.170	0.197	0.095	0.035	0.075

## Wire Dimensions

T1 mm	T2 mm	T3 mm	T1 in	T2 in	T3 in
1.91	0.38	0.38	0.075	0.015	0.015





Specifications, which provide more details for the correct use of the described products, are available upon request. All specifications are subject to change without notice. For more information on any of the products listed above, please contact Steward customer service department at (800) 634-2673.

americas@steward.com

mexico@steward.com

europe@steward.com

asia@stew

Copyright© 2004 Steward, Inc.

Last Updated: 2/19/2004