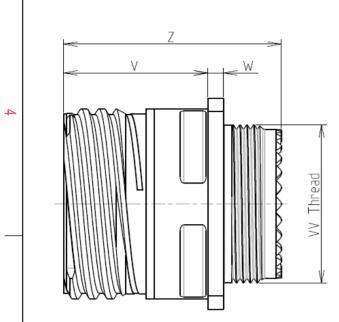
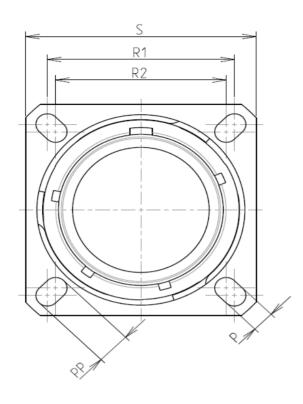
<b>—</b>	۵	нт – – – – – – – – – – – – – – – – – – –	m	<b>O</b>







LAYOUT SHOWN AS

Keying Shown as example

## CHARACTERISTICS

ယ

 $\sim$ 

-Mass

BASIC SERIES:

SHELL SIZE : 11

PLATING : S = Nickel

Н

SHELL TYPE : Square Flange Receptacle

CONTACT TYPE : Standard Crimp Contact

-Standard : Based on MIL-DTL-38999 Series III

-Shell Material	: Stainless Steel			
-Shell Plating	: Nickel			
-Insulator	: Thermoplastic			
-Contacts	: Copper Alloy			
-Seals & Grommet	: Silicon Elastomer			
-Contact Plating	: Gold over copper Alloy 0.8µm minimum			
-Durability	: 500 Mating cycles			
-Delivered with Souriau contacts and Accessories				
-Temperature Range	-65°C to +200°C			
-Salt Spray	: 500 hours			

: 32.01 g ± 10%

8D 0

G

11

S

98

В

F

В

Connector dimension			
Dim	Nominal		
Р	3.25±0.2		
PP	4.93±0.2		
R1	20.62		
R2	18.26		
S	26.2±0.3		
V	20.83+0/-1.25		
W	2.1/2.5		
Z	31.5 Max		
VV THREAD	M15x1-6g		


**ORIENTATION : B** 

CONTACT LAYOUT : 11-98

CONTACT TYPE : SOCKET(500 Matings)

Е

SOURIAU shall not be liable for a due to a use of the Products the Specifications issued by either (professional recommend



	Φ		A		_
					4
S EXA	AMPLE				3
s which er of t indation untry R	non-conformit ch does not co che Parties or b on, technical no Jurisd	mply with by a third part			2
				]	-
		CUSTOMER	RDRAWING	MOD N°	
Steel Receptacle 8D series					
ar	NPRDS / PROJECT <b>859</b>				
			ument is the pro	perty of	1
J.COM it must not be reproduced or communicated without permission					
	DRG N°			SHEET	
.59	8BB-C	I		1/2	J
	В		А		

-	I	۵	וד	m	D	0	
		Contact Layout				Panel Cu	utout
4	-×(	$ \begin{array}{c} & & & \\ & & & & \\ & & & \\ & & & & \\ & & & & \\ & & & & \\ & & & & \\ & & & & \\ & & & & \\ & & & & \\ & & & & \\ & & & & \\ & & & & \\ & & & & \\ & & & & \\ & & & & \\ & & & & \\ & & & & \\ & & & & \\ & & & & \\ & $			Į.	SQUARE FLANGE RECEPTACLE (TYPE 0) REAR MOUNTING	
	Cont positi A B C D E F Shell Arrangement Numb	+.000 (0.00)     +.130 (3.30)       +.130 (3.30)     +.000 (0.00)       +.065 (1.65)    113 (2.87)      065 (1.65)    113 (2.87)      130 (3.30)     +.000 (0.00)       +.000 (0.00)     +.000 (0.00)	1		₩ ₩ ₩		¥0
	Shell Arrangement Number Size   11 -98 6	acts contacts rating location				Dim ØA	
ယ						ØAA R1 ØT	
	I						
						SOURIAU shall not be liable for due to a use of the Products the Specifications issued by eithe (professional recommen	s whi er of
N							untry FR
					A 07-10-202	PN: 8D01	1S
_					ISS DATE Designed By:	Latest modification - by Date:	
					TITLE	Stainless	Ste
<u> </u>					SCALE	General linea Tolerances: ±	
					SOURIAU	J WWW.SOURIAU	J.C(
					FORMAT A3	SOURIA 8D011	
L	Н	G	F	E	D	С	

