BATTERY CONNECTORS

Right Angle 2.5mm Pitch 9155-500.





KYOCERA AVX extends the battery connector range with the addition of a low profile 2.5mm pitch right angle connector. This connector is offered in 2 to 5 positions and is rated at 3 amps. The connector's design is small and compact to minimize its profile yet functionally stable having a contact point at 2.20mm above the PCB.

The unique design of this stamped contact allows for a maximum insulator height of 4.0mm which makes it size compatible with more expensive pogo pin style battery connectors.

The complete family of battery connectors from KYOCERA AVX offer all of the same advantages; Beryllium Copper base material for enhanced contact performance, a full 3 amp current rating, selective gold plating for 5000 mating cycles and high temperature plastic for RoHS soldering.

APPLICATIONS

- · Mobile Phones
- · Digital Music Players
- · Any Handheld Devices

FEATURES AND BENEFITS

- · Reliable stamped contact with coined nose
- Full 1.5mm nose deflection for large operating range
- · Two anchor tabs for mechanical stability
- · 5000 cycle durability rating
- · Minimized X, Y and Z package dimensions

ELECTRICAL

Current Rating: 3 Amp / Contact

Voltage Rating: 125 VAC


ENVIRONMENTAL

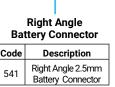
· Operating Temperature: -40°C to +125°C

MECHANICAL

- Insulator Material: Glass-Filled Nylon 46; UL94 HB
- Contact Material: Beryllium Copper
- · Plating: Gold over Nickel
- Durability: 5000 Cycles

HOW TO ORDER





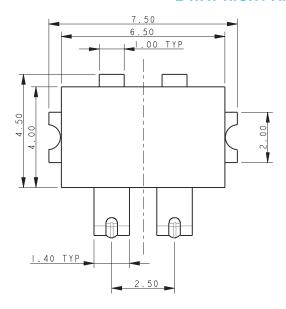
541

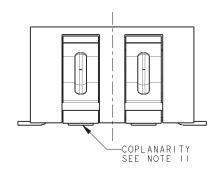


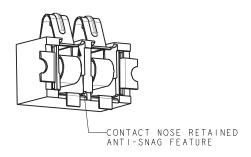




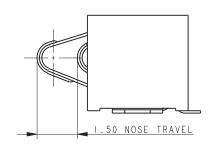
2 WAY RIGHT ANGLE BATTERY CONNECTOR



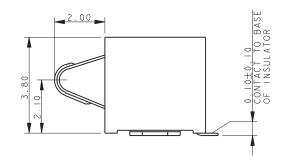




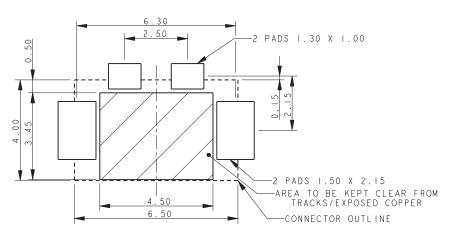
DEFLECTIVE CONNECTOR



UNDEFLECTED CONTACT



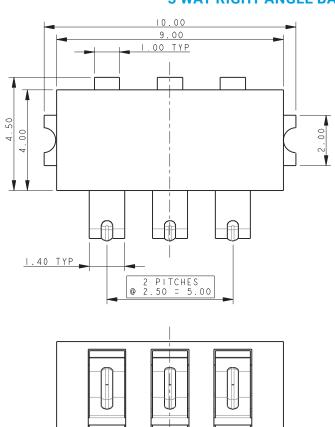
SUGGESTED PCB LAYOUT

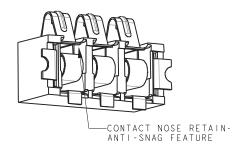


- 1. GENERAL TOLERANCE ±0.20 UNLESS OTHER-WISE STATED.
- FOR FULL PRODUCT SPECIFICATION REFER TO ELCO SPEC 201-01-114.
- 3. FOR MATING PAD DETAILS REFER TO PAGE 36.
- 4. PACKING DETAILS ON PAGE 35.
- 5. INSULATOR MATERIAL: 30% GLASS FILLED NYLON 46, UL94 V-O. COLOR BLACK.
- CONTACT MATERIAL: BERYLLIUM COPPER.
- CONTACT PLATING: SELECTIVE GOLD OVER NICKEL, PURE TIN ON TAILS.
- BRACKET MATERIAL: PHOSPHOR BRONZE.
- BRACKET PLATING: PURE TIN OVER NICKEL.
- 10. NOMINAL CONTACT FORCE 140 GRAMS AT 1.50 DEFLECTION.
- 11. CONPLANARITY OF ALL CONTACT TAILS AND PADS 0.10MM MAXIMUM.

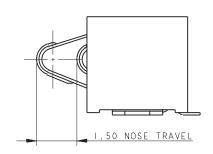


3 WAY RIGHT ANGLE BATTERY CONNECTOR

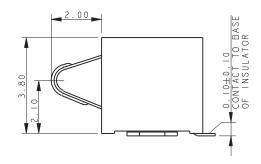




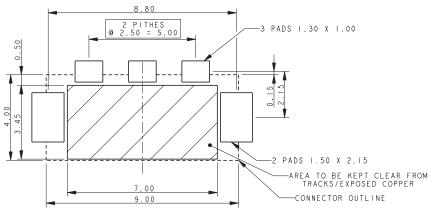
DEFLECTIVE CONNECTOR



UNDEFLECTED CONTACT



SUGGESTED PCB LAYOUT

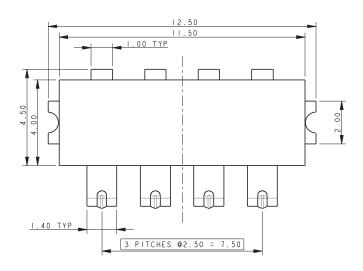


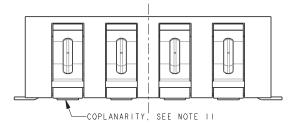
-COPLANARITY, SEE NOTE II

- 1. GENERAL TOLERANCE ±0.20 UNLESS OTHER-WISE STATED.
- FOR FULL PRODUCT SPECIFICATION REFER TO ELCO SPEC 201-01-114.
- 3. FOR MATING PAD DETAILS REFER TO PAGE 36.
- 4. PACKING DETAILS ON PAGE 35.
- 5. INSULATOR MATERIAL: 30% GLASS FILLED NYLON 46, UL94 V-O. COLOR BLACK.
- CONTACT MATERIAL: BERYLLIUM COPPER.
- CONTACT PLATING: SELECTIVE GOLD OVER NICKEL, PURE TIN ON TAILS.
- BRACKET MATERIAL: PHOSPHOR BRONZE.
- BRACKET PLATING: PURE TIN OVER NICKEL.
- 10. NOMINAL CONTACT FORCE 140 GRAMS AT 1.50 DEFLECTION.
- 11. CONPLANARITY OF ALL CONTACT TAILS AND PADS 0.10MM MAXIMUM.



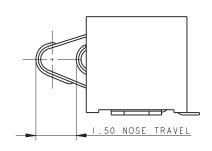
4 WAY RIGHT ANGLE BATTERY CONNECTOR



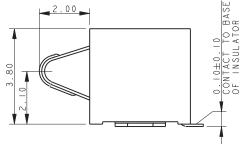


-CONTACT NOSE RETAINED ANTI-SNAG FEATURE

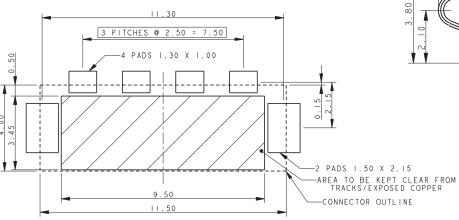
DEFLECTIVE CONNECTOR



UNDEFLECTED CONTACT



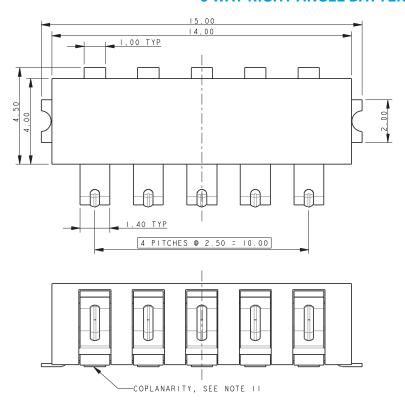
SUGGESTED PCB LAYOUT

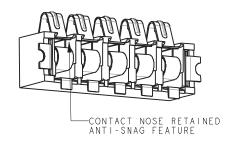


- 1. GENERAL TOLERANCE ±0.20 UNLESS OTHERWISE STATED.
- 2. FOR FULL PRODUCT SPECIFICATION REFER TO ELCO SPEC 201-01-114.
- 3. FOR MATING PAD DETAILS REFER TO PAGE 36.
- 4. PACKING DETAILS ON PAGE 35.
- 5. INSULATOR MATERIAL: 30% GLASS FILLED NYLON 46, UL94 V-O. COLOR BLACK.
- 6. CONTACT MATERIAL: BERYLLIUM COPPER.
- CONTACT PLATING: SELECTIVE GOLD OVER NICKEL, PURE TIN ON TAILS. 7.
- BRACKET MATERIAL: PHOSPHOR BRONZE.
- 9. BRACKET PLATING: PURE TIN OVER NICKEL.
- 10. NOMINAL CONTACT FORCE 140 GRAMS AT 1.50 DEFLECTION.
- 11. CONPLANARITY OF ALL CONTACT TAILS AND PADS 0.10MM MAXIMUM.

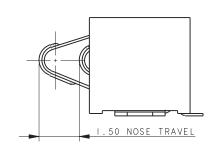


5 WAY RIGHT ANGLE BATTERY CONNECTOR

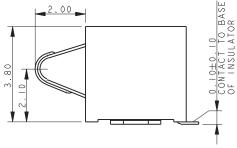




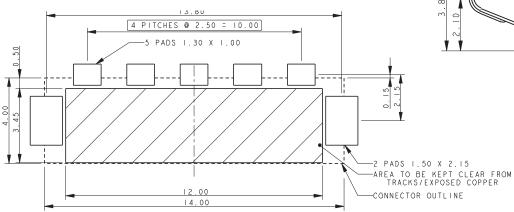
DEFLECTIVE CONNECTOR



UNDEFLECTED CONTACT



SUGGESTED PCB LAYOUT



NOTES:

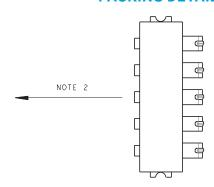
- 1. GENERAL TOLERANCE ±0.20 UNLESS OTHERWISE STATED.
- FOR FULL PRODUCT SPECIFICATION REFER TO ELCO SPEC 201-01-114.
- FOR MATING PAD DETAILS REFER TO PAGE 36.
- 4. PACKING DETAILS ON PAGE 35.
- 5. INSULATOR MATERIAL: 30% GLASS FILLED NYLON 46, UL94 V-O. COLOR BLACK.
- 6. CONTACT MATERIAL: BERYLLIUM COPPER.
- 7. CONTACT PLATING: SELECTIVE GOLD OVER NICKEL, PURE TIN ON TAILS.
- 8. BRACKET MATERIAL: PHOSPHOR BRONZE.
- BRACKET PLATING: PURE TIN OVER NICKEL.
- 10. NOMINAL CONTACT FORCE 140 GRAMS AT 1.50 DEFLECTION.
- 11. CONPLANARITY OF ALL CONTACT TAILS AND PADS 0.10MM MAXIMUM.



KYDCER3 | The Important Information/Disclaimer is incorporated in the catalog where these specifications came from or available online at www.avx.com/disclaimer/ by reference and should be reviewed in full before placing any order.



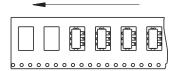
PACKING DETAILS





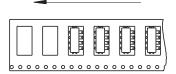
2 WAY

REEL QTY	1000
TAPE WIDTH	25MM
POCKET PITCH	12MM



3 WAY

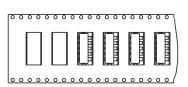
REEL QTY	1000
TAPE WIDTH	25MM
POCKET PITCH	12MM



4 WAY

REEL QTY	1000
TAPE WIDTH	25MM
POCKET PITCH	12MM





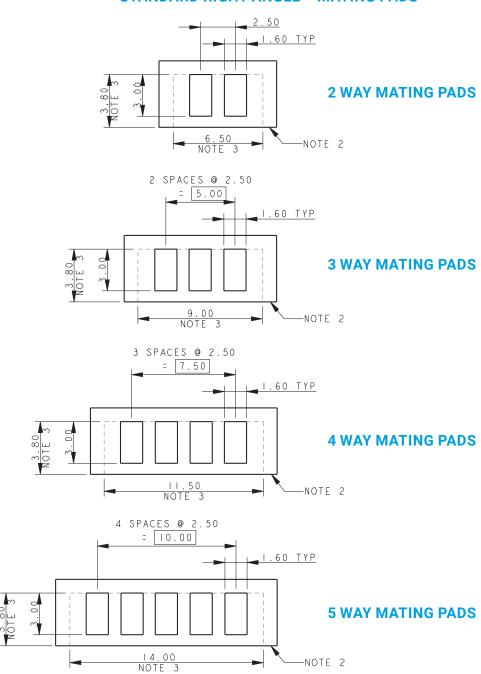
5 WAY

REEL QTY	1000
TAPE WIDTH	25MM
POCKET PITCH	12MM

- 1. PARTS TO BE PACKED ON 330MM REELS.
- 2. COMPONENT ORIENTATION AS SHOWN.



STANDARD RIGHT ANGLE - MATING PADS



- 1. SUGGESTED MATING PADS FOR RIGHT ANGLE BATTERY CONNECTORS.
- 2. TOP SURFACE OF HORIZONTAL PCB/BASE OF CONNECTOR.
- 3. OUTLINE OF CONNECTOR.
- 4. PREFERED PLATING ON PADS GOLD OVER NICKEL.