

Enabling an Intelligent Planet

E9171 4GB

GFX-AE9171F16-5N

MPN: 1A1-E000467ADP

2 x SL-DVI-I + Mini DP



2018

CONTENTS

1.	Specification				
2.	Functional Overview				
	2.1.	2.1. Memory Interface			
	2.2.	Acceleration Features	4		
	2.3.	Display System	5		
	2.4.	DVI/HDMI Features	6		
	2.5.	DisplayPort (DP) Features	6		
	2.6.	Integrated HD-Audio Controller (Azalia) and Codec	7		
	2.7.	Bus Support Features	8		
3.	PIN A	Assignment and Description	9		
4.	Board	d Configuration	11		
	4.1	Board Dimension	11		
	4.2	Display Interface	11		
5.	Thermal Mechanism				
	5.1	Fan Thermal Module	12		

1. Specification

Model Name	GFX-AE9171F16-5N
Crowbies Fueins	
Graphics Engine	AMD Embedded Radeon E9171
Process Node	Fin FET 14 nm
Engine Clock (max)	Up to 1124 MHz
Graphics Memory	128-bit, 4 GB GDDR5
Memory Clock (max)	1500 MHz / 6.0 Gbps
Bus Interface	PCI Express® 3.0 (x8)
bus interface	PCI Express x16 Length
Shader Processing Units 512 Shaders	
Floating Point Performance	1.15 TFLOPs
DirectX® Capability	DirectX [®] 12
Shader Model	Shader Model 5.0
OpenGL™	OpenGL™ 4.5
OpenCL™	OpenCL™ 2.0
VULKAN™	VULKAN™ Support
Unified Video Decoder (UVD)	UVD 6.3 decode
BIOS Mode	UEFI
Display Interface	2 x SL-DVI-I + Mini DP
	DisplayPort: 3840x2160
Maximum Resolution	DVI: 1920x1200
	VGA: 1920x1200 (by DVI to VGA adapter)
Power Consumption	40 W
Operating Temperature	0°C ~ 50°C
Dimension	145 x 111 mm

2. Functional Overview

2.1. Memory Interface

AMD Embedded Radeon E9171 has four (128-bit) DRAM sequencers. Each DRAM channel is 32-bit wide. Four 256 Mb \times 32 GDDR5 memory chips are embedded on the ASIC for a total of 4 GB memory.

2.2. Acceleration Features

- Support for DirectX® 12 (Feature Level 12_0) features, including the full-speed 32-bit floating point per component operation:
- Shader Model 5.0 geometry and pixel support in a unified shader architecture.
- Support for OpenGL 4.5.
- Support for OpenCL™ 2.0
- Support for Mantle
- Support for AMD LiquidVR™
- Anti-aliasing filtering:
 - 2×/4×/8× MSAA (multi-sample anti-aliasing) modes are supported.
 - A multi-sample algorithm with gamma correction, programmable sample patterns, and centroid sampling.
 - Custom filter anti-aliasing with up to 12-samples per pixel.
 - An adaptive anti-aliasing mode.
 - Lossless color compression (up to 16:1).
- Anisotropic filtering:
 - Continuous anisotropic with 1× through 16× taps.
 - Up to 128-tap texture filtering.
 - Anisotropic biasing to allow trading quality for performance.
 - Improved anisotropic filtering with unified non-power of two-tap distribution and higher precision filter computations.
 - Advanced texture compression (3Dc+™).
 - High quality 4:1 compression for normal and luminance maps.
 - Angle-invariant algorithm for improved quality.
 - Single- or two-channel data format compatibility.
- 3D resources virtualized to a 40-bit virtual addressing space, for support of large numbers of render targets and textures.
- Up to 16k × 16k textures, including 128-bit/pixel texture are supported.

- Fully associative texture, color, and z-cache design.
- Hierarchical z- and stencil-buffers with early z-test.
- Lossless z-buffer compression for both z and stencil.
- Fast z-buffer clear.
- Fast color-buffer clear.
- Z-cache optimized for real-time shadow rendering.
- Z- and color-compression resources virtualized to a 32-bit addressing space, for support of multiple render targets and textures simultaneously.

2.3. Display System

The display system supports accelerated display modes on multiple independent display controllers.

The full features of the display system are outlined in the following sections.

- Up to five independent display controllers that support up to true 36-bpp (bits per pixel) throughout the display pipe.
- Support for each display output type up to the following display timings:
 - DisplayPort 1.4
 - ◆ Up to two 5120 × 2880 pixel resolution display @ 60 Hz refresh rates with dual-cable configuration or
 - One 5120 × 2880 pixel resolution display @ 60 Hz refresh rates with single-cable configuration, or
 - lack Up to five 3840 imes 2160 @ 60 Hz or 4096 imes 2160 @ 60 Hz displays.
 - HDMITM 2.0b (6 Gbit/s) up to four 3840 \times 2160 @ 60 Hz or four 4096 \times 2160 @ 60 Hz outputs
 - \blacksquare Dual-link DVI up to two 2560 imes 1600 @ 60 Hz or 1920 imes 1200 @ 60 Hz
 - Single-link DVI up to five 1920 \times 1200 @ 60 Hz
- Support for up to five independent display timings on DisplayPort, HDMI, or DVI interfaces
- Advanced video capabilities, including high-fidelity gamma, color correction, and scaling for High Dynamic Range (HDR) or Standard Dynamic Range (SDR)
- HDR 10 with HDMI 2.0b and DP 1.4 protocol support
- HDCP supported independently and simultaneously on all HDMI, DVI, and DisplayPort outputs

Note: HDCP is available only to licensed HDCP licensees and can only be enabled when connected to an HDCP-capable receiver

- Supports HDCP version 1.4/2.2 protection for the HDMI interface
- Supports HDCP version 1.1/2.2 protection for the DisplayPort interface

- Supports HDCP version 1.4 protection for the DVI interface
- Support for Stereo 3D displays through HDMI, DisplayPort, and DVI. Includes frame-sequential and frame-packed full Stereo 3D modes. Also 2D frame- compatible modes including side-by-side, top-and-bottom, line interleaved, and pixel interleaved
- Line or pixel interleave Stereo 3D mixing supported without the use of graphics shaders by
 using two display pipes for left and right and blending together immediately before the
 display output; this improves the Stereo 3D performance.

2.4. DVI/HDMI Features

- Supports industry-standard CEA-861-E video modes including 480p, 720p,1080i, and 1080p, and 2160p.
- Supports AMD FreeSyncTM technology on HDMI using AMD's vendor specific extension:
 - Fully HDMI compliant
 - Requires at least one display that is capabale of AMD HDMI FreeSync™technology
- Maximum pixel rates for 24-bpp outputs are:
 - DVI—165 MP/s (megapixels per second) for single-link DVI
 - DVI—330 MP/s for dual-link DVI
 - HDMI—594 MP/s

2.5. DisplayPort (DP) Features

- Supports all the mandatory features of the DisplayPort Standard Version 1.4 and the following optional features on all links:
 - HBR3 (8.1 Gbps) support
 - HDR protocol support
 - ACM packet-type support
 - ISRC packet-type support
- DisplayPort Multi-streaming Transport (MST) allowing up to four display pipelines to drive a single DisplayPort interface (provided the DisplayPort link bandwidth is not exceeded)
- Supports AMD FreeSyncTM technology, which dynamically synchronizes the refresh rate of a display with the frame rate of the GPU:
 - Based on DisplayPort[™] Adaptive-Sync technology
 - Requires at least one display that is capable of DisplayPort Adaptive-Sync technology

- Each DisplayPort link can support three options for the number of lanes and three options for link-data rate as follows:
 - Four, two, or one lane(s)
 - 8.1-, 5.4-,2.7-, or 1.62-Gbps link-data rate per lane
- Supports all video modes supported by the display controller that do not oversubscribe the link bandwidth
- The following table shows the maximum pixel rates for four, two, or one lane(s) at 8.1-Gbps link rate.

	18 bpp	24 bpp	30 bpp	36 bpp
One Lane	360 MP/s	270 MP/s	216 MP/s	180 MP/s
Two Lanes	720 MP/s	540 MP/s	432 MP/s	360 MP/s
Four Lanes	1080 MP/s	1080 MP/s	864 MP/s	720 MP/s

2.6. Integrated HD-Audio Controller (Azalia) and Codec

- Each HDMI, DisplayPort output supports HD audio stream independently, up to a maximum of five output streams
- Maximum output bandwidth of 73.728 Mbit/s.
- Low power ECN support.
- Hardware silent stream for power optimization during no audio periods
- Function level reset.
- Compatible Microsoft® UAA driver support for basic audio.
- For advanced functionality (as follows), an AMD or a third party driver is required.
- LPCM:
 - Speaker formats: 2.0, 2.1, 3.0, 4.0, 5.1, 6.1, and 7.1
 - Sample rates: 32, 44.1, 48, 88.2, 96, 176.4, and 192 kHz
 - Bits per sample: 16, 20, and 24
- Non-HBR Compressed audio pass-through up to 6.144 Mbps:
 - Supports AC-3, MPEG1, MP3 (MPEG1 layer 3), MPEG2, AAC, DTS, ATRAC, Dolby Digital+, WMA Pro, and DTS-HD.
- HBR compressed audio pass-through up to 24.576 Mbps:
 - Supports DTS-HD Master Audio and Dolby True HD.
- Plug-and-Play:
 - Sink audio format capabilities declaration.

- Sink information.
- AV association.
- Lip sync information.
- HDCP content protection
- DisplayPort supports Global TimeCode using the regular AUX channel—GTC master mode only

2.7. Bus Support Features

- Compliant with the PCI Express® Base Specification Revision 3.0, up to 8.0 GT/s.
- Supports ×1, ×2, ×4, ×8 lane widths.
- Supports 2.5 GT/s, 5.0 GT/s, and 8.0 GT/s link-data rates.
- Supports ×8 lane reversal where the receivers on lanes 0 to 7 on the graphics endpoint are mapped to the transmitters on lanes 7 down to 0 on the root complex.
- Supports ×8 lane reversal where the transmitters on lanes 0 to 7 on the graphics endpoint
 are mapped to the receivers on lanes 7 down to 0 on the root complex (requires
 corresponding support on the root complex).
- Supports full-swing and low-swing transmitter output levels.


3. PIN Assignment and Description

Pin	Side B Connector		Side A Connector		
#	Name	Description	Name	Description	
1	+12v	+12 volt power	PRSNT#1	Hot plug presence detect	
2	+12v	+12 volt power	+12v	+12 volt power	
3	RSVD	Reserved	+12v	+12 volt power	
4	GND	Ground	GND	Ground	
5	SMCLK	SMBus clock	JTAG2	TCK	
6	SMDAT	SMBus data	JTAG3	TDI	
7	GND	Ground	JTAG4	TDO	
8	+3.3v	+3.3 volt power	JTAG5	TMS	
9	JTAG1	+TRST#	+3.3v	+3.3 volt power	
10	3.3Vaux	3.3v volt power	+3.3v	+3.3 volt power	
11	WAKE#	Link Reactivation	PWRGD	Power Good	
Mechanical Key					
12	RSVD	Reserved	GND	Ground	
13	GND	Ground	REFCLK+	Reference Clock	
14	HSOp(0)	Transmitter Lane 0,	REFCLK-	Differential pair	
15	HSOn(0)	Differential pair	GND	Ground	
16	GND	Ground	HSIp(0)	Receiver Lane 0,	
17	PRSNT#2	Hotplug detect	HSIn(0)	Differential pair	
18	GND	Ground	GND	Ground	
19	HSOp(1)	Transmitter Lane 1,	RSVD	Reserved	
20	HSOn(1)	Differential pair	GND	Ground	
21	GND	Ground	HSIp(1)	Receiver Lane 1,	
22	GND	Ground	HSIn(1)	Differential pair	
23	HSOp(2)	Transmitter Lane 2,	GND	Ground	

Pin	Side B Connector Side A Connector			Side A Connector	
#	Name	Description	Name	Description	
24	HSOn(2)	Differential pair	GND	Ground	
25	GND	Ground	HSIp(2)	Receiver Lane 2,	
26	GND	Ground	HSIn(2)	Differential pair	
27	HSOp(3)	Transmitter Lane 3,	GND	Ground	
28	HSOn(3)	Differential pair	GND	Ground	
29	GND	Ground	HSIp(3)	Receiver Lane 3,	
30	RSVD	Reserved	HSIn(3)	Differential pair	
31	PRSNT#2	Hot plug detect	GND	Ground	
32	GND	Ground	RSVD	Reserved	
33	HSOp(4)	Transmitter Lane 4,	RSVD	Reserved	
34	HSOn(4)	Differential pair	GND	Ground	
35	GND	Ground	HSIp(4)	Receiver Lane 4,	
36	GND	Ground	HSIn(4)	Differential pair	
37	HSOp(5)	Transmitter Lane 5,	GND	Ground	
38	HSOn(5)	Differential pair	GND	Ground	
39	GND	Ground	HSIp(5)	Receiver Lane 5,	
40	GND	Ground	HSIn(5)	Differential pair	
41	HSOp(6)	Transmitter Lane 6,	GND	Ground	
42	HSOn(6)	Differential pair	GND	Ground	
43	GND	Ground	HSIp(6)	Receiver Lane 6,	
44	GND	Ground	HSIn(6)	Differential pair	
45	HSOp(7)	Transmitter Lane 7,	GND	Ground	
46	HSOn(7)	Differential pair	GND	Ground	
47	GND	Ground	HSIp(7)	Receiver Lane 7,	
48	PRSNT#2	Hot plug detect	HSIn(7)	Differential pair	
49	GND	Ground	GND	Ground	

4. **Board Configuration**

4.1 Board Dimension



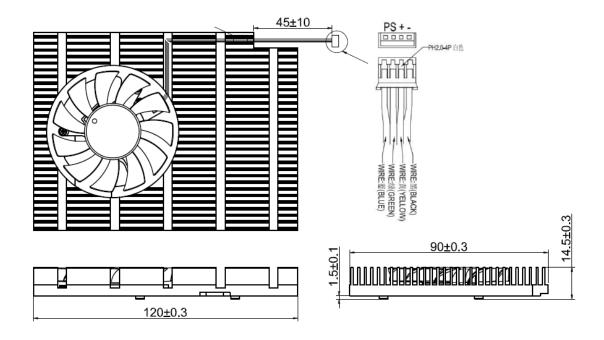
4.2 Display Interface

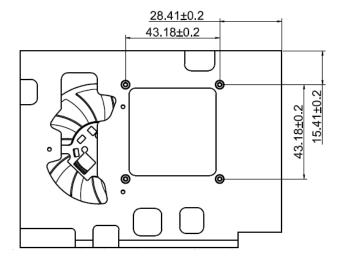


5. Thermal Mechanism

5.1 Fan Thermal Module

(Unit: mm)





Change log list

Rev.	Data	History
1.0	2018/08/21	ER16BFC-BK3U datasheet