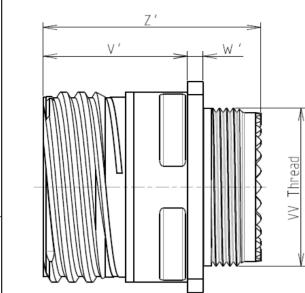
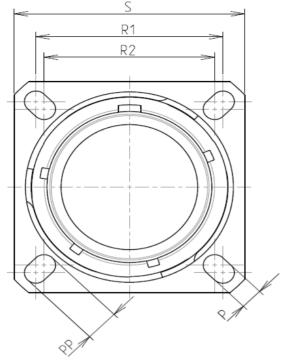

Ŧ	Ω	I II I	m	C







CHARACTERISTICS

4

ω

 \sim

_

Connector dimension				
Dim	Nominal			
Р	3.25±0.2			
РР	4.93±0.2			
R1	20.62			
R2	18.26			
S	26.2±0.3			
V'	19.5+1.4/-0			
W'	2.1/3.65			
Ζ'	32 Max			
VV THREAD	M15x1-6g			

т	۵	П	т			0	σ	A		
	N Thread	<	S R1 R2 R1 R1 R1 R1 R1 R1 R1 R1 R1 R1 R1 R1 R1				WWN AS EXAMPLE			4
CHARACTERISTICS -Standard : Based on MIL-DTL-38	1999 Series III	Keying Showr	Connector dimensio	n ninal						
-Shell Material : Compo -Shell Plating : Nickel -Insulator : Therm -Contacts : Coppe	osite oplastic		P 3.25 PP 4.93 R1 20 R2 18 S 26.2	5±0.2 3±0.2 0.62 0.26 2±0.3 1.4/-0		due to a use of the Pro the Specifications issued by	ble for any non-conformity oducts which does not com v either of the Parties or by mmendation, technical not	ply with a third party		
-Contact Plating : Gold o -Durability : 500 M	Elastomer over copper Alloy 0.8µm minimum ating cycles		W' 2.1/ Z' 32	/3.65 Max x1-6g	Country Jurisdiction & Control List FR Not Listed PN: 8D011M35JE				2	
-Delivered with Souriau contacts -Temperature Range <u>-</u> -65°C -Salt Spray : 2000 h	to +200°C				A 07-10-201	6 First Release				-
					ISS DATE Designed By:	Latest modification - by Date:		CUSTOMER DRAWING	MOD N°	
					TITLE	Con	nposite Receptacle	8D series		
BASIC SERIES: SHELL TYPE : Square Flange Rec	8D 0 - 11 M	35 J E			SCALE NA		al linear ances: t	NPRDS / PROJECT 859		1
CONTACT TYPE : Standard Crimp Contact ORIENT. SHELL SIZE : 11 CONTACT TYPE : SOCKET (1500)			ORIENTATION : E CKET (1500 Matings)	- SOURIAU WWW.SOURIAU.COW it must not be reproduced or			ced or			
PLATING : M = Nickel			CON	TACT LAYOUT : 11-35	format A3		RIAU DRG N° D11M35JE-C		SHEET 1/2	
H	G	F	E		D	С	В	A		-

ſ		۵	н г	m	D	0	
		Contact Layout				1	Panel Cutout
4	×	$\begin{array}{c} & & & & \\ & & & & \\ & & & & \\ & & & \\ & & & & \\ & & & & \\ & & & & \\ & & & & \\ & & & & \\ & & & & \\ & & & & \\ & & & & \\ & & & & \\ & & & & \\ & & & & \\ & & & & \\ & & & & \\ & & & & \\ & & & & \\ & & & & \\ & & & & \\$			1	SOUARE FLANGE RECEPTACLE (TYPE 0)	11
	2 +.085 (2.16) 3 +.138 (3.51) 4 +.138 (3.51) 5 +.085 (2.16) 6 +.000 (0.00) 7085 (2.10)	Y-axis (mm) Contact position ID X-axis (mm) Y-axis (mm) +.146 (3.71) 8 138 (3.51) 045 (1.14) +.118 (3.00) 9 138 (3.51) 045 (1.14) +.045 (1.14) 10 085 (2.16) +.118 (3.00, 045 (1.14) 11 +.000 (0.00) +.056 (1.04) 045 (1.14) 11 +.000 (1.00) +.056 (1.04) 118 (3.00) 12 +.049 (1.24) 035 (0.89) 118 (3.00)					5
	Shell Arrangement Nu size no. o	Applicable to MIL-DTL-38999 only) imber of Size Service Contact Supersedes ontacts contacts rating location 13 22D M All MS27526-35				\ØA_ Dim	
ω						Dim ØA ØAA R1 ØT	
	1						
						SOURIAU shall not be li due to a use of the P the Specifications issued (professional rec	Products which by either of t
N							Country FR
						PN: 8	D011N
					A 07-10-20 ISS DATE Designed By:	16 First Release Latest modification - by Date:	
					TITLE		mposite
_					SCALE NA		eral linear lerances: ±
					SOURIA	U WWW.SOU	RIAU.CO
					FORMAT A3		URIAU 0011M
l	Н	G	F	E	D	C	

