## **SIEMENS**

## **Data sheet**



Indicator lights, compact, 22 mm, round, plastic, blue, lens, smooth, with holder, Operating voltage 230 V AC, screw terminal

product brand name	SIRIUS ACT
product designation	Indicator lights
design of the product	Compact unit
product type designation	3SU1
product line	Plastic, black, 22 mm
manufacturer's article number of the supplied holder	3SU1500-0AA10-0AA0
Enclosure	
shape of the enclosure front	round
Actuator	
product extension optional light source	No
color	
of the actuating element	blue
material of the actuating element	plastic
shape of the actuating element	round
outer diameter of the actuating element	29.5 mm
Front ring	
product component front ring	No
Holder	
material of the holder	Plastic
General technical data	
product component light source	Yes
product component light source insulation voltage rated value	Yes 320 V
	1.7
insulation voltage rated value	320 V
insulation voltage rated value  degree of pollution  surge voltage resistance rated value  consumed current maximum	320 V 3
insulation voltage rated value  degree of pollution  surge voltage resistance rated value	320 V 3 4 kV
insulation voltage rated value  degree of pollution  surge voltage resistance rated value  consumed current maximum	320 V 3 4 kV 20 mA
insulation voltage rated value  degree of pollution  surge voltage resistance rated value  consumed current maximum  protection class IP	320 V 3 4 kV 20 mA IP66, IP67, IP69(IP69K)
insulation voltage rated value  degree of pollution  surge voltage resistance rated value  consumed current maximum  protection class IP  of the terminal  degree of protection NEMA rating  shock resistance	320 V 3 4 kV 20 mA IP66, IP67, IP69(IP69K) IP20, clamping screw tightened 1, 2, 3, 3R, 4, 4X, 12, 13
insulation voltage rated value  degree of pollution  surge voltage resistance rated value  consumed current maximum  protection class IP  of the terminal  degree of protection NEMA rating  shock resistance of acc. to IEC 60068-2-27	320 V 3 4 kV 20 mA IP66, IP67, IP69(IP69K) IP20, clamping screw tightened 1, 2, 3, 3R, 4, 4X, 12, 13 Sinusoidal half-wave 50g / 11 ms
insulation voltage rated value  degree of pollution  surge voltage resistance rated value  consumed current maximum  protection class IP  of the terminal  degree of protection NEMA rating  shock resistance  acc. to IEC 60068-2-27  for railway applications acc. to DIN EN 61373	320 V 3 4 kV 20 mA IP66, IP67, IP69(IP69K) IP20, clamping screw tightened 1, 2, 3, 3R, 4, 4X, 12, 13
insulation voltage rated value  degree of pollution  surge voltage resistance rated value  consumed current maximum  protection class IP  of the terminal  degree of protection NEMA rating  shock resistance of acc. to IEC 60068-2-27 of railway applications acc. to DIN EN 61373  vibration resistance	320 V 3 4 kV 20 mA IP66, IP67, IP69(IP69K) IP20, clamping screw tightened 1, 2, 3, 3R, 4, 4X, 12, 13 Sinusoidal half-wave 50g / 11 ms Category 1, Class B
insulation voltage rated value  degree of pollution surge voltage resistance rated value consumed current maximum protection class IP  of the terminal degree of protection NEMA rating shock resistance of acc. to IEC 60068-2-27 of or railway applications acc. to DIN EN 61373 vibration resistance of acc. to IEC 60068-2-6	320 V 3 4 kV 20 mA IP66, IP67, IP69(IP69K) IP20, clamping screw tightened 1, 2, 3, 3R, 4, 4X, 12, 13  Sinusoidal half-wave 50g / 11 ms Category 1, Class B
insulation voltage rated value  degree of pollution surge voltage resistance rated value consumed current maximum protection class IP	320 V 3 4 kV 20 mA IP66, IP67, IP69(IP69K) IP20, clamping screw tightened 1, 2, 3, 3R, 4, 4X, 12, 13 Sinusoidal half-wave 50g / 11 ms Category 1, Class B  10 500 Hz: 5g Category 1, Class B
insulation voltage rated value  degree of pollution  surge voltage resistance rated value  consumed current maximum  protection class IP  of the terminal  degree of protection NEMA rating  shock resistance  acc. to IEC 60068-2-27  for railway applications acc. to DIN EN 61373  vibration resistance  acc. to IEC 60068-2-6  for railway applications acc. to DIN EN 61373  operating period typical	320 V 3 4 kV 20 mA IP66, IP67, IP69(IP69K) IP20, clamping screw tightened 1, 2, 3, 3R, 4, 4X, 12, 13 Sinusoidal half-wave 50g / 11 ms Category 1, Class B  10 500 Hz: 5g Category 1, Class B 100 000 h
insulation voltage rated value  degree of pollution surge voltage resistance rated value consumed current maximum protection class IP	320 V 3 4 kV 20 mA IP66, IP67, IP69(IP69K) IP20, clamping screw tightened 1, 2, 3, 3R, 4, 4X, 12, 13  Sinusoidal half-wave 50g / 11 ms Category 1, Class B  10 500 Hz: 5g Category 1, Class B

type of voltage of the supply voltage of the light source	AC
supply voltage of the light source at AC	
<ul> <li>at 50 Hz rated value</li> </ul>	230 V
at 60 Hz rated value	230 V
relative negative tolerance of the supply voltage	20 %
relative positive tolerance of the supply voltage	20 %
Control circuit/ Control	
inrush current maximum	3 A
Connections/ Terminals	
type of electrical connection	screw-type terminals
type of connectable conductor cross-sections	
<ul> <li>solid with core end processing</li> </ul>	2x (0.5 0.75 mm²)
<ul> <li>solid without core end processing</li> </ul>	2x (1.0 1.5 mm²)
<ul> <li>finely stranded with core end processing</li> </ul>	2x (0.5 1.5 mm²)
<ul> <li>finely stranded without core end processing</li> </ul>	2x (1,0 1,5 mm²)
at AWG cables	2x (18 14)
tightening torque of the screws in the bracket	1 1.2 N·m
• tightening torque with screw-type terminals	0.8 1 N·m
Lamp	
type of light source	LED
color of the light source	blue
light intensity	280 710 mcd
Ambient conditions	
<ul> <li>ambient temperature during operation</li> </ul>	-25 +70 °C
<ul> <li>ambient temperature during storage</li> </ul>	-40 +80 °C
environmental category during operation acc. to IEC 60721	3M6, 3S2, 3B2, 3K6 (with relative air humidity of 10 95 %, no condensation in operation permitted for all devices behind front panel)
Installation/ mounting/ dimensions	
height	40 mm
width	30 mm
shape of the installation opening	round
mounting diameter	22.3 mm
positive tolerance of installation diameter	0.4 mm
mounting height	12.9 mm
installation width	29.5 mm
installation depth	49.6 mm
Certificates/ approvals	

**General Product Approval** 

**Declaration of Conformity** 











Miscellaneous

**Test Certificates** 

other

Special Test Certificate Type Test
Certificates/Test
Report

Confirmation

## Further information

Information- and Downloadcenter (Catalogs, Brochures,...)

https://www.siemens.com/ic10

Industry Mall (Online ordering system)

https://mall.industry.siemens.com/mall/en/en/Catalog/product?mlfb=3SU1201-6AF50-1AA0

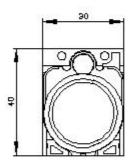
## Cax online generator

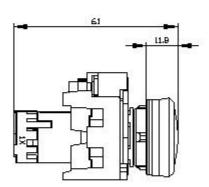
http://support.automation.siemens.com/WW/CAXorder/default.aspx?lang=en&mlfb=3SU1201-6AF50-1AA0

Service&Support (Manuals, Certificates, Characteristics, FAQs,...)

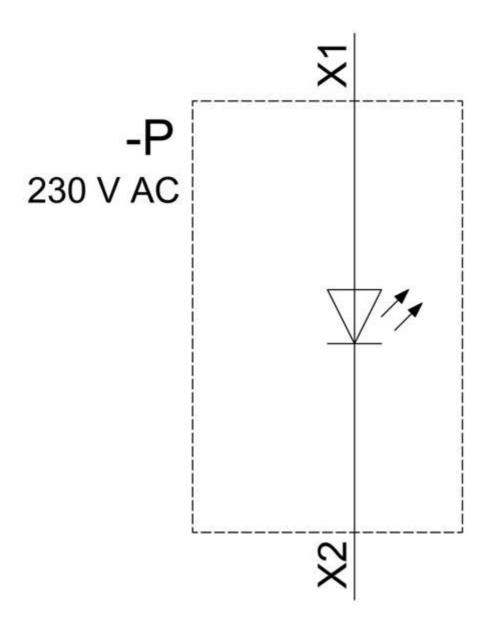
https://support.industry.siemens.com/cs/ww/en/ps/3SU1201-6AF50-1AA0

Image database (product images, 2D dimension drawings, 3D models, device circuit diagrams, EPLAN macros, ...) <a href="http://www.automation.siemens.com/bilddb/cax">http://www.automation.siemens.com/bilddb/cax</a> de.aspx?mlfb=3SU1201-6AF50-1AA0&lang=en









last modified: 12/15/2020 🖸