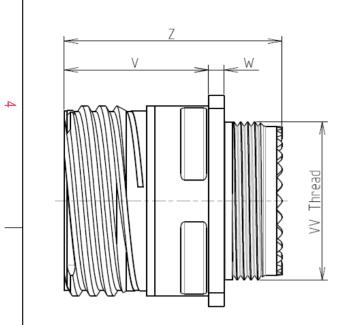
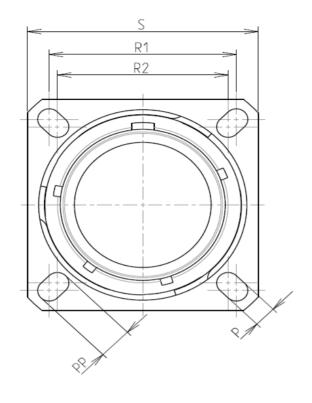

-					
_	<u>ری</u>	••	111	0	0







LAYOUT SHOWN AS

Keying Shown as example

CHARACTERISTICS

BASIC SERIES:

SHELL SIZE : 11

PLATING : F = Nickel

Н

SHELL TYPE : Square Flange Receptacle

CONTACT TYPE : Standard Crimp Contact

ယ

-Standard : Based on MIL-DTL-38999 Series III

	-Shell Material	: Aluminium
	-Shell Plating	: Nickel
	-Insulator	: Thermoplastic
	-Contacts	: Copper Alloy
	-Seals & Grommet	: Silicon Elastomer
\sim	-Contact Plating	: Gold over copper Alloy 0.8µm minimum
	-Durability	: 500 Mating cycles
	-Delivered with Souria	u contacts and Accessories
	-Temperature Range	65°C to +200°C
	-Salt Spray	: 48 hours
	-Mass	: 11.76 g ± 10%

8D 0

G

11

-

F

35

Ρ

F

Е

Dim Nominal P 3.25±0.2 PP 4.93±0.2 R1 20.62
PP 4.93±0.2
R1 20.62
R2 18.26
S 26.2±0.3
V 20.83+0/-1.25
W 2.1/2.5
Z 31.5 Max
VV THREAD M15x1-6g


ORIENTATION : E

CONTACT TYPE : PIN(500 Matings)

Е

CONTACT LAYOUT : 11-35

SOURIAU shall not be liable for due to a use of the Products the Specifications issued by either (professional recommend



ar NPRDS / PROJECT ar NPRDS / PROJECT Brown Source and the service of the servi					
Image: Second part of the part of t	σ		A		
AS EXAMPLE r any non-conformity or damage s which does not comply with er of the Parties or by a third party ndation, technical notice.) Intry Jurisdiction & Control List FR Not Listed IFAS5PE IThis document is the property of SOURIAU it must not be reproduced or communicated without permission AU DRG N° ISBER ISBER ISBER ISBER ISBER ISBER					4
s which does not comply with er of the Parties or by a third party indation, technical notice.) <u>untry Jurisdiction & Control List FR Not Listed</u> 2 1F35PE <u>MOD N°</u> <u>CUSTOMER DRAWING</u> um Receptacle 8D series ar NPRDS / PROJECT 859 J.COM This document is the property of SOURIAU it must not be reproduced or communicated without permission AU DRG N° LF35PE-C J.C	AS EXAMPLE				3
CUSTOMER DRAWING um Receptacle 8D series ar NPRDS / PROJECT ar SSURIAL This document is the property of SOURIAU SOURIAU It must not be reproduced or communicated without permission SHEET LF35PE-C	s which does not co er of the Parties or b ndation, technical no untry Jurisd FR	mply with by a third part otice.) iction & Cont			2
CUSTOMER DRAWING um Receptacle 8D series ar NPRDS / PROJECT ars SSURIAU This document is the property of SOURIAU SOURIAU It must not be reproduced or communicated without permission AU DRG N° SHEET LF35PE-C 1/2				MOD N°	
LF35PE-C 1/2	J.COM	e 8D seri NPRDS / 8 This doc it mus	es PROJECT 59 SOURIAU t not be reproduc	ed or rmission	1
	LF35PE-C		Δ		

ſ	Ξ	G	г П	m	D	O
		Contact Layout				Panel Cutout
4	-*($ \begin{array}{c} & & & & \\ & & & & \\ & & & & \\ & & & \\ & & & \\ & & & \\ & & & \\ & & & \\ & & & \\ & & & \\ & & & \\ & & & \\ & & & \\ & & & \\ & & & \\ & & & \\ $			Ą	SQUARE FLANGE RECEPTACLE (TYPE 0) REAR MOUNTING
	2 +085 (2.16) 3 +.138 (3.51) 4 +.138 (3.51) 5 +085 (2.16) 6 +.000 (0.00) 7085 (2.16)	Y-axis (mm) Contact position ID X-axis (mm) Y-axis (mm) +.146 (3.71) 8 138 (3.51) 045 (1.14) +.146 (3.71) 8 138 (3.51) 045 (1.14) +.045 (1.14) 10 085 (2.16) +.118 (3.00) 045 (1.14) 11 +.000 (0.00) +.056 (1.42) 045 (1.14) 11 +.000 (1.00) +.056 (1.02) 118 (3.00) 12 +.049 (1.24) 035 (0.89) 118 (3.00)				
	Shell Arrangement Nu size no. co	Applicable to MIL-DTL-38999 only) imber of Size Service Contact Supersedes ontacts contacts rating location 13 22D M All MS27526-35				
ယ						Dim ØA ØAA R1 ØT
	1					
	-					SOURIAU shall not be liable for any due to a use of the Products whi the Specifications issued by either of (professional recommendati
2						Country FR
						PN: 8D011F
					A 14-10-20 ISS DATE Designed By:	016 First Release Latest modification - by Date:
					TITLE	Aluminium
_ _					SCALE NA	General linear Tolerances: ±
					SOURIA	U WWW.SOURIAU.C
					FORMAT A3	SOURIAU 8D011F3
L	Н	G	F	E	D	C

