SIEMENS

Data sheet

3SU1801-0AR00-2AB1



enclosure for command devices 22 mm, round, enclosure material plastic, enclosure top part gray, 1 control point, A= Selector switch, black, plastic, 2 switch positions, latching, label: On Off, 1 NO, 1 NO, screw terminal, floor mounting, 1xM20 each on top and bottom Label glued in

U U			
product brand name	SIRIUS ACT		
product designation	Enclosures		
product type designation	3SU1		
equipment of commanding and signaling device	A = Toggle switch		
manufacturer's article number			
 of supplied contact module 	A1 = 3SU1400-2AA10-1BA0 / A2 = 3SU1400-2AA10-1BA0		
 of supplied contact module at the command point A 1 	<u>3SU1400-2AA10-1BA0</u>		
 of supplied contact module at the command point A 2 	<u>3SU1400-2AA10-1BA0</u>		
 of the supplied holder 	A = 3SU1500-0AA10-0AA0		
 of the supplied holder at the command point A 	<u>3SU1500-0AA10-0AA0</u>		
 of the supplied actuator 	3SU1002-2BF60-0AA0		
 of the supplied actuator at the command point A 	3SU1002-2BF60-0AA0		
 of supplied empty enclosure 	<u>3SU1801-0AZ00 K0Y</u>		
 of supplied accessory 	A = 3SU1900-0AF16-0AZ0		
 of the supplied accessories at the command point A 	3SU1900-0AF16-0AZ0		
Enclosure			
design of the housing	with recess for label		
shape of the enclosure front	Square		
material of the enclosure	plastic		
number of command points	1		
product component			
EMERGENCY STOP device	No		
protective collar	No		
color of the enclosure top part	grey		
delivery state			
• as a kit	No		
 pre-wired on strip terminal 	No		
fastening method of the enclosure	Vertical		
Actuator			
design of the actuating element	toggle switch		
suitability for use EMERGENCY OFF switch	No		
product feature lockout	No		
product extension optional light source	Yes		
color of the actuating element	white		
material of the actuating element	plastic		
shape of the actuating element	round		
number of contact modules	2		
type of unlocking device	A = without		
Front ring			
product component front ring	Yes		

design of the front ring	Standard
design of the front ring material of the front ring	plastic
color of the front ring	black
Holder	DIGON
material of the holder	Plastic
Display	T lague
number of LED modules	0
General technical data	0
product function	
positive opening	No
EMERGENCY OFF function	No
EMERGENCY STOP function	No
protection class IP	IP66, IP67, IP69(IP69K)
degree of protection NEMA rating	1, 2, 3, 3R, 4, 4X, 12K, 13
shock resistance	
 according to IEC 60068-2-27 	sinusoidal half-wave 15g / 11 ms
 for railway applications according to EN 61373 	Category 1, Class B
vibration resistance	
according to IEC 60068-2-6	10 500 Hz: 5g
 for railway applications according to EN 61373 	Category 1, Class B
reference code according to IEC 81346-2	S
continuous current of the C characteristic MCB	10 A; for a short-circuit current smaller than 400 A
continuous current of the quick DIAZED fuse link	10 A
continuous current of the DIAZED fuse link gG	10 A
Substance Prohibitance (Date)	10/01/2014
operating voltage	
• at AC	
— at 50 Hz rated value	5 500 V
— at 60 Hz rated value	5 500 V
 at DC rated value 	5 500 V
Communication/ Protocol	
Communication/ Protocol design of the interface for communication	without
Communication/ Protocol design of the interface for communication Auxiliary circuit	without
Communication/ Protocol design of the interface for communication Auxiliary circuit design of the contact of auxiliary contacts	without Silver alloy
Communication/ Protocol design of the interface for communication Auxiliary circuit design of the contact of auxiliary contacts number of NC contacts for auxiliary contacts	without Silver alloy 0
Communication/ Protocol design of the interface for communication Auxiliary circuit design of the contact of auxiliary contacts number of NC contacts for auxiliary contacts number of NO contacts for auxiliary contacts	without Silver alloy
Communication/ Protocol design of the interface for communication Auxiliary circuit design of the contact of auxiliary contacts number of NC contacts for auxiliary contacts number of NO contacts for auxiliary contacts Connections/ Terminals	without Silver alloy 0 2
Communication/ Protocol design of the interface for communication Auxiliary circuit design of the contact of auxiliary contacts number of NC contacts for auxiliary contacts number of NO contacts for auxiliary contacts Connections/ Terminals type of electrical connection of modules and accessories	without Silver alloy 0 2 Screw-type terminal
Communication/ Protocol design of the interface for communication Auxiliary circuit design of the contact of auxiliary contacts number of NC contacts for auxiliary contacts number of NO contacts for auxiliary contacts Connections/ Terminals type of electrical connection of modules and accessories type of electrical connection on enclosure	without Silver alloy 0 2 Screw-type terminal Cable routing above and below, both 1 x M20
Communication/ Protocol design of the interface for communication Auxiliary circuit design of the contact of auxiliary contacts number of NC contacts for auxiliary contacts number of NO contacts for auxiliary contacts Connections/ Terminals type of electrical connection of modules and accessories type of electrical connection on enclosure tightening torque of the screws in the bracket	without Silver alloy 0 2 Screw-type terminal Cable routing above and below, both 1 x M20 1 1.2 N·m
Communication/ Protocol design of the interface for communication Auxiliary circuit design of the contact of auxiliary contacts number of NC contacts for auxiliary contacts number of NO contacts for auxiliary contacts Connections/ Terminals type of electrical connection of modules and accessories type of electrical connection on enclosure	without Silver alloy 0 2 Screw-type terminal Cable routing above and below, both 1 x M20
Communication/ Protocol design of the interface for communication Auxiliary circuit design of the contact of auxiliary contacts number of NC contacts for auxiliary contacts number of NO contacts for auxiliary contacts Connections/ Terminals type of electrical connection of modules and accessories type of electrical connection on enclosure tightening torque of the screws in the bracket tightening torque of fixing screws in the enclosure cover	without Silver alloy 0 2 Screw-type terminal Cable routing above and below, both 1 x M20 1 1.2 N·m 1.5 1.7 N·m
Communication/ Protocol design of the interface for communication Auxiliary circuit design of the contact of auxiliary contacts number of NC contacts for auxiliary contacts number of NO contacts for auxiliary contacts Connections/ Terminals type of electrical connection of modules and accessories type of electrical connection on enclosure tightening torque of the screws in the bracket tightening torque of fixing screws in the enclosure cover tightening torque with screw-type terminals	without Silver alloy 0 2 Screw-type terminal Cable routing above and below, both 1 x M20 1 1.2 N·m 1.5 1.7 N·m
Communication/ Protocol design of the interface for communication Auxiliary circuit design of the contact of auxiliary contacts number of NC contacts for auxiliary contacts number of NO contacts for auxiliary contacts Connections/ Terminals type of electrical connection of modules and accessories type of electrical connection on enclosure tightening torque of the screws in the bracket tightening torque of fixing screws in the enclosure cover tightening torque with screw-type terminals Ambient conditions	without Silver alloy 0 2 Screw-type terminal Cable routing above and below, both 1 x M20 1 1.2 N·m 1.5 1.7 N·m
Communication/ Protocol design of the interface for communication Auxiliary circuit design of the contact of auxiliary contacts number of NC contacts for auxiliary contacts number of NO contacts for auxiliary contacts Connections/ Terminals type of electrical connection of modules and accessories type of electrical connection on enclosure tightening torque of the screws in the bracket tightening torque of fixing screws in the enclosure cover tightening torque with screw-type terminals Ambient conditions ambient temperature	without Silver alloy 0 2 Screw-type terminal Cable routing above and below, both 1 x M20 1 1.2 N·m 1.5 1.7 N·m 0.8 0.9 N·m
Communication/ Protocol design of the interface for communication Auxiliary circuit design of the contact of auxiliary contacts number of NC contacts for auxiliary contacts number of NO contacts for auxiliary contacts Connections/ Terminals type of electrical connection of modules and accessories type of electrical connection on enclosure tightening torque of the screws in the bracket tightening torque of fixing screws in the enclosure cover tightening torque with screw-type terminals Ambient conditions ambient temperature • during operation	without Silver alloy 0 2 Screw-type terminal Cable routing above and below, both 1 x M20 1 1.2 N·m 1.5 1.7 N·m 0.8 0.9 N·m -25 +70 °C
Communication/ Protocol design of the interface for communication Auxiliary circuit design of the contact of auxiliary contacts number of NC contacts for auxiliary contacts number of NO contacts for auxiliary contacts Connections/ Terminals type of electrical connection of modules and accessories type of electrical connection on enclosure tightening torque of the screws in the bracket tightening torque of fixing screws in the enclosure cover tightening torque with screw-type terminals Ambient conditions ambient temperature • during operation • during storage environmental category during operation according to IEC	without Silver alloy 0 2 Screw-type terminal Cable routing above and below, both 1 x M20 1 1.2 N·m 1.5 1.7 N·m 0.8 0.9 N·m -25 +70 °C -40 +80 °C 3M6, 3S2, 3B2, 3C3, 3K6 (with relative air humidity of 10 95%, no
Communication/ Protocol design of the interface for communication Auxiliary circuit design of the contact of auxiliary contacts number of NC contacts for auxiliary contacts number of NO contacts for auxiliary contacts Connections/ Terminals type of electrical connection of modules and accessories type of electrical connection on enclosure tightening torque of the screws in the bracket tightening torque of fixing screws in the enclosure cover tightening torque with screw-type terminals Ambient conditions ambient temperature • during operation • during storage environmental category during operation according to IEC 60721	without Silver alloy 0 2 Screw-type terminal Cable routing above and below, both 1 x M20 1 1.2 N·m 1.5 1.7 N·m 0.8 0.9 N·m -25 +70 °C -40 +80 °C 3M6, 3S2, 3B2, 3C3, 3K6 (with relative air humidity of 10 95%, no
Communication/ Protocol design of the interface for communication Auxiliary circuit design of the contact of auxiliary contacts number of NC contacts for auxiliary contacts number of NO contacts for auxiliary contacts Connections/ Terminals type of electrical connection of modules and accessories type of electrical connection on enclosure tightening torque of the screws in the bracket tightening torque of fixing screws in the enclosure cover tightening torque with screw-type terminals Ambient conditions ambient temperature e during operation e during storage environmental category during operation according to IEC 60721 Installation/ mounting/ dimensions	without Silver alloy 0 2 Screw-type terminal Cable routing above and below, both 1 x M20 1 1.2 N·m 1.5 1.7 N·m 0.8 0.9 N·m -25 +70 °C -40 +80 °C 3M6, 3S2, 3B2, 3C3, 3K6 (with relative air humidity of 10 95%, no condensation in operation permitted for all devices behind front panel)
Communication/ Protocol design of the interface for communication Auxiliary circuit design of the contact of auxiliary contacts number of NC contacts for auxiliary contacts number of NO contacts for auxiliary contacts Connections/ Terminals type of electrical connection of modules and accessories type of electrical connection on enclosure tightening torque of the screws in the bracket tightening torque of fixing screws in the enclosure cover tightening torque of fixing screws in the enclosure cover tightening torque of fixing screws in the enclosure cover tightening torque of graves in the enclosure cover tightening torque of fixing screws in the enclosure cover tightening torque of fixing screws in the enclosure cover tightening torque of graves in the enclosure cover tightening torque of fixing screws in the enclosure cover tightening torque of graves in the enclosure cover eduring operation eduring operation eduring storage environmental category during operation according to IEC 60721	without Silver alloy 0 2 Screw-type terminal Cable routing above and below, both 1 x M20 1 1.2 N·m 1.5 1.7 N·m 0.8 0.9 N·m -25 +70 °C -40 +80 °C 3M6, 3S2, 3B2, 3C3, 3K6 (with relative air humidity of 10 95%, no condensation in operation permitted for all devices behind front panel) Floor mounting
Communication/ Protocol design of the interface for communication Auxiliary circuit design of the contact of auxiliary contacts number of NC contacts for auxiliary contacts number of NO contacts for auxiliary contacts Connections/ Terminals type of electrical connection of modules and accessories type of electrical connection on enclosure tightening torque of the screws in the bracket tightening torque of fixing screws in the enclosure cover tightening torque of fixing screws in the enclosure cover tightening torque of fixing screws in the enclosure cover tightening torque of fixing screws in the enclosure cover tightening torque of fixing screws in the enclosure cover tightening torque of fixing screws in the enclosure cover tightening torque of fixing screws in the enclosure cover tightening torque of fixing screws in the enclosure cover tightening torque of fixing screws in the enclosure cover tightening torque of fixing screws in the enclosure eduring torque of fixing screws in the enclosure eduring operation eduring operation eduring storage environmental category during operation according to IEC 60721 Installation/ mounting/ dimensions	without Silver alloy 0 2 Screw-type terminal Cable routing above and below, both 1 x M20 1 1.2 N·m 1.5 1.7 N·m 0.8 0.9 N·m -25 +70 °C -40 +80 °C 3M6, 3S2, 3B2, 3C3, 3K6 (with relative air humidity of 10 95%, no condensation in operation permitted for all devices behind front panel) Floor mounting 85 mm
Communication/ Protocol design of the interface for communication Auxiliary circuit design of the contact of auxiliary contacts number of NC contacts for auxiliary contacts number of NO contacts for auxiliary contacts Connections/ Terminals type of electrical connection of modules and accessories type of electrical connection on enclosure tightening torque of the screws in the bracket tightening torque of fixing screws in the enclosure cover tightening torque of fixing screws in the enclosure cover tightening torque of fixing screws in the enclosure cover tightening torque of fixing screws in the enclosure cover tightening torque of graves in the enclosure cover tightening torque of fixing screws in the enclosure cover tightening torque of fixing screws in the enclosure cover tightening torque of grave environg operation e during operation e during storage environmental category during operation according to IEC 60721 Installation/ mounting/ dimensions fastening method of modules and accessories height width	without Silver alloy 0 2 Screw-type terminal Cable routing above and below, both 1 x M20 1 1.2 N·m 1.5 1.7 N·m 0.8 0.9 N·m -25 +70 °C -40 +80 °C 3M6, 3S2, 3B2, 3C3, 3K6 (with relative air humidity of 10 95%, no condensation in operation permitted for all devices behind front panel) Floor mounting 85 mm 85 mm
Communication/ Protocol design of the interface for communication Auxiliary circuit design of the contact of auxiliary contacts number of NC contacts for auxiliary contacts number of NO contacts for auxiliary contacts Connections/ Terminals type of electrical connection of modules and accessories type of electrical connection on enclosure tightening torque of the screws in the bracket tightening torque of fixing screws in the enclosure cover tightening torque of fixing screws in the enclosure cover tightening torque of fixing screws in the enclosure cover tightening torque of fixing screws in the enclosure cover tightening torque of screw-type terminals Ambient conditions ambient temperature • during operation • during storage environmental category during operation according to IEC 60721 Installation/ mounting/ dimensions fastening method of modules and accessories height width depth	without Silver alloy 0 2 Screw-type terminal Cable routing above and below, both 1 x M20 1 1.2 N·m 1.5 1.7 N·m 0.8 0.9 N·m -25 +70 °C -40 +80 °C 3M6, 3S2, 3B2, 3C3, 3K6 (with relative air humidity of 10 95%, no condensation in operation permitted for all devices behind front panel) Floor mounting 85 mm 85 mm 85 mm 75 mm
Communication/ Protocol design of the interface for communication Auxiliary circuit design of the contact of auxiliary contacts number of NC contacts for auxiliary contacts number of NO contacts for auxiliary contacts Connections/ Terminals type of electrical connection of modules and accessories type of electrical connection on enclosure tightening torque of the screws in the bracket tightening torque of fixing screws in the enclosure cover tightening torque of fixing screws in the enclosure cover tightening torque with screw-type terminals Ambient conditions ambient temperature • during operation • during storage environmental category during operation according to IEC 60721 Installation/ mounting/ dimensions fastening method of modules and accessories height width depth shape of the installation opening	without Silver alloy 0 2 Screw-type terminal Cable routing above and below, both 1 x M20 1 1.2 N·m 1.5 1.7 N·m 0.8 0.9 N·m -25 +70 °C -40 +80 °C 3M6, 3S2, 3B2, 3C3, 3K6 (with relative air humidity of 10 95%, no condensation in operation permitted for all devices behind front panel) Floor mounting 85 mm 85 mm 85 mm 75 mm
Communication/ Protocol design of the interface for communication Auxiliary circuit design of the contact of auxiliary contacts number of NC contacts for auxiliary contacts number of NO contacts for auxiliary contacts Connections/ Terminals type of electrical connection of modules and accessories type of electrical connection on enclosure tightening torque of the screws in the bracket tightening torque of fixing screws in the enclosure cover tightening torque of fixing screws in the enclosure cover tightening torque of fixing screws in the enclosure cover tightening torque of fixing screws in the enclosure cover tightening torque of fixing screws in the enclosure cover tightening torque of fixing screws in the enclosure cover tightening torque of fixing screws in the enclosure cover tightening torque of fixing screws in the enclosure cover tightening torque of fixing screws in the enclosure cover tightening torque of fixing screws in the enclosure eduring operation eduring operation eduring operation fastening method of modules and accessories height width depth shape of the insta	without Silver alloy 0 2 Screw-type terminal Cable routing above and below, both 1 x M20 1 1.2 N·m 1.5 1.7 N·m 0.8 0.9 N·m -25 +70 °C -40 +80 °C 3M6, 3S2, 3B2, 3C3, 3K6 (with relative air humidity of 10 95%, no condensation in operation permitted for all devices behind front panel) Floor mounting 85 mm 75 mm round
Communication/ Protocol design of the interface for communication Auxiliary circuit design of the contact of auxiliary contacts number of NC contacts for auxiliary contacts number of NO contacts for auxiliary contacts Connections/ Terminals type of electrical connection of modules and accessories type of electrical connection on enclosure tightening torque of the screws in the bracket tightening torque of fixing screws in the enclosure cover tightening torque of fixing screws in the enclosure cover tightening torque of fixing screws in the enclosure cover tightening torque of fixing screws in the enclosure cover tightening torque of fixing screws in the enclosure cover tightening torque of fixing screws in the enclosure cover tightening torque of modules ambient conditions ambient temperature • during operation • during storage environmental category during operation according to IEC 60721 Installation/ mounting/ dimensions fastening method of modules and accessories height width depth shape of the installation opening Accessories	without Silver alloy 0 2 Screw-type terminal Cable routing above and below, both 1 x M20 1 1.2 N·m 1.5 1.7 N·m 0.8 0.9 N·m -25 +70 °C -40 +80 °C 3M6, 3S2, 3B2, 3C3, 3K6 (with relative air humidity of 10 95%, no condensation in operation permitted for all devices behind front panel) Floor mounting 85 mm 85 mm 75 mm round 1
Communication/ Protocol design of the interface for communication Auxiliary circuit design of the contact of auxiliary contacts number of NC contacts for auxiliary contacts number of NO contacts for auxiliary contacts Connections/ Terminals type of electrical connection of modules and accessories type of electrical connection on enclosure tightening torque of the screws in the bracket tightening torque of fixing screws in the enclosure cover tightening torque of fixing screws in the enclosure cover tightening torque of fixing screws in the enclosure cover tightening torque of fixing screws in the enclosure cover tightening torque of fixing screws in the enclosure cover tightening torque with screw-type terminals Ambient conditions ambient temperature • during operation • during storage environmental category during operation according to IEC 60721 Installation/ mounting/ dimensions fastening method of modules and accessories height width depth shape of the installation opening Accessories number of labels color of	without Silver alloy 0 2 Screw-type terminal Cable routing above and below, both 1 x M20 1 1.2 N·m 1.5 1.7 N·m 0.8 0.9 N·m -25 +70 °C -40 +80 °C 3M6, 3S2, 3B2, 3C3, 3K6 (with relative air humidity of 10 95%, no condensation in operation permitted for all devices behind front panel) Floor mounting 85 mm 85 mm 75 mm round 1 A = black

General Product App	oroval						
() M	<u>Confirmation</u>				EHC		
Declaration of Confo	rmity	Test Certificates	Marine / Shipping				
UK CA	CE EG-Konf.	Type Test Certific- ates/Test Report	ABS	Llovd's Register us	PRS		
Marine / Shipping	other	Environment					
RINA	<u>Confirmation</u>	Environmental Con- firmations					
Further information							
Siemens has decided to exit the Russian market (see here). https://press.siemens.com/global/en/pressrelease/siemens-wind-down-russian-business Siemens is working on the renewal of the current EAC certificates. Please contact your local Siemens office on the status of validity of the EAC certification if you intend to import or offer to supply these products to an EAC relevant market (other than the sanctioned EAEU member states Russia or Belarus). Information on the packaging https://support.industry.siemens.com/cs/ww/en/view/109813875 Information- and Downloadcenter (Catalogs, Brochures,) https://www.siemens.com/ic10 Industry Mall (Online ordering system)							

https://mall.industry.siemens.com/mall/en/en/Catalog/product?mlfb=3SU1801-0AR00-2AB1

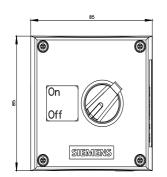
Cax online generator

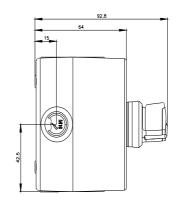
http://support.automation.siemens.com/WW/CAXorder/default.aspx?lang=en&mlfb=3SU1801-0AR00-2AB1

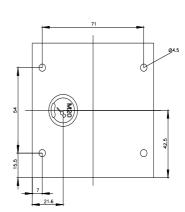
Service&Support (Manuals, Certificates, Characteristics, FAQs,...)

https://support.industry.siemens.com/cs/ww/en/ps/3SU1801-0AR00-2AB1

Image database (product images, 2D dimension drawings, 3D models, device circuit diagrams, EPLAN macros, ...) http://www.automation.siemens.com/bilddb/cax_de.aspx?mlfb=3SU1801-0AR00-2AB1&lang=en







last modified:

1/26/2022 🖸