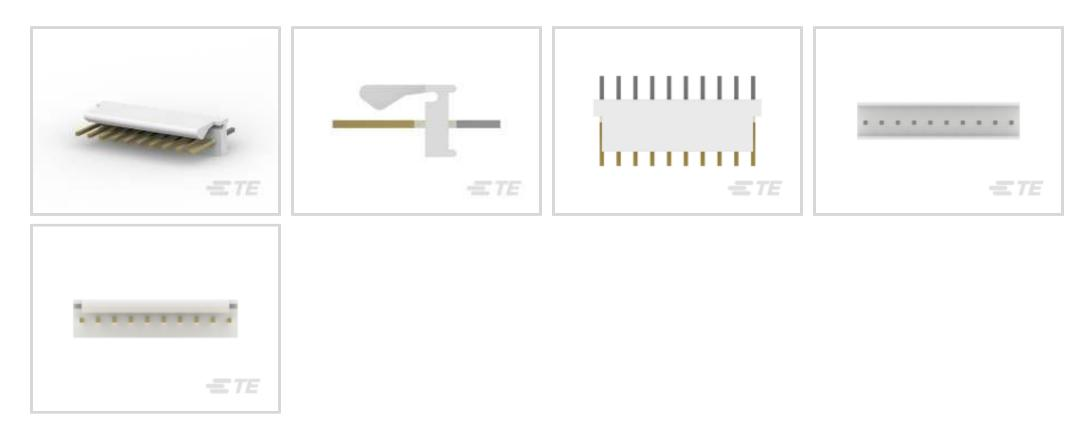
4-641126-0 <

MTA 100

TE Internal #: 4-641126-0 PCB Mount Header, Vertical, Wire-to-Board, 10 Position, 2.54 mm [. 1 in] Centerline, Partially Shrouded, Gold, Through Hole - Solder, Signal, MTA 100

View on TE.com >

Connectors > PCB Connectors > PCB Headers & Receptacles > PCB Header: Polyester, Vertical, Unshrouded, No Mating Alignment



Connector System: Wire-to-Board

Number of Positions: 10

Number of Rows: 1

Centerline (Pitch): 2.54 mm [.1 in]

PCB Mount Orientation: Vertical

All PCB Header: Polyester, Vertical, Unshrouded, No Mating Alignment (134)



Features

Product Type Features

Connector System	Wire-to-Board	
Header Type	Partially Shrouded	
Sealable	No	
Connector & Contact Terminates To	Printed Circuit Board	
PCB Connector Assembly Type	PCB Mount Header	
Configuration Features		
Number of Positions	10	
Number of Rows	1	
PCB Mount Orientation	Vertical	
Electrical Characteristics		
Operating Voltage	250 VAC	
Body Features		

PCB Mount Header, Vertical, Wire-to-Board, 10 Position, 2.54 mm [.1 in] Centerline, Partially Shrouded, Gold, Through Hole - Solder, Signal, MTA 100



Primary Product Color	Natural	
Contact Features		
Contact Mating Area Length	7.49 mm[.295 in]	
Mating Square Post Dimension	.64 mm[.025 in]	
PCB Contact Termination Area Plating Material Thickness	3.81 – 8.89 μm[150 – 350 μin]	
Contact Layout	Inline	
Contact Underplating Material Thickness	1.27 μm[50 μin]	
Contact Mating Area Plating Material Thickness	.38 μm[15 μin]	
PCB Contact Termination Area Plating Material Finish	Matte	
Contact Shape & Form	Square	
Contact Mating Area Plating Material Finish	Bright	
Contact Underplating Material	Nickel	
PCB Contact Termination Area Plating Material	Tin	
Contact Base Material	Copper Alloy	
Contact Mating Area Plating Material	Gold	
Contact Type	Pin	
Contact Current Rating (Max)	5 A	

Termination Features

Square Termination Post & Tail Dimension	.64 mm[.025 in]	
Termination Post & Tail Length	3.56 mm[.14 in]	
Termination Method to Printed Circuit Board	Through Hole - Solder	
Mechanical Attachment		
Mating Alignment Type	Polarization	
Mating Retention	With	
Panel Mount Feature	Without	
Mating Retention Type	Friction Lock	
Connector Mounting Type	Cable Mount (Free-Hanging)	
Mating Alignment	With	
PCB Mount Alignment	Without	
PCB Mount Retention	Without	
Housing Features		
Housing Material	Polyester - GF	
Centerline (Pitch)	2.54 mm[.1 in]	

C For support call+1 800 522 6752

PCB Mount Header, Vertical, Wire-to-Board, 10 Position, 2.54 mm [.1 in] Centerline, Partially Shrouded, Gold, Through Hole - Solder, Signal, MTA 100



Dimensions

Connector Length	27.94 mm[1.1 in]	
Connector Height	7.87 mm[.31 in]	
PCB Thickness (Recommended)	1.6 mm[.063 in]	
Usage Conditions		
Operating Temperature Range	-55 – 105 °C[-67 – 221 °F]	
Operation/Application		
Circuit Application	Signal	
Industry Standards		
	CSA, UL	
Industry Standards	CSA, UL CSA LR7189, UL E28476	
Industry Standards Agency/Standard		
Industry Standards Agency/Standard Approved Standards	CSA LR7189, UL E28476	
Industry Standards Agency/Standard Approved Standards UL Flammability Rating	CSA LR7189, UL E28476	

Product Compliance

For compliance documentation, visit the product page on TE.com>

EU RoHS Directive 2011/65/EU	Compliant
EU ELV Directive 2000/53/EC	Compliant
China RoHS 2 Directive MIIT Order No 32, 2016	No Restricted Materials Above Threshold
EU REACH Regulation (EC) No. 1907/2006	Current ECHA Candidate List: JUNE 2023 (235) Candidate List Declared Against: JUNE 2023 (235) Does not contain REACH SVHC
Halogen Content	Not Low Halogen - contains Br or Cl > 900 ppm.
Solder Process Capability	Hand solderable with lead free solder

Product Compliance Disclaimer


This information is provided based on reasonable inquiry of our suppliers and represents our current actual knowledge based on the information they provided. This information is subject to change. The part numbers that TE has identified as EU RoHS compliant have a maximum concentration of 0.1% by weight in homogenous materials for lead, hexavalent chromium, mercury, PBB, PBDE, DBP, BBP, DEHP, DIBP, and 0.01% for cadmium, or qualify for an exemption to these limits as defined in the Annexes of Directive 2011/65/EU (RoHS2). Finished electrical and electronic equipment products will be CE marked as required by Directive 2011/65/EU. Components may not be CE marked. Additionally, the part

PCB Mount Header, Vertical, Wire-to-Board, 10 Position, 2.54 mm [.1 in] Centerline, Partially Shrouded, Gold, Through Hole - Solder, Signal, MTA 100




numbers that TE has identified as EU ELV compliant have a maximum concentration of 0.1% by weight in homogenous materials for lead, hexavalent chromium, and mercury, and 0.01% for cadmium, or qualify for an exemption to these limits as defined in the Annexes of Directive 2000/53/EC (ELV). Regarding the REACH Regulation, the information TE provides on SVHC in articles for this part number is based on the latest European Chemicals Agency (ECHA) 'Guidance on requirements for substances in articles' posted at this URL: https://echa.europa.eu/guidance-documents/guidance-on-reach

Compatible Parts



Also in the Series | MTA 100



		A A A A
Standard Rectangular Connectors(495)	Wire-to-Board Connector Assemblies & Housings(1)	Wire-to-Board Connector Contacts(8)

Customers Also Bought



PCB Mount Header, Vertical, Wire-to-Board, 10 Position, 2.54 mm [.1 in] Centerline, Partially Shrouded, Gold, Through Hole - Solder, Signal, MTA 100





Documents

Product Drawings 10P MTA100 HDR ASY FL/STR LF

English

CAD Files

3D PDF

3D

Customer View Model

ENG_CVM_CVM_4-641126-0_AC.2d_dxf.zip

English

Customer View Model

ENG_CVM_CVM_4-641126-0_AC.3d_igs.zip

English

Customer View Model

ENG_CVM_CVM_4-641126-0_AC.3d_stp.zip

English

By downloading the CAD file I accept and agree to the **Terms and Conditions** of use.

Product Specifications Application Specification

English

Product Environmental Compliance MD_4-641126-0_063020152339_dmtec

English

MD_4-641126-0_063020152339_dmtec

English

Agency Approvals Agency Approval Document

English