ALTA Wireless IoT Sensors Kit **Small Business**

Kit Data Sheet

"Things" are talking.

ALTA Remote Monitoring Systems enable "things" to speak. Wireless sensors, gateways and software give a voice to the IoT (Internet of Things) and allow business-es to leverage data, protect resources & save money. For example, "things" can speak up when conditions are met that indicate an asset is at risk. The Monnit ecosystem (50+ sensor types) detects changes in variables (such as a temperature, water presence, door position, electrical current and voltages) to employ an autonomous wireless sensing solution that protects your bottom line.

Kit Components

Sensors

Humidity

AA Battery, Scienctific-grade (± 3% accuracy)

Temperature AA Battery, 3' Leaded Probe, +/- 1% accuracy @25° C

Open / Closed Coin Cell Battery, 0.75" operational gap

Gateway



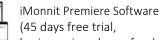
3G Cellular (pictured in the kit above) AT&T (USA), Rogers (Canada), w/ Battery Backup

Ethernet

100% Comprehensive - no PC or subscription reg'd

Software





(45 days free trial, basic version always free)

Accessories

Quick Start Guide, Mounting Hardware, Power supplies, Antennas

FAST System Setup



Build an IoT sensor network in 15 minutes or less! Monnit IoT & RF experts are standing by to help you in. quickly establish your monitoring system.

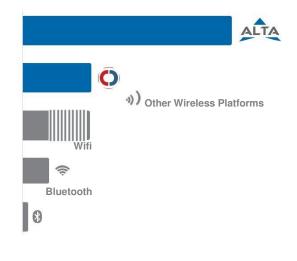
Email: info@monnit.com, Phone: 801-561-5555, Web: www.monnit.com

The only 1000' / 10-yr. **IoT Sensors Platform** in the World

1000'+ Wireless Range / 10-yr. Battery Life

Enterprise-grade Performance

- ◆ 1,000+ ft. Wireless Range (through 12+ walls or ceilings, non line-of-sight)*
- Frequency Hopping Spread Spectrum (FHSS) / Interference Immunity
- Improved power management for longer battery life.** (10+ years on AA batteries or Industrial)
- ◆ Encrypt-RF[™] Security (Diffie-Hellman Key Exchange + AES-128 CBC for sensor data messages).
- Onboard data memory up to 512 readings / sensor - 10 minute heartbeats = 3.5 days
 - 2 hour heartbeats = 42 days
- Over-the-air updates (future proof)
- ◆◆ Free iMonnit basic online monitoring and notification software (configure sensors, view data and set alerts via SMS text, email and/or voice calls)
- * Wireless range my vary according to environment.
- ** Battery life determined by sensor reporting & other variables





ALTA Wireless Humidity Sensor (AA)

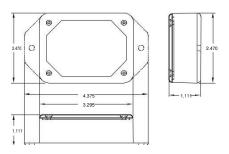


The ALTA Wireless Humidity (RH) Sensor allows you to accurately monitor the relative humidity of the air within a room or enclosure.

 Measures relative humidity, temperature and dew point with high accuracy.

Up to 10-Year Battery Life

♦ AA Battery Powered



Technical Specifications			
Supply Voltage		2.0 - 3.8 VDC (3.0 - 3.8 VDC Using Power Supply) *	
Current Consumption		0.2 μ A (Sleep Mode) 0.7 μ A (RTC Sleep) 570 μ A (MCU Idle) 2.5 mA (MCU Active) 5.5 mA (Radio RX Mode) 22.6 mA (Radio TX Mode)	
Operating Temperature Range (Board Circuitry and Batteries)		-18°C to 55°C (0°F to 130°F) using alkaline -40°C to 85°C (-40°F to 185°F) using lithium **	
Optimal Battery Temperature Ran	ge (AA)	+10°C to +50°C(+50°F to +122°F)	
Power Options		1.5V AA batteries (included)	
		Line-power w/ AA battery backup option available	
Humidity Sensor Accuracy		\pm 3% under normal conditions (10% - 90% RH) ***	
	RH Operating Range	0 – 100% RH ***	
	RH Response Time	8 sec (tau 63%) ***	
Wireless Range		1,000+ ft. (through 12+ walls or ceilings / non line-of-sight)	
Security		Encrypt-RF™ (256-bit key exchange and AES-128 CTR)	
Integrated Memory		Up to 512 sensor messages	
Weight		3.7 Ounces	
Certifications		900 MHz product FCC ID: ZTL- G2SC1 IC: 9794A-G2SC1	

* Hardware cannot withstand negative voltage. Please take care when connecting a power device.

** At temperatures above 100°C, it is possible for the board circuitry to lose programmed memory.

*** View charts contained in the verbose version of the product's datasheet at Monnit.com.

Click here for complete data sheet

Principle of Operation



The ALTA Wireless Humidity (RH) Sen-sor allows you to accurately monitor the relative humidity of the air within a room or enclosure.

HUMIDITY

Measures relative humidity, temperature and dew point with high accuracy.

Options & Add-ons

Power Options

- AA Battery
 - ◊◊ Line Power (optional, w/ AA backup)
- Coin Cell Battery (smaller form factor)
- Industrial (replaceable lithium)
 - ↔ Solar (optional, w/ Lithium battery backup)

Durability Grades

- Industrial (Outdoors, weather & shock proof casing)
- Commercial (Indoors, AA and Coin Cell)

Operating Frequencies

🔷 900 MHz

ALTA Wireless TEMPERATURE Sensors



· · · · · · · · · · · · · · · · · · ·			
Supply Voltage		2.0 - 3.8 VDC (3.0 - 3.8 VDC Using Power Supply) *	
Current Consumption		0.2 μA (Sleep Mode) 0.7 μA (RTC Sleep) 570 μA (MCU Idle)	2.5 mA (MCU Active) 5.5 mA (Radio RX Mode) 22.6 mA (Radio TX Mode)
Temperature Sensor	Thermistor Temperature Range (Thermistor Only)		
	Accuracy @ 25°C	5°C +/- 1% (1° C or 1.8° F)	
	User Calibrated Accuracy	curacy +/- 0.25° C (± 0.45° F)	
Wireless Range (900 MHz)	00 MHz) 1,000'+ (through 12+ walls or ceilings / non line-of-s		s / non line-of-sight)
Security		Encrypt-RF™ (256-bit key exchange and AES-128 CTR)	
Integrated Memory		Up to 512 sensor messages	
Certifications	FC III Industry Canada	900 MHz product: FCC ID: ZTL- IC: 9794A-G25	SC1
		UL Listed (Industrial): UL508-4x spe	cifications (File E194432)

Power Options / Form Factors	AA Batteries	Coin Cell	Industrial 3.6V Lithium (1800 mAh capacity)
Time Constant @ 25°C	5 15 sec max 30		seconds
Operating Temperature Range ** (board circuitry + batteries)	0° to 130°F (-18°-55°C) alkaline, -40° to 185°F (-40° - 85°C) lithium	20° to +140°F, (-7° - 60°C) **	-40° to +185°F (-40° - 85°C)**
Optimal Operating Temperature Range (batteries) **	+10° to +50°C (+50° to +122°F)		-40° to +85°C (-40° to +185°F)
Weight	3.7 oz.	0.7 oz.	4.7 oz.
Enclosure	High impact ABS Plastic	High impact ABS Plastic (w/ PinchPower enclosure)	IP65, NEMA 4X, CE, sealed, weather & shock proof
Dimensions (click #s to view dimensional drawings)	4.375" x 2.470" x 1.120"	2.000" x 1.125" x 0.875"	3.701" x 2.316" x 1.378"

* Hardware cannot withstand negative voltage. Please take care when connecting a power device.

** At temperatures above 100°C, it is possible for the board circuitry to lose programmed memory.

Solar-Powered Option (available with "Industrial" version only) Solar Panel: 5VDC / 30mA (53mm x 30mm) Charging Temperature Range: 0° to 45°C (32° to 113°F) Max. Temperature Range: -20° to 60°C (-4° to 140°F) Rechargeable Battery (Included): 600 mAh / >2000 Charge Cycles (80% of initial capacity)

Principle of Operation



Sensor outputs ambient temperatures in degrees Fahrenheit. It is programmed to sleep for a user-given time interval (heartbeat); then wakeup, send power to the NTC Thermistor, wait for it to stabilize, convert the analog data, mathematically compute the temperature and transmit the data to the gateway. To stay within the abilities of the processor, the temperature is computed off a data table provided by the manufacturer.

Get IoT Started

801-561-5555 info@monnit.com www.monnit.com

ALTA Wireless OPEN / CLOSED Sensors



The ALTA Wireless Open / Closed Sensor uses a magenetic switch to detect when a door or window is opened or closed. The position of the contact provides the system data that can be purposed for applications such as access control, occupancy monitoring, energy management, etc.

Data Sheet (short version)

click here for long version

Technical Specifications				
Supply Voltage		2.0 - 3.8 VDC (3.0 - 3.8 VDC Using Power Supply) *		
Current Consumption		0.2 μA (Sleep Mode) 0.7 μA (RTC Sleep) 570 μA (MCU Idle)	2.5 mA (MCU Active) 5.5 mA (Radio RX Mode) 22.6 mA (Radio TX Mode)	
Magnet Contact	Magnetic Switch	(capable of 50 million activations) al Gap Up to 0.75"		
	Operational Gap			
	Wire Leads			
	high		Alnico magnet / Weatherproof, high-impact ABS plastic covering with self-adhesive backing	
			-15° to 160°F (-25° to 70°C)	
Wireless Range (900 MHz)		1,000'+ (through 12+ walls or ceilings / non line-of-sight)		
Security		Encrypt-RF™ (256-bit key exchange and AES-128 CTR)		
Integrated Memory		Up to 512 sensor messages		
Certifications		900 MHz product - FCC ID: ZTL- G2SC1 IC: 9794A-G2SC1 UL Listed (Industrial): UL508-4x specifications (File E194432)		

Power Options / Form Factors	AA Batteries	Coin Cell	Industrial 3.6V Lithium (1800 mAh capacity)
	0° to 130°F (-18°-55°C) alkaline, -40° to 185°F (-40° - 85°C) lithium	20° to +140°F, (-7° - 60°C) **	-40° to +185°F (-40° - 85°C)**
Optimal Operating Temperature Range (batteries) **	+10° to +50°C (+50° to +122°F)		-40° to +85°C (-40° to +185°F)
Weight	3.7 oz. 0.7 oz.		4.7 oz.
Enclosure	High impact ABS Plastic	High impact ABS Plastic (w/ PinchPower enclosure)	IP65, NEMA 4X, CE, sealed, weather & shock proof
Dimensions (click #s to view dimensional drawings)	4.375" x 2.470" x 1.120"	2.000" x 1.125" x 0.875"	3.701" x 2.316" x 1.378"

* Hardware cannot withstand negative voltage. Please take care when connecting a power device.

** At temperatures above 100°C, it is possible for the board circuitry to lose programmed memory.

Solar-Powered Option (available with "Industrial" version only) Solar Panel: 5VDC / 30mA (53mm x 30mm) Charging Temperature Range: 0° to 45°C (32° to 113°F) Max. Temperature Range: -20° to 60°C (-4° to 140°F) Rechargeable Battery (Included): 600 mAh / >2000 Charge Cycles (80% of initial capacity)

Principle of Operation



The ALTA Open / Closed Sensor uses an external magnetic switch to detect the presence or removal of a trigger magnet. When the sensor detects that the magnet is removed or returned, it sends the information to the iMonnit Online Sensor Monitoring and Notification System. The data is stored in the online system and can be reviewed and exported. Notifi - cations can be setup through the online system to alert the user when a magnetic source is present or not present - with the ability to specify notifications within time-of-day parameters.

Get IoT Started

801-561-5555 info@monnit.com www.monnit.com

ALTA 3G Cellular Gateway

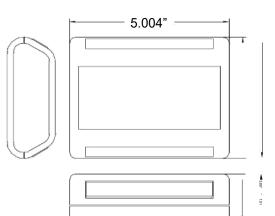


True plug & play, no hassles for Internet configuration setup

No PC required for operation

Low-cost cellular service packages

Local status LEDs with transmission and online status indicators



Technical Specifications

Cellular			
Carriers Support	AT&T (USA), Rogers (Canada)		
Cellular Technology	UMTS Frequency Range: 850 / 1700 / 1900 MHz		
Antenna	Connector: SMA Gain (dBi): 1.5		
SIM Card Compatibility	Mini-SIM (2FF) 25 mm x 15 mm x 0.76 mm		
Power			
Input Power	5.5 VDC @ 2.5 A		
Optional Battery Backup	Battery Type: Rechargeable Lithium Polymer		
	Battery Duration: Up to 24 hours		
	Battery Cycle Life: 500 times		
Mechanical			
LEDs	Cellular Status LED, Online Status LED, Sensor Network Status LED		
Device Memory:	50,000 sensor messages (Sensor messages will be stored in the event of Internet outage and transferred when con- nection is restored)		
Enclosure	ABS		
Dimensions	5.004 x 3.8 x 1.51 in.		
Weight	7 ounces		
Environmental			
Operating Temperature	-10 to +70 °C (14 to 158 °F)		
Storage Temperature	-20 to +85 °C (-4 to 185 °F)		
Wireless			
Wireless Range	1,000+ ft. (through 12+ walls or ceilings / non-line-of-sight)		
Security	Encrypt-RF™ (256-bit key exchange and AES-128 CTR)		
Certifications	FCC: ZTL- G2SC1, FCC: RI7HE910		
Canada	IC: 9794A-G2SC1 and IC: 5131A-HE910		

Principle of Operation

The ALTA Cellular Gateways are based on the latest Dualband CDMA and 3G wireless protocols and come integrated with Monnit's wireless access point network (WAN) for use with all Monnit wireless sensors.

The ALTA Cellular Gateway is an advanced all wireless M2M gateway that enables fast time-to-market solutions for a wide range of M2M and partner applications as well.

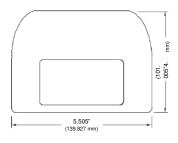
Options & Add-ons

Carr	iers		Proto	col
	CD	MA	♦ ♦ (Cellular
	$\Diamond \Diamond$	Sprint	<	>>> CDMA
	$\Diamond \Diamond$	US Cellular	<	≫ 3G
	3G		•• I	Ethernet
	$\diamond \diamond$	AT&T (USA)	•• I	JSB
		Rogers (Canada)	Opera	ting Frequency
			* •	900 MHz

ALTA Ethernet Gateway



The ALTA Ethernet gateway allows your ALTA Wireless Sensors to communicate with the iMonnit[™] Online Wireless Sensor Monitoring and Notification System without requiring a PC. Simply plug this device into any open network port with internet connection and it will automatically connect with online servers. With the graphical iMonnit software, you can easily configure your network, view collected sensor data and set alarms through SMS or e-mail.





Technical Specifications Ethernet Standard, POE Ethernet Types Connector: SMA Antenna 5.0 dBi (900 MHz Product) Gain: 3.0 dBi (868 and 433 MHz Product) Hardware 10/100 Ethernet Controller **IEEE Standard Compliance** 802.3-2002 Operation: Full- and Half-Duplex **Cross-Over Correction** Automatic MDI/MDI-X Addressing Pre-programmed MAC Address Host Address t1.sensorsgateway.com Default Port 3000 **Protocols Supported** UDP, DHCP, TCP, SNMP, MODBUS **Cable Connector** Cat 5 **Device Memory** 16,000 sensor messages (Sensor messages will be stored in the event of Internet outage and transferred when connection is restored) **Power Power Supply** 5.5 V AC adapter or 5.5 V Power-Over-Ethernet adapter * **Mechanical** LEDs H/W status, iMonnit connection status, sensor data activity Enclosure **ABS** plastic Dimensions 4.0 in x 5.5 in x 1.375 in (139.85 mm x 101.75 mm x 34.95 mm) Weight 12.6 ounces **Environmental** -10 to +70 °C (14 to 158 °F) ** **Operating Temperature** -20 to +85 °C (-4 to 185 °F) Storage Temperature **Wireless** 1,000+ ft. (through 12+ walls or ceilings, non line-of-sight)*** Wireless Range Security Encrypt-RF[™] (256-bit key exchange and AES-128 CTR) Certifications 900 MHz product - FCC ID: ZTL- G2SC1 and Industry IC: 9794A-G2SC1.

* Hardware cannot withstand negative voltage. Please take care when connecting a power device

** At temperatures above 100°C, it is possible for the board circuitry to lose programmed memory.

*** Actual range may vary depending on environment.

Data Capturing Options - Data collected by the Ethernet Gateway from the sensors in the network can be accessed when these interfaces are turned on. Multiple interfaces can be active at the same time. All interfaces require that the Ethernet gateway be set to a Static IP address. (By default, the unit uses DHCP). The following data capturing options are supported:

SNMP Poll and Trap Interface • MODBUS TCP Interface • Real Time TCP Interface

Durability Grades

Commercial Grade

If not specified as "Industrial Grade", all ALTA sensors are commercial grade and are designed for applications in ordinary environments (normal room temperature, humidity and atmospheric pressure). Do not use these sensors under the following conditions as these factors can deteriorate the product characteristics or cause failures.

- Corrosive gas / De-oxidizing gas (chlorine, hydrogen sulfide, ammonia, sulfuric acid, nitric oxides, etc.)
- ****** Volatile or flammable gas
- Dusty conditions
- Under low or high pressure
- Wet or excessively humid locations
- Places with salt water, oils chemical liquids or organic solvents
- Where there are excessively strong vibrations

•• Other places where hazardous conditions exist Use these product within the specified temperature range. Higher temperature may cause deterioration of the characteristics or the material quality.

Industrial Grade

Type 1, 2, 4, 4X, 12 and 13 NEMA Rated Enclosure

ALTA Industrial sensors are enclosed in reliable, weatherproof NEMA rated enclosures. Our NEMA rated enclosures are constructed for both indoor or outdoor use and protect the sensor circuitry against the ingress of solid foreign objects like dust as well as the damaging effects of water (rain, sleet, snow, splashing water, and hose directed water).

- **••** Safe from falling dirt
- Protects against wind blown dust
- Protects against rain, sleet, snow, splashing water, and hose directed water
- Increased level of corrosion resistance
- Will remain undamaged by ice formation on the enclosure

For more information about our products or to place an order, please contact our sales department at info@monnit.com or 801-561-5555.

Visit us on the web at www.monnit.com.

Options & Add-ons

Sensor Power Sources

AA Battery

AA battery powered sensors are commercial grade and are ideal for indoor sensor networks. AA sensors are achieve up to a 10-year battery life.

Line Power (w/ AA Battery Backup)

AA battery powered sensors can be upgraded to support line-powered operations in addition.

Coin Cell Battery

Coin cell battery powered sensors offer the smallest form factor of all power options and achieve up to a 5-year battery life.

Industrial Lithium Battery

Industrial sensors are powered by a replaceable

3.6V lithium battery. Industrial sensors are ideal for indoor sensor networks. Industrial sensors achieve up to a 10-year battery life.

Solar

Industrial Grade Sensors can be upgraded to support solar powered operations.

RF Operating Frequency

In North America, ALTA wireless products operate using the license-free 900 MHz ISM band. Contact Monnit regarding products requiring 868 MHz, 433 MHz or 920 MHz operating frequencies.

> Next Pages -Individual Specification Drawings



Monnit Corporation 3400 South West Temple Salt Lake City, UT 84115 801-561-5555

www.monnit.com