

T-1 (3mm) SOLID STATE LAMP

Part Number: WP7104SYCK

Super Bright Yellow

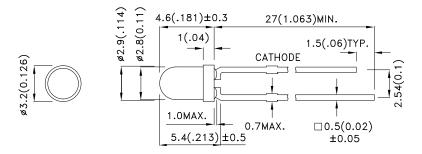
Features

- Low power consumption.
- Popular T-1 diameter package.
- General purpose leads.
- Reliable and rugged.
- Long life solid state reliability.
- Available on tape and reel.
- RoHS compliant.

Description

The Super Bright Yellow device is made with AlGaInP (on GaAs substrate) light emitting diode chip.

Package Dimensions



- 1. All dimensions are in millimeters (inches).
- 2. Tolerance is $\pm 0.25(0.01")$ unless otherwise noted.
- 3. Lead spacing is measured where the leads emerge from the package.4. The specifications, characteristics and technical data described in the datasheet are subject to change without prior notice.

SPEC NO: DSAF6164 **REV NO: V.5 DATE: JAN/28/2010** PAGE: 1 OF 4 APPROVED: WYNEC **CHECKED: Allen Liu** DRAWN: Z.Q.NI ERP: 1101008466





Kingbright

Selection Guide

Part No.	Dice	Iv (mcd) [2] Dice Lens Type @ 20mA		,	Viewing Angle [1]
		2.	Min.	Тур.	201/2
WP7104SYCK	Super Bright Yellow (AlGalnP)	WATER CLEAR	380	1300	34°

- Notes: 1. θ 1/2 is the angle from optical centerline where the luminous intensity is 1/2 of the optical peak value. 2. Luminous intensity/ luminous Flux: +/-15%.

Electrical / Optical Characteristics at TA=25°C

Symbol	Parameter	Device	Тур.	Max.	Units	Test Conditions
λpeak	Peak Wavelength	Super Bright Yellow	590		nm	IF=20mA
λD [1]	Dominant Wavelength	Super Bright Yellow	590		nm	IF=20mA
Δλ1/2	Spectral Line Half-width	Super Bright Yellow	20		nm	IF=20mA
С	Capacitance	Super Bright Yellow	20		pF	VF=0V;f=1MHz
VF [2]	Forward Voltage	Super Bright Yellow	2	2.5	V	IF=20mA
lR	Reverse Current	Super Bright Yellow		10	uA	VR = 5V

Notes:

- 1.Wavelength: +/-1nm. 2. Forward Voltage: +/-0.1V.

Absolute Maximum Ratings at TA=25°C

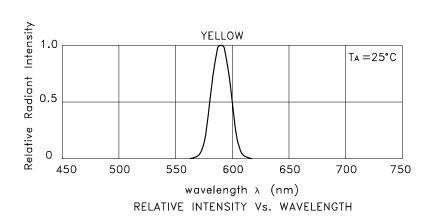
Parameter	Super Bright Yellow	Units	
Power dissipation	75	mW	
DC Forward Current	30	mA	
Peak Forward Current [1]	175	mA	
Reverse Voltage	5	V	
Operating/Storage Temperature	-40°C To +85°C		
Lead Solder Temperature [2]	260°C For 3 Seconds		
Lead Solder Temperature [3]	260°C For 5 Seconds		

Notes:

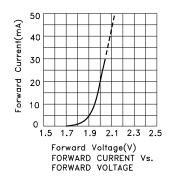
- 1. 1/10 Duty Cycle, 0.1ms Pulse Width.
- 2. 2mm below package base.
 5mm below package base.

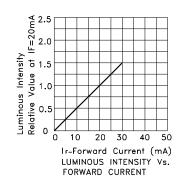
SPEC NO: DSAF6164 **REV NO: V.5** DATE: JAN/28/2010 PAGE: 2 OF 4 APPROVED: WYNEC **CHECKED: Allen Liu** DRAWN: Z.Q.NI ERP: 1101008466

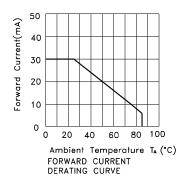
Kingbright

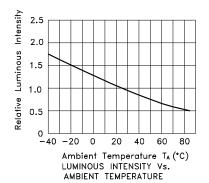


Super Bright Yellow WP7104SYCK







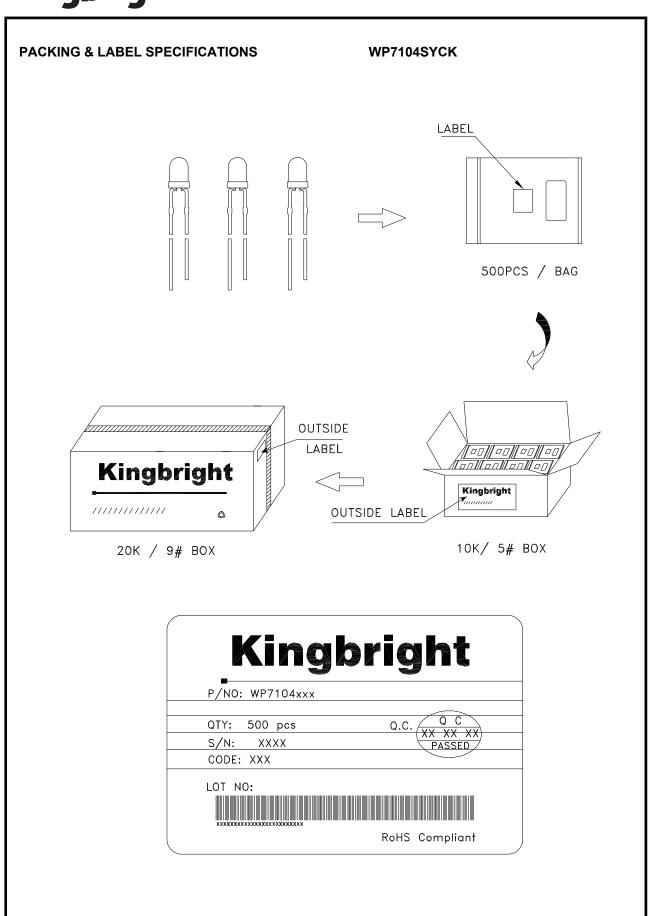


10° 20° 40° 1.0 60° 70° 80° 0.7 90

SPATIAL DISTRIBUTION

SPEC NO: DSAF6164 **REV NO: V.5 DATE: JAN/28/2010** PAGE: 3 OF 4 APPROVED: WYNEC **CHECKED: Allen Liu** DRAWN: Z.Q.NI ERP: 1101008466

Kingbright



SPEC NO: DSAF6164 APPROVED: WYNEC REV NO: V.5 CHECKED: Allen Liu DATE: JAN/28/2010 DRAWN: Z.Q.NI PAGE: 4 OF 4 ERP: 1101008466