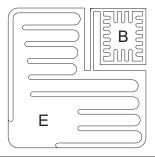


## CP147-2N6284 NPN - Darlington Transistor Die 20 Amp, 100 Volt

The CP147-2N6284 die is a silicon NPN Darlington power transistor designed for high current applications.



MECHANICAL SPECIFICATIONS:		
Die Size	195 x 195 MILS	
Die Thickness	11.4 MILS	
Base Bonding Pad Size	28 x 28 MILS	
Emitter Bonding Pad Size	70 x 44 MILS	
Top Side Metalization	AI – 60,000Å	
Back Side Metalization	Ti/Ni/Au – 1,100Å/4,000Å/500Å	
Scribe Alley Width	3 MILS	
Wafer Diameter	5 INCHES	
Gross Die Per Wafer	400	

BACKSIDE COLLECTOR

R2

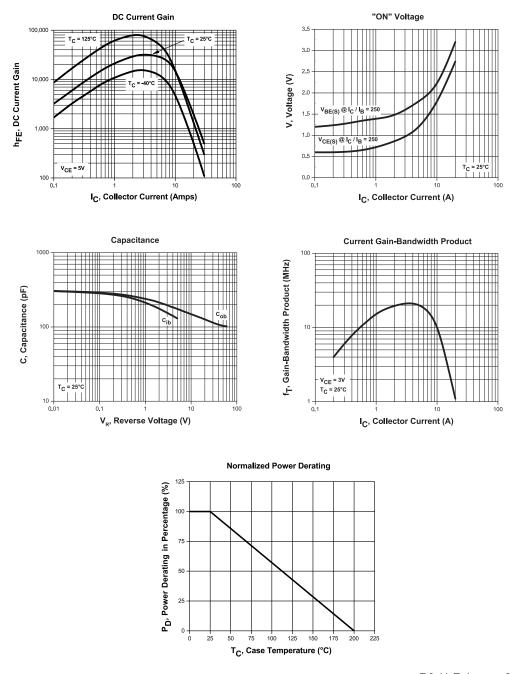
MAXIMUM RATINGS: (T <sub>C</sub> =25°C)		SYMBOL		UNITS
Collector-Bas	se Voltage	V <sub>CBO</sub>	100	V
Collector-Emitter Voltage		VCEO	100	V
Emitter-Base	Voltage	V <sub>EBO</sub>	5.0	V
Continuous Collector Current		۱ <sub>C</sub>	20	А
Peak Collector Current		ICM	40	А
Continuous Base Current		۱ <sub>B</sub>	0.5	А
Operating and Storage Junction Temperature		TJ, Tstg	-65 to +200	°C
	L CHARACTERISTICS: (T <sub>C</sub> =25°C u			
SYMBOL		MIN	MAX	UNITS
ICEX	V <sub>CE</sub> =100V, V <sub>EB</sub> =1.5V		0.5	mA
ICEO	V <sub>CE</sub> =50V		1.0	mA
IEBO	V <sub>EB</sub> =5.0V		2.0	mA
BVCEO	I <sub>C</sub> =100mA	100		V
V <sub>CE(SAT)</sub>	I <sub>C</sub> =10A, I <sub>B</sub> =40mA		2.0	V
	I <sub>C</sub> =20A, I <sub>B</sub> =200mA		3.0	V
	I <sub>C</sub> =20A, I <sub>B</sub> =200mA		4.0	V
V <sub>BE(ON)</sub>	V <sub>CE</sub> =3.0V, I <sub>C</sub> =10A		2.8	V
h <sub>FE</sub>	V <sub>CE</sub> =3.0V, I <sub>C</sub> =10A	750	18K	
h <sub>FE</sub>	V <sub>CE</sub> =3.0V, I <sub>C</sub> =20A	100		
h <sub>fe</sub>	V <sub>CE</sub> =3.0V, I <sub>C</sub> =10A, f=1.0kHz	300		
fT	V <sub>CE</sub> =3.0V, I <sub>C</sub> =10A, f=1.0MHz	4.0		MHz
C <sub>ob</sub>	V <sub>CB</sub> =10V, I <sub>E</sub> =0, f=100kHz		400	pF

R0 (4-February 2016)

## **CP147-2N6284** Typical Electrical Characteristics



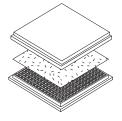
www.centralsemi.com



R0 (4-February 2016)

## BARE DIE PACKING OPTIONS



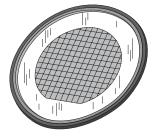


## BARE DIE IN TRAY (WAFFLE) PACK

- CT: Singulated die in tray (waffle) pack. (example: CP211-PART NUMBER-CT)
- CM: Singulated die in tray (waffle) pack 100% visually inspected as per MIL-STD-750, (method 2072 transistors, method 2073 diodes). (example: CP211-<u>PART NUMBER</u>-CM)

### **UNSAWN WAFER**

WN: Full wafer, unsawn, 100% tested with reject die inked. (example: CP211-PART NUMBER-WN)



## SAWN WAFER ON PLASTIC RING

WR: Full wafer, sawn and mounted on plastic ring, 100% tested with reject die inked. (example: CP211-PART NUMBER-WR)

Please note: Sawn Wafer on Metal Frame (WS) is possible as a special order. Please contact your Central Sales Representative at 631-435-1110.



Visit the Central website for a complete listing of specifications: www.centralsemi.com/bdspecs

## OUTSTANDING SUPPORT AND SUPERIOR SERVICES

#### PRODUCT SUPPORT

Central's operations team provides the highest level of support to insure product is delivered on-time.

- Supply management (Customer portals)
- Inventory bonding
- Consolidated shipping options

#### DESIGNER SUPPORT/SERVICES

Central's applications engineering team is ready to discuss your design challenges. Just ask.

- Free guick ship samples (2<sup>nd</sup> day air)
- Online technical data and parametric search
- SPICE models
- Custom electrical curves
- · Environmental regulation compliance
- Customer specific screening
- · Up-screening capabilities

· Custom product packing

Custom bar coding for shipments

- Special wafer diffusions
- PbSn plating options
- Package details
- Application notes
- · Application and design sample kits
- · Custom product and package development

#### REQUESTING PRODUCT PLATING

- If requesting Tin/Lead plated devices, add the suffix "TIN/LEAD" to the part number when 1. ordering (example: 2N2222A TIN/LEAD).
- 2. If requesting Lead (Pb) Free plated devices, add the suffix " PBFREE" to the part number when ordering (example: 2N2222A PBFREE).

#### CONTACT US

#### **Corporate Headquarters & Customer Support Team**

Central Semiconductor Corp. 145 Adams Avenue Hauppauge, NY 11788 USA Main Tel: (631) 435-1110 Main Fax: (631) 435-1824 Support Team Fax: (631) 435-3388 www.centralsemi.com

Worldwide Field Representatives: www.centralsemi.com/wwreps

Worldwide Distributors: www.centralsemi.com/wwdistributors

For the latest version of Central Semiconductor's LIMITATIONS AND DAMAGES DISCLAIMER. which is part of Central's Standard Terms and Conditions of sale, visit: www.centralsemi.com/terms





http://www.centralsemi.com

# Product End of Life Notification

PDN ID:	PDN01144
Notification Date:	1/20/20
Last Buy Date:	
Last Shipment Date	Stock Only

Please be advised that Central Semiconductor must immediately discontinue the product(s) listed in the attached PDN notice. We are unable to accept any further orders for these products **unless** we have available inventory on hand.

You may have purchased one or more of the products listed. Please do not hesitate to contact your local Central Semiconductor sales representative with any questions or needs you may have. Central regrets any inconvenience this may cause.

Sincerely,

Central Semiconductor Corp.

DISCLAIMER: This End of Life (EOL) notification is in accordance with JEDEC standard JESD48 - Product Discontinuance. Central Semiconductor Corp. will make every effort to offer life-time buy (LTB) opportunities and/or offer replacement devices to existing customers for discontinued devices, however, one or both may not be possible for all devices. Please contact your local Central Semiconductor sales representative for LTB opportunities/additional information.



http://www.centralsemi.com

# Product End of Life Notification

PDN ID:	PDN01144
Notification Date:	1/20/20
Last Buy Date:	
Last Shipment Date	Stock Only

Summary: The CP147 wafer process is being discontinued and is now classified as End of Life (EOL). The replacement wafer process is CP247.

Although Central Semiconductor Corp. makes every effort to continue to produce devices that have been proclaimed EOL (End of Life) by other manufacturers, it is an accepted industry practice to discontinue certain devices when customer demand falls below a minimum level of sustainability. Accordingly, the following product(s) have been transitioned to End of Life status as part of Central's ongoing Product Management Process. Any replacement products are noted below. The effective date for placing last purchase orders will be six (6) months from the date of this notice and twelve (12) months from the notice date for final shipments, and minimum order quantities may apply. The last purchase and shipment dates may be extended if inventory is available.

Central Part Number	Replacement
CP147-CEN1104-CT	CP247-CEN1104-CT
CP147-MJ11016-CT	CP247-MJ11016-CT
CP147-MJ11016-WN	CP247-MJ11016-WN
CP147-2N6284-CM	CP247-2N6284-CM
CP147-2N6284-CT	CP247-2N6284-CT
CP147-2N6284-WN	CP247-2N6284-WN

Central would be happy to assist you by providing additional information or technical data to help locate an alternate source if we have no replacement available. Please email your requests to engineering@centralsemi.com.

DISCLAIMER: This End of Life (EOL) notification is in accordance with JEDEC standard JESD48 - Product Discontinuance. Central Semiconductor Corp. will make every effort to offer life-time buy (LTB) opportunities and/or offer replacement devices to existing customers for discontinued devices, however, one or both may not be possible for all devices. Please contact your local Central Semiconductor sales representative for LTB opportunities/additional information.