3SU1156-0AB30-1FA0

Data sheet



Illuminated pushbutton, 22 mm, round, metal, shiny, yellow, pushbutton, flat, momentary contact type, with holder, 1 NO+1 NC, LED module with integrated LED 230 V AC, screw terminal

| product brand name | SIRIUS ACT | |
|--|--------------------------------|--|
| product designation | Illuminated pushbuttons | |
| design of the product | Complete unit | |
| product type designation | 3SU1 | |
| product line | Metal, shiny, 22 mm | |
| manufacturer's article number | | |
| of supplied contact module at position 1 | 3SU1400-1AA10-1FA0 | |
| of supplied LED module | 3SU1401-1BF30-1AA0 | |
| of the supplied holder | 3SU1550-0AA10-0AA0 | |
| of the supplied actuator | 3SU1051-0AB30-0AA0 | |
| number of command points | 1 | |
| Actuator | | |
| design of the actuating element | Button, flat | |
| principle of operation of the actuating element | momentary contact type | |
| product extension optional light source | Yes | |
| color of the actuating element | yellow | |
| material of the actuating element | plastic | |
| shape of the actuating element | round | |
| outer diameter of the actuating element | 29.45 mm | |
| number of contact modules | 1 | |
| Front ring | | |
| product component front ring | Yes | |
| design of the front ring | Standard | |
| material of the front ring | Metal, high gloss | |
| color of the front ring | silver | |
| Holder | | |
| material of the holder | Plastic | |
| Display | | |
| number of LED modules | 1 | |
| General technical data | | |
| product function positive opening | Yes | |
| product component light source | Yes | |
| insulation voltage rated value | 320 V | |
| degree of pollution | 3 | |
| type of voltage of the operating voltage | AC/DC | |
| surge voltage resistance rated value | 4 kV | |
| protection class IP | IP66, IP67, IP69(IP69K) | |
| of the terminal | IP20, clamping screw tightened | |
| degree of protection NEMA rating | 1, 2, 3, 3R, 4, 4X, 12, 13 | |

| shock resistance | |
|--|--|
| according to IEC 60068-2-27 | sinusoidal half-wave 15g / 11 ms |
| vibration resistance | |
| according to IEC 60068-2-6 | 10 500 Hz: 5g |
| operating frequency maximum | 3 600 1/h |
| mechanical service life (switching cycles) typical | 3 000 000 |
| electrical endurance (switching cycles) typical | 10 000 000 |
| thermal current | 10 A |
| reference code according to IEC 81346-2 | S |
| continuous current of the C characteristic MCB | 10 A; for a short-circuit current smaller than 400 A |
| continuous current of the quick DIAZED fuse link | 10 A |
| continuous current of the DIAZED fuse link gG | 10 A |
| Substance Prohibitance (Date) | 10/01/2014 |
| operating voltage | |
| • at AC | 5 500.14 |
| — at 50 Hz rated value | 5 500 V |
| — at 60 Hz rated value | 5 500 V |
| at DC rated value | 5 500 V |
| Power Electronics | |
| contact reliability | One maloperation per 100 million (17 V, 5 mA), one maloperation per 10 million (5 V, 1 mA) |
| Supply voltage | minor (C v, 1 mr) |
| | AC |
| type of voltage of the supply voltage of the light source supply voltage of the light source at AC | AC |
| | 220.1/ |
| at 50 Hz rated value at 60 Hz rated value | 230 V |
| at 60 Hz rated value Control simplify Control | 230 V |
| Control circuit/ Control | |
| inrush current of LED module maximum | 3 A |
| Auxiliary circuit | |
| design of the contact of auxiliary contacts | Silver alloy |
| number of NC contacts for auxiliary contacts | 1 |
| number of NO contacts for auxiliary contacts | 1 |
| Connections/ Terminals | |
| type of electrical connection | screw-type terminals |
| of modules and accessories | Screw-type terminal |
| type of connectable conductor cross-sections | |
| solid with core end processing | 2x (0.5 0.75 mm²) |
| solid without core end processing | 2x (1.0 1.5 mm²) |
| finely stranded with core end processing | 2x (0.5 1.5 mm²) |
| finely stranded without core end processing | 2x (1,0 1,5 mm²) |
| at AWG cables | 2x (18 14) |
| tightening torque of the screws in the bracket | 1 1.2 N·m |
| tightening torque with screw-type terminals | 0.8 0.9 N·m |
| Lamp | |
| type of light source | LED |
| color of the light source | yellow |
| light intensity | 900 1 400 mcd |
| Ambient conditions | |
| ambient temperature | |
| during operation | -25 +70 °C |
| during storage | -40 +80 °C |
| environmental category during operation according to IEC 60721 | 3M6, 3S2, 3B2, 3K6 (with relative air humidity of 10 95%, no condensation in operation permitted for all devices behind front panel) |
| Installation/ mounting/ dimensions | |
| fastening method | front plate mounting |
| of modules and accessories | Front plate mounting |
| height | 40 mm |
| width | 30 mm |
| shape of the installation opening | round |
| | |

| mounting diameter | 22.3 mm |
|---|---------|
| positive tolerance of installation diameter | 0.4 mm |
| mounting height | 11 mm |
| installation width | 29.5 mm |
| installation depth | 71.7 mm |

Certificates/ approvals

General Product Approval

Declaration of Conformity





Confirmation







Declaration of Conformity

Test Certificates

Marine / Shipping



Type Test Certificates/Test Report

Special Test Certificate







Marine / Shipping

other





Environmental Confirmations Confirmation

Further information

Information- and Downloadcenter (Catalogs, Brochures,...)

https://www.siemens.com/ic10

Industry Mall (Online ordering system)

https://mall.industry.siemens.com/mall/en/en/Catalog/product?mlfb=3SU1156-0AB30-1FA0

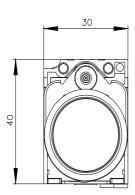
Cax online generator

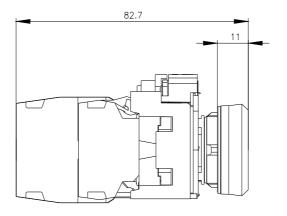
 $\underline{\text{http://support.automation.siemens.com/WW/CAXorder/default.aspx?lang=en\&mlfb=3SU1156-0AB30-1FA0}$

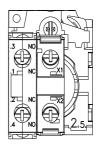
Service&Support (Manuals, Certificates, Characteristics, FAQs,...)

https://support.industry.siemens.com/cs/ww/en/ps/3SU1156-0AB30-1FA0

Image database (product images, 2D dimension drawings, 3D models, device circuit diagrams, EPLAN macros, ...) http://www.automation.siemens.com/bilddb/cax_de.aspx?mlfb=3SU1156-0AB30-1FA0&lang=en







last modified: 1/26/2022 🖸