Small Signal Schottky Diode



Features

- V_R 60V/50V/40V
- I_{FM} 15mA

Mechanical Data

- Package: SOD123
- **Terminals**: Tin plated leads, solderable per J-STD-002 and JESD22-B102
- Polarity: Cathode line denotes the cathode end

	Marking
SD101AW	S1
SD101BW	S2
SD101CW	S3

─

■Maximum Ratings (Ta=25°C Unless otherwise specified)

PARAMETER	SYMBOL	UNIT	Conditions	VALUE	
				SD101AW	60
Reverse voltage	V _R	V	I _R =10uA	SD101BW	50
				SD101CW	40
Forward continuous current	I _{FM}	mA	T _a =25°C	15	
Power dissipation	P _D	mW		400	
Maximum junction temperature	T _j	°C		125	
Storage temperature range	T _{stg}	°C		-55 to +150	
Thermal Resistance Junction to Ambient Air	$R_{\theta JA}$	°C /W		250	

■Electrical Characteristics (Ta=25°C Unless otherwise specified)

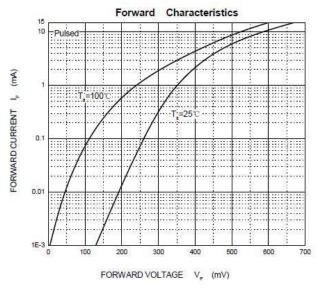
PARAMETER	SYMBOL	UNIT	Conditions		VALUE		
Maximum Farmard valtage	VF	V	$V \hspace{1cm} I_F=1mA, T_A=25^{\circ}C$ $V \hspace{1cm} I_F=15mA, T_A=25^{\circ}C$		0.41		
Maximum Forward voltage	VF	V			1.0		
		uA	SD101AW	V _R =50V,T _A =25°C	0.2		
Maximum Reverse current	IR		SD101BW	V _R =40V,T _A =25°C			
			SD101CW	V _R =30V,T _A =25°C			
		٧	I _R =10uA		SD101AW	60	
Minimum Breakdown voltage	V _(BR)				SD101BW	50	
					SD101CW	40	
Maximum Junction capacitance	CJ	pF	V _R =1V, f =1MH _Z		V _R =1V, f =1MH _Z 2		

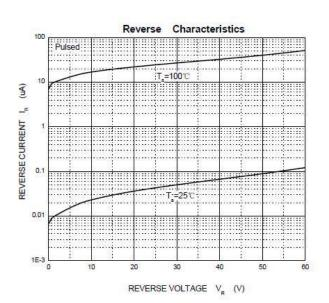


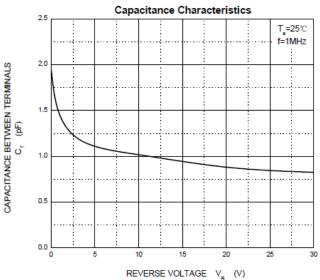
■Ordering Information (Example)

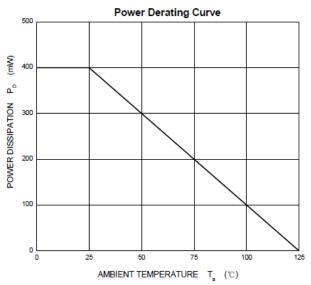
PREFERED P/N	PACKING CODE	UNIT WEIGHT(g)	MINIMUM PACKAGE(pcs)	INNER BOX QUANTITY(pcs)	OUTER CARTON QUANTITY(pcs)	DELIVERY MODE
SD101AW Thru SD101CW	F2	Approximate 0.011	3000	30000	120000	7" reel

■ Characteristics (Typical)



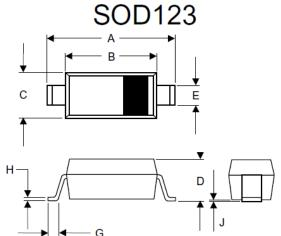






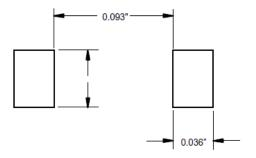


■ Outline Dimensions



DIMENSIONS						
DIM	INCHES		M	NOTE		
	MIN	MAX	MIN	MAX		
Α	.140	.152	3.55	3.85		
В	.100	.112	2.55	2.85		
С	.055	.071	1.40	1.80		
D		.053		1.35		
Е	.012	.031	0.30	.78		
G	.006		0.15			
Н		.01		.25		
J		.006		.15		

■ Soldering Footprint





Disclaimer

The information presented in this document is for reference only. Yangzhou Yangjie Electronic Technology Co., Ltd. reserves the right to make changes without notice for the specification of the products displayed herein to improve reliability, function or design or otherwise.

The product listed herein is designed to be used with ordinary electronic equipment or devices, and not designed to be used with equipment or devices which require high level of reliability and the malfunction of with would directly endanger human life (such as medical instruments, transportation equipment, aerospace machinery, nuclear-reactor controllers, fuel controllers and other safety devices), Yangjie or anyone on its behalf, assumes no responsibility or liability for any damages resulting from such improper use of sale.

This publication supersedes & replaces all information previously supplied. For additional information, please visit our website http:// www.21yangjie.com, or consult your nearest Yangjie's sales office for further assistance.