



## High Intensity LED, Ø 5 mm Untinted Non-Diffused



#### **DESCRIPTION**

This device has been designed to meet the increasing demand for extremely bright orange LEDs.

It is housed in a 5 mm untinted non-diffused plastic package. The very small viewing angle of this device provides a very high luminous intensity.

#### PRODUCT GROUP AND PACKAGE DATA

 Product group: LED · Package: 5 mm

· Product series: standard Angle of half intensity: ± 4°

#### **FEATURES**

- AllnGaP technology
- Standard T-1¾ package
- Small mechanical tolerances
- · Suitable for DC and high peak current
- · Very small viewing angle
- Very high intensity
- · Luminous intensity categorized
- Lead (Pb)-free device

#### **APPLICATIONS**

- Status lights
- · OFF / ON indicator
- Lightpipe
- · Outdoor display
- · Medical instruments
- · Maintenance lights
- · Legend lights

PARTS TABLE						
PART	COLOR, LUMINOUS INTENSITY	TECHNOLOGY				
TLHF5800	Soft Orange, I <sub>V</sub> > 1000 mcd	AllnGaP on GaAs				

ABSOLUTE MAXIMUM RATINGS <sup>1)</sup> TLHF5800							
PARAMETER	TEST CONDITION	SYMBOL	VALUE	UNIT			
Reverse voltage		V <sub>R</sub>	5	V			
DC Forward current	T <sub>amb</sub> ≤ 65 °C	I <sub>F</sub>	30	mA			
Surge forward current	t <sub>p</sub> ≤ 10 μs	I <sub>FSM</sub>	0.1	Α			
Power dissipation	T <sub>amb</sub> ≤ 65 °C	P <sub>V</sub>	80	mW			
Junction temperature		T <sub>j</sub>	100	°C			
Operating temperature range		T <sub>amb</sub>	- 40 to + 100	°C			
Storage temperature range		T <sub>stg</sub>	- 55 to + 100	°C			
Soldering temperature	$t \le 5$ s, 2 mm from body	T <sub>sd</sub>	260	°C			
Thermal resistance junction/ ambient		R <sub>thJA</sub>	350	K/W			

<sup>1)</sup> T<sub>amb</sub> = 25 °C, unless otherwise specified

# Vishay Semiconductors



OPTICAL AND ELECTRICAL CHARACTERISTICS <sup>1)</sup> TLHF5800, SOFT ORANGE							
PARAMETER	TEST CONDITION	SYMBOL	MIN	TYP.	MAX	UNIT	
Luminous intensity 2)	I <sub>F</sub> = 20 mA	I <sub>V</sub>	1000	3500		mcd	
Dominant wavelength	I <sub>F</sub> = 10 mA	$\lambda_{d}$	598	605	611	nm	
Peak wavelength	I <sub>F</sub> = 10 mA	$\lambda_{p}$		610		nm	
Angle of half intensity	I <sub>F</sub> = 10 mA	φ		± 4		deg	
Forward voltage	I <sub>F</sub> = 20 mA	V <sub>F</sub>		2	2.6	V	
Reverse voltage	I <sub>R</sub> = 10 μA	V <sub>R</sub>	5			V	
Junction capacitance	V <sub>R</sub> = 0, f = 1 MHz	C <sub>j</sub>		15		pF	

#### Note:

#### **TYPICAL CHARACTERISTICS**

T<sub>amb</sub> = 25 °C, unless otherwise specified

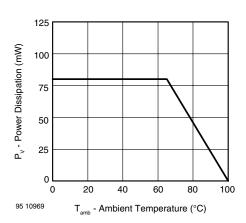


Figure 1. Power Dissipation vs. Ambient Temperature

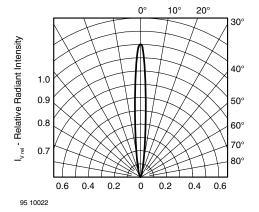


Figure 3. Rel. Luminous Intensity vs. Angular Displacement

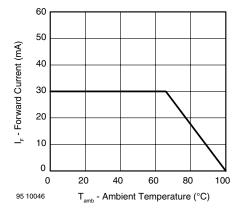


Figure 2. Forward Current vs. Ambient Temperature

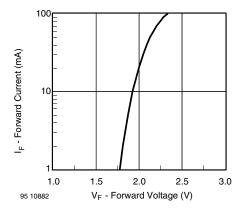


Figure 4. Forward Current vs. Forward Voltage

<sup>1)</sup>  $T_{amb} = 25$  °C, unless otherwise specified

<sup>2)</sup> in one packing unit  $I_{Vmin}/I_{Vmax} \le 0.5$ 



## Vishay Semiconductors

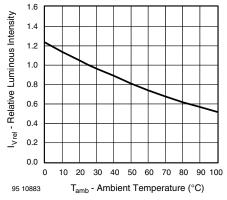


Figure 5. Rel. Luminous Intensity vs. Ambient Temperature

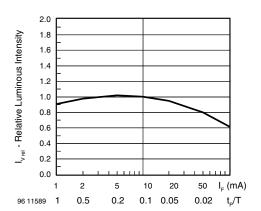


Figure 6. Rel. Lumin. Intensity vs. Forw. Current/Duty Cycle

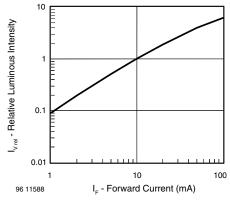


Figure 7. Relative Luminous Intensity vs. Forward Current

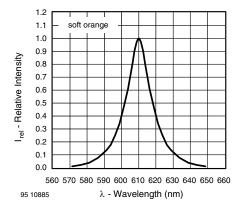
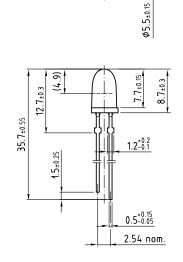
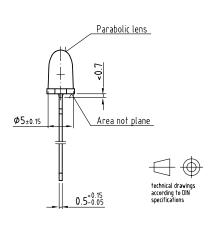


Figure 8. Relative Intensity vs. Wavelength

#### **PACKAGE DIMENSIONS** in millimeters



Drawing-No.: 6.544-5310.01-4 Issue: 2; 04.07.03 95 11476



### **TLHF5800**

## Vishay Semiconductors



#### Ozone Depleting Substances Policy Statement

It is the policy of Vishay Semiconductor GmbH to

- 1. Meet all present and future national and international statutory requirements.
- 2. Regularly and continuously improve the performance of our products, processes, distribution and operating systems with respect to their impact on the health and safety of our employees and the public, as well as their impact on the environment.

It is particular concern to control or eliminate releases of those substances into the atmosphere which are known as ozone depleting substances (ODSs).

The Montreal Protocol (1987) and its London Amendments (1990) intend to severely restrict the use of ODSs and forbid their use within the next ten years. Various national and international initiatives are pressing for an earlier ban on these substances.

Vishay Semiconductor GmbH has been able to use its policy of continuous improvements to eliminate the use of ODSs listed in the following documents.

- 1. Annex A, B and list of transitional substances of the Montreal Protocol and the London Amendments respectively
- 2. Class I and II ozone depleting substances in the Clean Air Act Amendments of 1990 by the Environmental Protection Agency (EPA) in the USA
- 3. Council Decision 88/540/EEC and 91/690/EEC Annex A, B and C (transitional substances) respectively.

Vishay Semiconductor GmbH can certify that our semiconductors are not manufactured with ozone depleting substances and do not contain such substances.

> We reserve the right to make changes to improve technical design and may do so without further notice.

Parameters can vary in different applications. All operating parameters must be validated for each customer application by the customer. Should the buyer use Vishay Semiconductors products for any unintended or unauthorized application, the buyer shall indemnify Vishay Semiconductors against all claims, costs, damages, and expenses, arising out of, directly or indirectly, any claim of personal damage, injury or death associated with such unintended or unauthorized use.

Vishay Semiconductor GmbH, P.O.B. 3535, D-74025 Heilbronn, Germany

Document Number 83026 Rev. 1.5, 21-Sep-07



Vishay

## **Disclaimer**

All product specifications and data are subject to change without notice.

Vishay Intertechnology, Inc., its affiliates, agents, and employees, and all persons acting on its or their behalf (collectively, "Vishay"), disclaim any and all liability for any errors, inaccuracies or incompleteness contained herein or in any other disclosure relating to any product.

Vishay disclaims any and all liability arising out of the use or application of any product described herein or of any information provided herein to the maximum extent permitted by law. The product specifications do not expand or otherwise modify Vishay's terms and conditions of purchase, including but not limited to the warranty expressed therein, which apply to these products.

No license, express or implied, by estoppel or otherwise, to any intellectual property rights is granted by this document or by any conduct of Vishay.

The products shown herein are not designed for use in medical, life-saving, or life-sustaining applications unless otherwise expressly indicated. Customers using or selling Vishay products not expressly indicated for use in such applications do so entirely at their own risk and agree to fully indemnify Vishay for any damages arising or resulting from such use or sale. Please contact authorized Vishay personnel to obtain written terms and conditions regarding products designed for such applications.

Product names and markings noted herein may be trademarks of their respective owners.

Document Number: 91000 www.vishay.com Revision: 18-Jul-08