CMXT2907A

SURFACE MOUNT DUAL PNP SILICON TRANSISTORS




www.centralsemi.com

DESCRIPTION:

The CENTRAL SEMICONDUCTOR CMXT2907A type is a dual PNP silicon transistor manufactured by the epitaxial planar process, epoxy molded in a surface mount package, and designed for small signal general purpose and switching applications.

MARKING CODE: X2F



MAXIMUM RATINGS: (T _A =25°C)	SYMBOL		UNITS
Collector-Base Voltage	V _{CBO}	60	V
Collector-Emitter Voltage	VCEO	60	V
Emitter-Base Voltage	VEBO	5.0	V
Continuous Collector Current	ĪC	600	mA
Power Dissipation	P_{D}	350	mW
Operating and Storage Junction Temperature	T _J , T _{stq}	-65 to +150	°C
Thermal Resistance	Θ_{JA}	357	°C/W

		DED TO A NOICEON.	/T =25°C	· athamiiaa matad\
ELEC I RICAL	. CHARACTERISTICS	PER IRANSISTUR	TIAEZO U UNIESS	omerwise noteon

	(A		outer wide floted,	
SYMBOL	TEST CONDITIONS	MIN	MAX	UNITS
I _{CBO}	V _{CB} =50V		10	nA
ICBO	V _{CB} =50V, T _A =125°C		10	μΑ
ICEV	V_{CE} =30V, V_{BE} =0.5V		50	nA
BV _{CBO}	I _C =10μA	60		V
BVCEO	I _C =10mA	60		V
BVEBO	I _F =10μA	5.0		V
VCE(SAT)	I _C =150mA, I _B =15mA		0.4	V
VCE(SAT)	I _C =500mA, I _B =50mA		1.6	V
VBE(SAT)	I _C =150mA, I _B =15mA		1.3	V
V _{BE} (SAT)	I _C =500mA, I _B =50mA		2.6	V
h _{FE}	V _{CF} =10V, I _C =0.1mA	75		
hFE	V _{CF} =10V, I _C =1.0mA	100		
hFE	V _{CF} =10V, I _C =10mA	100		
hFE	V _{CF} =10V, I _C =150mA	100	300	
hFE	V _{CF} =10V, I _C =500mA	50		
fT	V _{CF} =20V, I _C =50mA, f=100MHz	200		MHz
c _{ob}	V _{CB} =10V, I _E =0, f=1.0MHz		8.0	pF
C _{ib}	V _{BE} =2.0V, I _C =0, f=1.0MHz		30	pF
ton	V _{CC} =30V, V _{BF} =0.5V, I _C =150mA, I _{B1} =15mA		45	ns
^t d	V _{CC} =30V, V _{BF} =0.5V, I _C =150mA, I _{B1} =15mA		10	ns
tr	V _{CC} =30V, V _{BF} =0.5V, I _C =150mA, I _{B1} =15mA		40	ns
t _{off}	V _{CC} =6.0V, I _C =150mA, I _{B1} =I _{B2} =15mA		100	ns
t _s	V _{CC} =6.0V, I _C =150mA, I _{B1} =I _{B2} =15mA		80	ns
t _f	V _{CC} =6.0V, I _C =150mA, I _{B1} =I _{B2} =15mA		30	ns
•	5 5 5			

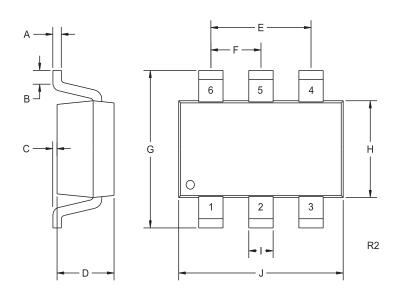
R4 (26-July 2021)

CMXT2907A

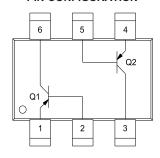
SURFACE MOUNT DUAL PNP SILICON TRANSISTORS



SOT-26 CASE - MECHANICAL OUTLINE



PIN CONFIGURATION



DIMENSIONS				
	INCHES		MILLIMETERS	
SYMBOL	MIN	MAX	MIN	MAX
Α	0.004	0.007	0.11	0.19
В	0.016	-	0.40	-
C	-	0.004	-	0.10
D	0.039	0.047	1.00	1.20
Е	0.074	0.075	1.88	1.92
F	0.037	0.038	0.93	0.97
G	0.102	0.118	2.60	3.00
Н	0.059	0.067	1.50	1.70
	0.016		0.41	
J	0.110	0.118	2.80	3.00

SOT-26 (REV: R2)

LEAD CODE:

- 1) Emitter Q1
- 2) Base Q1
- 3) Collector Q2 4) Emitter Q2
- 5) Base Q2
- 6) Collector Q1

MARKING CODE: X2F

R4 (26-July 2021)

OUTSTANDING SUPPORT AND SUPERIOR SERVICES



PRODUCT SUPPORT

Central's operations team provides the highest level of support to insure product is delivered on-time.

- Supply management (Customer portals)
- · Inventory bonding
- · Consolidated shipping options

- · Custom bar coding for shipments
- · Custom product packing

DESIGNER SUPPORT/SERVICES

Central's applications engineering team is ready to discuss your design challenges. Just ask.

- Free guick ship samples (2nd day air)
- Online technical data and parametric search
- SPICE models
- · Custom electrical curves
- · Environmental regulation compliance
- · Customer specific screening
- · Up-screening capabilities

- Special wafer diffusions
- PbSn plating options
- Package details
- Application notes
- · Application and design sample kits
- · Custom product and package development

REQUESTING PRODUCT PLATING

- 1. If requesting Tin/Lead plated devices, add the suffix "TIN/LEAD" to the part number when ordering (example: 2N2222A TIN/LEAD).
- 2. If requesting Lead (Pb) Free plated devices, add the suffix "PBFREE" to the part number when ordering (example: 2N2222A PBFREE).

CONTACT US

Corporate Headquarters & Customer Support Team

Central Semiconductor Corp. 145 Adams Avenue Hauppauge, NY 11788 USA

Main Tel: (631) 435-1110 Main Fax: (631) 435-1824

Support Team Fax: (631) 435-3388

www.centralsemi.com

Worldwide Field Representatives: www.centralsemi.com/wwreps

Worldwide Distributors:

www.centralsemi.com/wwdistributors

For the latest version of Central Semiconductor's **LIMITATIONS AND DAMAGES DISCLAIMER**, which is part of Central's Standard Terms and Conditions of sale, visit: www.centralsemi.com/terms

www.centralsemi.com (001)



Product End of Life Notification

PDN ID:	PDN01164
Notification Date:	2/05/21
Last Buy Date:	8/05/21
Last Shipment Date	2/05/22

Summary: The following devices manufactured in the SOT-26 case are discontinued and now classified as End of Life (EOL).

Although Central Semiconductor Corp. makes every effort to continue to produce devices that have been proclaimed EOL (End of Life) by other manufacturers, it is an accepted industry practice to discontinue certain devices when customer demand falls below a minimum level of sustainability. Accordingly, the following product(s) have been transitioned to End of Life status as part of Central's ongoing Product Management Process. Any replacement products are noted below. The effective date for placing last purchase orders will be six (6) months from the date of this notice and twelve (12) months from the notice date for final shipments, and minimum order quantities may apply. The last purchase and shipment dates may be extended if inventory is available.

* All Plating types (PBFREE,TIN/LEAD) for each item listed are included in this notice.

Central would be happy to assist you by providing additional information or technical data to help locate an alternate source if we have no replacement available. Please email your requests to engineering@centralsemi.com.

DISCLAIMER: This End of Life (EOL) notification is in accordance with JEDEC standard JESD48 - Product Discontinuance. Central Semiconductor Corp. will make every effort to offer life-time buy (LTB) opportunities and/or offer replacement devices to existing customers for discontinued devices, however, one or both may not be possible for all devices. Please contact your local Central Semiconductor sales representative for LTB opportunities/additional information.

CCC785 REV 002