EIA -Based VectorPaktmSubrack Systems



Kit

CCK10S/90

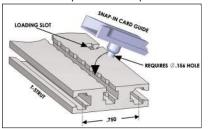
CCK12S/90



VectorPaktm Card Rack Systems

Card Racks with Snap-In Guides for 0.062" thick PCBs Guides positions can be adjusted in 0.250" horizontal increments. 0.80" thick brushed aluminum side plates with clear irridite finish. Rear "T"-Struts included for mounting of connectors (Vector P/N HD34).

CCA13S/90 - Assembled Subrack with 21 pairs on Snap-in Guides



Snap-in Guide and TS169-6/90 Strut

Assembled	
Part No.	Dimensions
	(H x W x D)
2U Rack	Card height min. 0.75" to 2.75" max. X 6.5" L
CCA10S/90	2U (3.50") X 19.0" X 12.0"
3U Rack	Card height min. 2.50" to 4.50" max. X 4.5 L
CCA12S/90	3U (5.25:) X 19.0" X 9.0"
3U Rack	Card height min. 2.50" to 4.50" max. X 6.5" L
CCA13S/90	3U (5.25") X 19.0" X 9.0"
CCA13S-H/90	3U (5.25") X 10.25"W X 9.0"
CCA13S/HT/90	3U (5.25") X 10.25"W X 9.0"
3U Rack	Card height min 2.50" to 4.50" max. X 9.6" L
CCA14S/90	3U (5.25") X 19.0" X 12.0"
CCA14S-H/90	3U (5.25") X 10.25"W X 12.0"
4U Rack	Card height 4.25" min. to 6.25" max. X 9.6"L
CCA15S/90	4U (7.00") X 19.0" X 12.0"
5U Rack	Card height min. 6.00" to 8.00" max. X 9.6" L
CCA17S/90	5U (8.75") X 19.0" X 12.0"
7U Rack	Card height min. 9.50" to 11.50" max. X 6.5" L
CCA100S/90	7U (12.25") X 19.0" X 9.0"

Rack Outer

21 pair snap-in guides installed CCK13S/90 CCK13S-H/90 11 pair snap-in guides w/ rack ears 11 pair snap-in guides, no rack ears CCK13S-HT/90 21 pair snap-in guides installed 11 pair snap-in guides w/ rack ears CCK14S-H/90 21 pair snap-in guides installed CCK15S/90 21 pair snap-in guides installed CCk17S/90 21 pair snap-in guides installed CCK100S/90

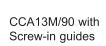
Description

21 pair snap-in guides installed

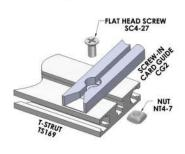
21 pair snap-in guides installed

VectorPaktm Card Rack Systems

Card Racks with Screw-in Guides for 0.062" thick PCBs Guides positions can be adjusted horizontally with NO RESTRICTIONS. "P" version is plastic guides; "M" version is metal (Die-cast Zinc or Aluminum). 0.80" thick brushed aluminum side plates with clear irridite finish. Rear"T"-Struts included for mounting of connectors (Vector P/N HD34).



PLASTIC/METAL SCREW-IN GUIDE



Assembled Part No.	Rack Outer Dimensions	Description
OU Deals	(H x W x D)	
2U Rack CCA10P/90	Card height min. 0.75" to 2.75" max. X 6.5" L 2U (3.50") X 19.0" X 12.0"	21 pair screw-in Plastic guides installed
CCA10P/90 CCA10M/90	20 (3.50) X 19.0 X 12.0 Same	21 pair screw-in Plastic guides installed 21 pair screw-in Die-Cast Zinc guides
3U Rack	Card height min. 2.50" to 4.50" max. X 4.5 L	21 pail sciew-iii Die-Cast Zilic guides
CCA12P/90	3U (5.25:) X 19.0" X 9.0"	21 pair screw-in Plastic guides installed
CCA12M/90	Same	21 pair screw-in Die-Cast Zinc guides
3U Rack	Card height min. 2.50" to 4.50" max. X 6.5" L	2. pair ocion in Dio cact Emic garace
CCA13P/90	3U (5.25") X 19.0" X 9.0"	21 pair screw-in Plastic guides installed
CCA13P-H/90	3U (5.25") X 10.25"W X 9.0" w/flanges	11 pair screw-in Plastic w / rack ears
CCA13P-HT/90	3U (5.25") X 8.25"W X 9.0" no flanges	11 pair screw-in Plastic no rack ears
CCA13M/90	3U (5.25") X 19.0" X 9.0"	21 pair screw-in Die-Cast Zinc guides
CCA13M-H/90	3U (5.25") X 10.25"W X 9.0" w/flanges	11 pair screw-in Die-Cast Zinc guides
CCA13M-HT/90	3U (5.25") X 8.25"W X 9.0" no flanges	11 pair screw-in Die-Cast Zinc guides
3U Rack	Card height min 2.50" to 4.50" max. X 9.6" L	
CCA14P/90	3U (5.25") X 19.0" X 12.0"	21 pair screw-in Plastic guides installed
CCA14M-H/90	3U (5.25") X 10.25"W X 12.0" w/flanges	21 pair screw-in Aluminum guides
3U Rack	Card height min 2.50" to 4.50" max. X 13.5" L	
CCA16P/90	3U (5.25") X 19.0" X 15.75"	21 pair screw-in Plastic guides installed
4U Rack	Card height 4.25" min. to 6.25" max. X 9.6"L	
CCA15P/90	4U (7.00") X 19.0" X 12.0"	21 pair screw-in Plastic guides installed
CCA15M/90	Same	21 pair screw-in Aluminum guides
4U Rack	Card height min. 4.25" to 6.25" max. X 13.5 L	Od a sin a serve in Disable and described
CCA20P/90 CCA20M/90	4U (7.00") X 19.0" X 15.75"	21 pair screw-in Plastic guides installed
5U Rack	Same	21 pair screw-in Aluminum guides
CCA17P/90	Card height min. 6.00" to 8.00" max. X 9.6" L 5U (8.75") X 19.0" X 12.0"	21 pair screw-in Plastic guides installed
CCA17F/90 CCA17M/90	Same	21 pair screw-in Plastic guides installed 21 pair screw-in Aluminum guides
6U Rack	Card height min. 7.75" to 9.750" max. X 13.5 L	
CCA18P/90	6U (10.50") X 19.0" X15.75"	21 pair screw-in Plastic guides installed
CCA18M/90	Same	21 pair screw-in Aluminum guides
7U Rack	Card height min. 9.50" to 11.50" max. X 13.5"L	
CCA19P/90	7U (12.25") X 19.0" X 15.75	21 pair screw-in Plastic guides installed
CCA19M/90	Same"	21 pair screw-in Aluminum guides

Kit

CCK10P/90

CCK12P/90

CCK12M/90

CCK13P/90 CCK13P-H/90 CCK13P-HT/90

CCK13M/90

CCK14P/90 CCK14M-H/90

CCK16P/90

CCK15P/90 CCK15M/90

CCK20P/90

CCK17P/90 CCK17M/90 CCK18P/90

CCK18M/90

CCK19P/90 CCK19M/90

CCK13M-H/90 CCK13M-HT/90



www.vectorelect.com