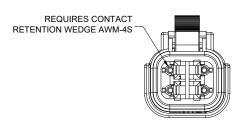
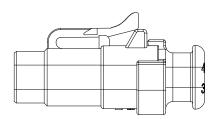
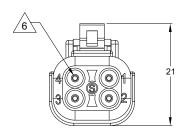


	REVISIONS							
REV	ECO DESCRIPTION DATE BY APP							
A1	-	PERLIMINARY DESIGN	25/OCT/14	ORION	TOMMY			
A2	-	ADD COLOUR	21/JUL/20	LOUIE	TOMMY			
A3	-	UPDATE COLOUR OPTION	6/NOV/20	LOUIE	TOMMY			

PLUG, 4 SOCKET, STRAIN RELIEF, ATM SERIES



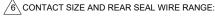




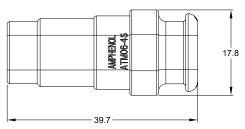
## NOTES: UNLESS OTHERWISE SPECIFIED

- 1. MATERIAL: HOUSING: THERMOPLASTIC SEAL: SILICONE RUBBER
- 2. MODIFICATIONS: STRAIN RELIEF END CAP
- 3. SPECIFICATIONS:
  - 3.1 CURRENT RATING: 7.5 AMPS

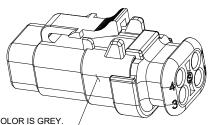
  - 3.2 OPERATING TEMPERATURE: -55°C TO +125°C
    3.3 DIELECTRIC WITHSTANDING VOLTAGE: LESS THAN 2 MILLIAMPS CURRENT LEAKAGE @ 1500 VOLTS AC.
  - 3.4 INSULATION RESISTANCE: 1000 MEGOHMS MIN @ 25°C.
  - 3.5 MOISTURE RESISTANCE: IP67 (MATED CONDITION )
  - 3.6 MATING CYCLE DURABILITY: 100 CYCLES
  - 3.7 RoHS COMPLIANT
- 4. MATING PART: ATM04-4P\* RECEPTACLE. (\* = MODIFICATIONS AND/OR COLORS)
- 5. ALL DIMENSIONS ARE FOR REFERENCE USE ONLY.



CONTACT	MIN. INSUL	MAX. INSUL	TYPICAL
SIZE	O.D.	O.D.	WIRE RANGE
20	1.35 mm (.053 in)	3.05 mm (.120 in)	16 - 22 AWG



PART NUMBER CHART			
COLOR	PART NUMBER		
GREY	ATM06-4S-SR01GY		
BLACK	ATM06-4S-SR01BK		
BLUE	ATM06-4S-SR01BL		
BROWN	ATM06-4S-SR01BN		
GREEN	ATM06-4S-SR01GN		
RED	ATM06-4S-SR01RD		
WHITE	ATM06-4S-SR01WT		
YELLOW	ATM06-4S-SR01YL		
ORANGE	ATM06-4S-SR01OR		



STANDARD MOLDED COLOR IS GREY. ADDITIONAL COLORS SHOWN IN PART NUMBER CHART ARE AVAILABLE VIA SPECIAL ORDER.

	SEE PART NUMBER CHART		HART					
	PART NUMBER				DESCRIPTION			ITEM
QUANTITY	MA			ERI	ALS LI	ST		
	UNLESS OTHERWISE SPECIFIED  1) All dimensions are in metric(mm). 2) Tolerances are as follows: 1 PL DEC ±0.30     Fractions ±1/64		SIGNATURES		Amphonol			
			LOUIE	06/NOV/20	<ul><li>Amphenol</li></ul>			
2 PL DEC ±0.15 3 PL DEC ±0.08	Angles ±1°	CHECKED: ENGINEER:	ORION	09/NOV/20	Sine Systems - www.amphenol-sine.com			
3) Note reference	Note reference =      X  MATERIAL SPECIFICATIONS:				44724 Morley Drive Clinton Township, MI 48036			
MATERIAL SPECIFICA			TOMMY	10/NOV/20	Clinton Township, Mi 46036			
		CUSTOMER:			PLUG	G, 4 SOCKET, STRA		F,
		THIS DRAWING IS SUPPLIED FOR INFORMATION ONLY, DESIGN FEATURES.				ATM SERIES	;	
PROCESS SPECIFICA	PROCESS SPECIFICATIONS:		SPECIFICATIONS AND PERFORMANCE DATA SHOWN HEREON ARE THE PROPERTY OF THE AMPHENOL CORPORATION. NO RIGHTS OF REPRODUCTION ARE IMPLIED. ALL DIMENSIONS ARE SUBJECT TO NORMAL		B C-	ATM06-4S-S	R01XX	A3
NEXT ASS'Y:			ING VARIATIONS	S.	SCALE: NONE		SHEET 1	of <b>1</b>

## **ATM Series** $^{\text{TM}}$ - Contact Size 20 Options

Machined Contacts, Sockets & Pins						
Part Number	Description	Size	AWG	Туре		
AT60-010-2031	Male Contact - Pin, Gold-plated	20	16-18	Machined		
AT62-005-20141	Female Contact - Socket, Gold-plated	20	16-18	Machined		
AT60-010-20141	Male Contact - Pin, Nickel-plated	20	16-18	Machined		
AT62-005-2031	Female Contact - Socket, Nickel-plated	20	16-18	Machined		
AT60-202-2031	Male Contact - Pin, Gold-plated	20	20-22	Machined		
AT62-201-2031	Female Contact - Socket, Gold-plated	20	20-22	Machined		
AT60-202-20141	Male Contact - Pin, Nickel-plated	20	20-22	Machined		
AT62-201-20141	Female Contact - Socket, Nickel-plated	20	20-22	Machined		

	Tooling - Machined Contacts				
Part	Part Number	Description			
	CA-5D12	Universal Hand Crimp Tool, Size 12/16/20 (Machined contacts only)			
53	CA-5E12	Pneumatic Crimp Tool, Size 12/16/20 (Machined contacts only)			

Contact Removal Tools					
Part	Part Number	Description			
3	ATRT-100	Used for removal of contacts for A Series™ products			
	AT11-240-2005	Contact Removal Tool, Plastic, Size 20			

	Sealing Plugs				
Part	Part Number	Description			
4	AT13-204-2005	Sealing Plug, Size 20, White			
1	AT13-204-2005-SR	Sealing Plug, Size 20, SR01 Series, Black			
/	ATM13-217-2005	Locking Sealing Plug, Size 20, Grey			
/	ATM13-217-2005-SR	Locking Sealing Plug, Size 20, SR01 Series, Blue			

Stamped & Formed Contacts, Sockets & Pins						
Part Number	Description	Size	AWG	Туре		
AT60-20-0144	Male Contact - Pin, Gold-plated	20	16-22	Stamped & Formed		
AT62-20-0144	Female Contact - Socket, Gold-plated	20	16-22	Stamped & Formed		
AT60-20-0244	Male Contact - Socket, Gold-plated	20	16-22	Stamped & Formed		
AT62-20-0244	Female Contact - Socket, Gold-plated	20	16-22	Stamped & Formed		
AT60-20-0122	Male Contact - Pin, Nickel-plated	20	16-22	Stamped & Formed		
AT62-20-0122	Female Contact - Socket, Nickel-plated	20	16-22	Stamped & Formed		
AT60-20-0222	Male Contact - Socket, Nickel-plated	20	16-22	Stamped & Formed		
AT62-20-0222	Female Contact - Socket, Nickel-plated	20	16-22	Stamped & Formed		
AT60-20-0277	Male Contact - Socket, Tin-plated	20	16-22	Stamped & Formed		
AT62-20-0277	Female Contact - Socket, Tin-plated	20	16-22	Stamped & Formed		
AT60-20-0422	Male Contact - Socket, Nickel-plated	20	20-22	Stamped & Formed		
AT62-20-0444	Female Contact - Socket, Gold-plated	20	20-22	Stamped & Formed		

	Tooling - Stamped & Formed Contacts			
Part	Part Number	Description		
	MFX-3974	Crimp Die - Size 20 (S&F contacts only)		
	MFX-3976	Crimp Die - Size 20 (S&F contacts only) 20-22AWG -04XX Series		
1	MFX-3978	Crimp Die - Size 20 (S&F contacts only) 20-22AWG -02XX Series		
*	АП-20-00	Hand Crimp Tool - Size 20, 20AWG (S&F contacts only)		