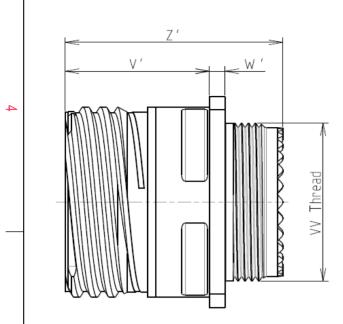
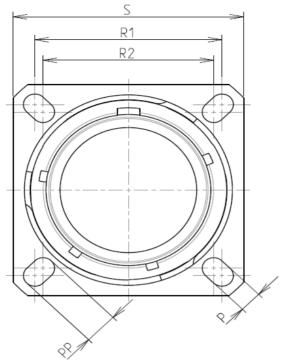

т	۵	п –	m	0







Keying Shown as example

L

S E L

CHARACTERISTICS

ω

 \sim

-Mass

BASIC SERIES:

SHELL SIZE: 11

Н

SHELL TYPE : Square Flange Receptacle

CONTACT TYPE : Standard Crimp Contact

PLATING : J = Olive drab Cadmium

-Standard : Based on MIL-DTL-38999 Series III

-Shell Material	: Composite				
-Shell Plating	: Olive drab Cadmium				
-Insulator	: Thermoplastic				
-Contacts	: Copper Alloy				
-Seals & Grommet	: Silicon Elastomer				
-Contact Plating	: Gold over copper Alloy 0.8µm minimum				
-Durability	: 500 Mating cycles				
-Delivered without Souriau contacts					
-Temperature Range	_: -65°C to +175°C				
-Salt Spray	: 2000 hours				

: 11.7 g ± 10%

8D 0

G

11

-

J

04

F

Connector dimension			
Dim	Nominal		
Р	3.25±0.2		
PP	4.93±0.2		
R1	20.62		
R2	18.26		
S	26.2±0.3		
۷'	19.5+1.4/-0		
W'	2.1/3.65		
Ζ'	32 Max		
VV THREAD	M15x1-6g		

п				0		ω			
									4
				LA	YOUT SHOWN AS EXA	MPLE			3
Connector dimension Dim Nomi P 3.25± PP 4.93± R1 20.6 R2 18.2 S 26.2± V' 19.5±1	nal 0.2 0.2 22 26 0.3			due to a use the Specifications	not be liable for any r of the Products whic s issued by either of t ional recommendatio	h does not com he Parties or by	oly with a third party		
W' 2.1/3	.65	Country Jurisdiction & Control List]		
Z' 32 M HREAD M15x2					FR		Not Listed		2
		PN: 8D011J04SEL							
		A 06	-10-2016	First Release					
		ISS	DATE	Latest modification	on - by			MOD N°	
		Designed B	y:	Date:			CUSTOMER DRAWING		
		TI	TITLE Composite Receptacle 8D series			8D series			
Deliv	ered W/O Contacts	SCALE NA	-		General linear Tolerances: ±		NPRDS / PROJECT 859		1
ORIENTATION : E CONTACT TYPE : SOCKET(500 Matings)		SOU	OURIAU This document is the proposition WWW.SOURIAU.COM SOURIAU it must not be reproduct communicated without per com		ced or				
CONTACT TYPE : SOCKET(SOU Matings)		FORMAT			SOURIAU I			SHEET	
		A3			8D011J04			1/2	
E		D		С		В	A	1	
	¥								

-	Ŧ	ര	н г	m		0	
		Contact Layout					Panel Cutou
4	-×	$ \begin{array}{c} $			ħ	SQUARE FLANGE RECEPTACLE (TYPE 0) REAR MOUNTING	
	Shell Arrangement Numb size no. com 11 -4 4	X-axis (mm) Y-axis (mm) + 0.65 (1.65) + 0.65 (1.65) + 0.65 (1.65) - 0.65 (1.65) - 0.65 (1.65) - 0.65 (1.65) - 0.65 (1.65) + 0.65 (1.65) - 0.65 (1.65) + 0.65 (1.65) - 0.65 (1.65) + 0.65 (1.65) - 0.65 (1.65) + 0.65 (1.65) - 0.65 (1.65) + 0.65 (1.65)			¥	Ø ØA	ØI_
ω			- -			Dim ØA ØAA R1 ØT	A
	+					SOURIAU shall not be I due to a use of the I the Specifications issued (professional ree	Products whi by either of
N							Country FR
					A 06-10-20 ISS DATE Designed By:	116 First Release	3D011J
					TITLE	Cc	omposite
-					NA SOURIA		blerances: ±
					FORMAT A3	SO	URIAU D011J0
L	Н	G	F	E	D	C	

