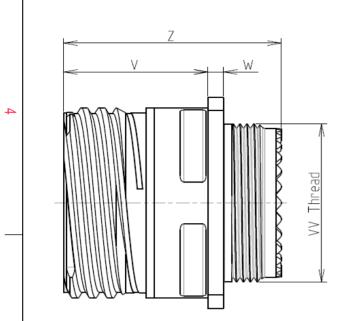

工	Ω	нт – – – – – – – – – – – – – – – – – – –	m	0







LAYOUT SHOWN AS

Keying Shown as example

## CHARACTERISTICS

-Mass

BASIC SERIES:

SHELL SIZE : 11

SHELL TYPE : Square Flange Receptacle

PLATING : K = Passivated

Н

CONTACT TYPE : Standard Crimp Contact

ယ

-Standard : Based on MIL-DTL-38999 Series III

	-Shell Material	: Stainless Steel			
	-Shell Plating	: Passivated			
	-Insulator	: Thermoplastic			
	-Contacts	: Copper Alloy			
	-Seals & Grommet	: Silicon Elastomer			
2	-Contact Plating	: Gold over copper Alloy 0.8µm minimum			
	-Durability	: 500 Mating cycles			
	-Delivered without Souriau contacts				
	-Temperature Range	: -65°C to +200°C			
	-Salt Spray	: 500 hours			

: 28.87 g ± 10%

8D 0

G

11

К

01

Ρ

F

Ν

L

Connector	r dimension	
Dim	Nominal	
Р	3.25±0.2	
PP	4.93±0.2	
R1	20.62	
R2	18.26	
S	26.2±0.3	
V	20.83+0/-1.25	
W	2.1/2.5	
Z	31.5 Max	
VV THREAD	M15x1-6g	

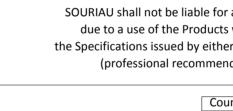
Delivered W/O Contacts


CONTACT LAYOUT : 11-01

CONTACT TYPE : PIN(500 Matings)

Е

**ORIENTATION : N** 





	ω		A		
					4
AS EXAMP	PLE				3
which der of the	oes not co Parties or t cechnical n Jurisc	oy a third par	ty		2
		CUSTOME	R DRAWING	MOD N°	
Steel Receptacle 8D series					
ar			<sup>/</sup> PROJECT 5 <b>9</b>		
I.COM This document is the property of SOURIAU it must not be reproduced or communicated without permission					1
	RG N° NL-C	L		SHEET	-
NUTL	B		A	_,_	J
	_	•			

r	т	۵	г п	m	D	0
		Contact Layout				Panel Cutout
4	(	01				SQUARE FLANGE RECEPTACLE (TYPE 0) REAR MOUNTING
	Ctc A	1#12 11-01 X Y 0 0			¥	Dim
ω			J			ØA ØAA R1 ØT
						SOURIAU shall not be liable for any due to a use of the Products whi the Specifications issued by either of (professional recommendation)
NO					A 06-10-202	Country FR PN: 8D011K(
					ISS DATE Designed By: TITLE	Latest modification - by Date: Stainless Ste
_ <b>_</b>					SCALE NA	General linear Tolerances: ±
					FORMAT A3	J WWW.SOURIAU.Co SOURIAU 8D011K02
l	Н	G	F	E	D	C

